



34 ANNUAL REPORT 2021-22



BOARD OF DIRECTORS

Mr. Manoj Mittal, Non-Executive Chairman
Mr. Anish Babu Venugopal, Managing Director
Mr. Ravindra Nath, Non-Executive Director
Mr. Aigu Kumar Kapur Non-Executive Director
Mr. Aigu Kumar Kapur Non-Executive Director
Mr. Aigu Kumar Kapur Non-Executive Director

Mr. Ajay Kumar Kapur, Non-Executive Director Ms. Tripti Somani, Additional Director

CHIEF FINANCIAL OFFICER COMPANY SECRETARY

Ms. Indu Gupta Mr. Rachit Tandon

AUDITORS

STATUTORY AUDITORS SECRETARIAL AUDITORS

M D Gujrati & Co.

Chartered Accountants

J-8, Green Park Ext

New Delhi- 110016

Saurabh Agrawal & Co.

Company Secretaries

403, Nirmal Tower,

26 Barakhamba Road,

Connaught Place,

New Delhi-110 001

BANKERS REGISTRAR

Axis Bank Ltd MCS Share Transfer Agent Limited

HDFC Bank Ltd F-65, 1st floor Okhla Industrial Area, Phase I,

State Bank of India New Delhi -110 020

IDBI Bank

DEBENTURE TRUSTEE

Vistra ITCL (India) Limited
IL&FS Financial Centre, Plot C-22, G Block,
Bandra-Kurla Complex,
Bandra East, Mumbai-400 051

REGISTERED OFFICE

IFCI Tower, 61, Nehru Place, New Delhi - 110 019. Tel (011) 41732525, 41732511 Fax (011) 26453348

Website: www.ifciventure.com E-Mail: cs@ifciventure.com



CONTENTS

PAGE NO

Notice 1
Directors' Report
Policy on Dealing with Related Party Transactions21
Form No. AOC-2
Corporate Social Responsibility
Secretarial Audit Report (MR-3)
Comments of Comptroller and Auditor General of India
Report on Corporate Governance
Independent Auditors' Report
Balance Sheet
Profit & Loss Account
Cash Flow Statement
Significant Accounting Policies & Notes to the Financial statements



NOTICE

NOTICE is hereby given that the THIRTY FOURTH ANNUAL GENERAL MEETING OF THE MEMBERS OF IFCI VENTURE CAPITAL FUNDS LIMITED (IFCI VENTURE) will be held at shorter notice on Friday, September 30th, 2022 at 3:00 P.M., through Video Conferencing (VC)/ Other Audio Video Means (OAVM), at the Registered Office of the Company situated at IFCI Tower, 61, Nehru Place, New Delhi - 110 019, to transact the following business(es):

ORDINARY BUSINESS

- 1. To receive, consider and adopt the Audited Balance Sheet as on March 31, 2022 and the Profit & Loss Account for the year ended March 31, 2022, and the Reports of the Board of Directors and Auditors thereon, and in this regard, shall pass the following resolution as Ordinary Resolution:
 - "RESOLVED THAT the Audited Balance Sheet of the Company as at March 31, 2022 and the Profit & Loss Account for the Financial Year ended March 31, 2022, together with the Directors' Report and the Auditors' Report thereon, be and are hereby, received, considered and adopted."
- 2. To appoint Director(s) in place of Mr. Arvind Kumar Jain, Non-Executive Director and who retires by rotation and being eligible offer himself for re-appointment.
 - To consider and, if thought fit, to pass the following resolution as an Ordinary Resolution:
 - "RESOLVED THAT pursuant to the provisions of Sections 152 and any other applicable provisions of the Companies Act, 2013 and the rules made thereunder (including any statutory modification(s) or re-enactment thereof for the time being in force), Mr. Arvind Kumar Jain (holding DIN 07911109), who retires by rotation and being eligible for re-appointment be and is hereby re-appointed as Non-Executive Director of the Company whose office shall be liable to retirement by rotation."
- 3. To fix the remuneration of Statutory Auditors and shall pass the following resolution as an Ordinary Resolution:
 - "RESOLVED THAT pursuant to the provisions of Section 139, 142 and any other applicable provisions of Companies Act, 2013 and the rules made thereunder (including any statutory modification(s) or re-enactment thereof for the time being in force), the Board of Directors of the Company, be and is hereby, authorized to fix the remuneration including out of pocket expenses, if any, to be payable to Statutory Auditors of the company as appointed by the Comptroller and Auditor General of India for the Financial Year 2022-23."

SPECIAL BUSINESS

- 4. To consider, and if thought fit, to pass, with or without modification(s), the following resolution as an Ordinary Resolution:
 - "RESOLVED THAT pursuant to the provisions of Section 149, 152 read with Section 161 and any other provisions of the Companies Act, 2013 read with rules made thereunder (including any statutory amendment(s), modification(s), variation or re-enactment thereof, for the time being in force), Ms. Tripti Somani (DIN: 06764190), who was appointed as an Additional Director under the category of Non-Independent Director on the Board of the Company w.e.f. September 11, 2022 to hold office up to the date of this Annual General Meeting of the Company and in respect of whom a notice in writing pursuant to Section 160 of the Companies Act, 2013, has been received in the prescribed manner, be and is hereby appointed as Non-Executive Director under the category of Non-Independent Director liable to retire by rotation on Board of the Company."



"RESOLVED FURTHER THAT Managing Director and Company Secretary, be and are hereby, authorized to do all such acts, deeds and things necessary in this behalf and to file necessary particulars with the Registrar of Companies, NCT of Delhi & Haryana."

By order of the Board of Directors For IFCI Venture Capital Funds Ltd

Sd/-

Place: New Delhi Date: August 04, 2022 (Rachit Tandon)
Company Secretary

Notes:

- 1. The Ministry of Corporate Affairs ('MCA') has, vide Circular No. 14/2020 dated April 8, 2020, Circular No.17/2020 dated April 13, 2020, Circular no 20/2020 dated May 05, 2020, General Circular No. 2/2022 dated May 5, 2022 and SEBI Circular number SEBI/HO/CFD/CMD1/CIR/P/2020/79 dated May 12, 2020 permitted holding of the annual general meeting ('AGM') through VC/OAVM facility, without the physical presence of the members at a common venue. In compliance with the provisions of the Companies Act, 2013 (the 'Act') and MCA Circulars, the AGM of the Company is being conducted through VC/OAVM hereinafter called as 'e-AGM'.
- 2. The deemed venue for thirty-fourth e-AGM shall be the Registered Office of the Company at IFCI Tower, Nehru Place, New Delhi 110019.
- 3. Attendance of the Members participating in the 34th AGM through VC/OAVM Facility shall be counted for the purpose of reckoning the quorum under Section 103 of the Act.
- 4. Pursuant to the provisions of the Act, a member entitled to attend and vote at the AGM is entitled to appoint a proxy to attend and vote on his/her behalf and the proxy need not be a member of the Company. Since this AGM is being held pursuant to the MCA Circulars through VC/OAVM facility, physical attendance of members has been dispensed with. Accordingly, the facility for appointment of proxies by the members will not be available for the e-AGM and hence the Proxy Form and attendance Slip are not annexed to this Notice.
- 5. Institutional/Corporate shareholders (i.e. other than individuals/HUF etc.) are required to send a scanned copy (pdf/jpg format) of its board or governing body's resolution/authorisation, etc., authorising their representative to attend the-AGM on its behalf and to vote. The said resolution/authorisation shall be sent to the Company by e-mail through its registered email address to cs@ifciventure.com
- 6. The facility of joining the e-AGM through VC/OAVM will be opened 15 minutes before and will be open upto 15 minutes after the scheduled start time of the e-AGM, i.e., from 02:45 p.m. to 03:15 p.m.
- 7. Members shall receive necessary information/procedure separately at their registered e-mail addresses to enable them to access the audio-video facility for participation in the meeting.
- 8. In terms of sections 101 and 136 of the Act, read with the rules made thereunder, the companies may send the notice of AGM and the annual report, including financial statements, boards' report, etc. by electronic mode. Pursuant to the said provisions of the Act read with MCA Circulars, notice of thirty-fourth e-AGM along with the Annual Report for FY 2021-22 is being sent only through electronic mode to those members whose email addresses are registered with the Company. Members may note that the Notice and Annual Report for FY 2021-22 will also be available on the Company's website at www.ifciventure.com
- 9. Members are informed that in case if a demand for poll is made by any member in respect to any item, the members shall cast their vote on the resolutions only by sending emails through email addresses which are registered with the company. The voting shall be sent to the Company by e-mail through its registered email address to cs@ifciventure.com



- 10. Members who have not registered their e-mail addresses so far are requested to register their e-mail address for receiving all communication including Annual Report, Notices, Circulars, etc. from the Company electronically.
- 11. Members are requested to kindly communicate immediately any change in their address, if any, to the Managing Director/Company Secretary at the Registered Office of the Company.
- 12. Members are requested to support our commitment to environment protection by choosing to receive the Company's communication through email going forward.
- 13. The Register of Directors and Key Managerial Personnel and their Shareholding maintained under Section 170 of the Companies Act, 2013; the Register of Contracts or Arrangements in which Directors are interested maintained under Section 189 of the Companies Act, 2013 shall be made available for inspection through electronic mode and shall remain open and be accessible to any member during the continuance of the meeting.
- 14. Since the meeting will be conducted through VC/OAVM facility, the route map is not annexed to this Notice.

 Details of Directors seeking Appointment / Re-appointment at the ensuing Annual General Meeting, pursuant to Secretarial Standard 2 issued by the Institute of Company Secretaries of India are as under:

PROFILE OF DIRECTORS SEEKING APPOINTMENT / RE-APPOINTMENT AT THIS ANNUAL GENERAL MEETING

Name of the Director	Mr. Arvind Kumar Jain	Ms. Tripti Somani	
Directors Identification Number (DIN)	07911109	06764190	
Date of Birth	13.01.1957	15.07.1985	
Date of First Appointment on the Board	September 10, 2021	September 11, 2022	
Profile / Expertise in Specific functional Areas.	Shri Arvind Kumar Jain, Ex-ED Punjab & Sind Bank is having rich Banking experience of around 40 years with expertise in Treasury Corporate Credit, International Banking, Equity & Debt Capital raising, Compliances and Risk Management. In Banking, his career remained quite bright & headed the Branches/ controlling offices besides worked in H.O of the Bank. In Oriental Bank of Commerce as a Chief General Manager, he headed the Large Corporate Credit Department and as a General Manager he headed Integrated Treasury and International Division, Mid Corporate Credit, Merchant Banking Division, Investor Relation etc.	15.07.1985	



		award in March 2022 for her contribution in Women empowerment project i.e. Womennovator.
Qualifications	B.Sc. (Hons), M.ScStatistics (Gold Medallist), LLB (Professional course) & CAIIB (Certified Associate of the Indian Institute of Bankers)	Maters of Business law -National Law School Bangalore Chartered Accountant, ICAI
List of Directorship in other Companies	 IDBI Asset Management Limited Micro Units Development & Refinance Agency Limited PNB Investment Services Limited Nabsamruddhi Finance Limited PNB Metlife India Insurance Company Limited SIDBI Venture Capital Limited ICMAI Registered Valuers Organisation 	 Creamy Foods Limited SMC Foods Limited Ravine Creations Private Limited Association Of Women in Business Council for Redressal And Development of industries In India Womennovator Virtual Incubator LLP Elecbits Labs LLP Craftpreneur Artisanat LLP
Membership of Committee of the Board in other Companies.	- MUDRA Ltd. 1. ACB (Chairman) 2. NRC (Member) 3. IT Strategy (Chairman) 4. RMC (Member) 5. Executive Committee (Member) - IDBI Asset Management Ltd 1. ACB (Chairman) 2. RMC (Chairman) 3. NRC (Chairman) 4. Independent Director (Member) 5. CSR (Member) - Nabsamruddhi Finance Limited 1. ACB (Member) 2. NRC (Chairman) 3. CSR (Member) 4. Independent Director (Member) - ICMAI Registered Valuers Org. 1. Grievance (Member) - SIDBI Venture Capital Funds Ltd 1. NRC (Member) 2. CSR (Member) - PNB Metlife India Insurance Co. Ltd 1. Investment (Member) - PNB Invt. Services Ltd 1. ACB (Chairman) 2. RMC (Member) 3. NRC (Member)	Nil
No. of Equity Shares held	Nil	Nil
No. of Board Meetings attended/entitled to attend during the year	4	Nil
Whether related to any Board Members, Manager or KMP of the Company	No	No



EXPLANATORY STATEMENT

(PURSUANT TO SECTION 102 OF THE COMPANIES ACT 2013)

Item No. 4

Ms. Tripti Somani (DIN: 06764190) aged 37 years is a Non-Executive Non-Independent Director of the Company. Ms. Tripti Somani was appointed as an Additional Director by the Board of Directors of the Company w.e.f. September 11, 2022.

Under Section 161 of the Companies Act, 2013 read with Article 110(10)(a) of the Articles of Association of the Company, Ms. Tripti holds office only up to the date of this Annual General Meeting of the Company. A notice has been received proposing candidature of Ms. Tripti Somani for the office of Director of the Company and her appointment has been recommended by Nomination & Remuneration Committee.

Smt Tripti Somani graduated from SRCC and did a Master of business law from National Law School Bangalore. She is a qualified Chartered Accountant with 15 years of experience beside being a social entrepreneur at heart. She started Womennovator in 2015, a social impact incubator & platform to foster women entrepreneurship. She is having progressive experience in profit and non-profit organizations both large and SMEs including business and financial advisory for various organizations such as PwC, Grant Thornton (GT) & World Bank.

Presently, she is a CEO and Managing Director of KGS Advisors, a Financial advisory firm. She is also the founder and Co-founder of Womennovator, Gvriksh, Queens XI Cricket League and Ex- Chairperson and Ex- Co-Chairperson of Women Entrepreneurship Committee and MSME Committee – PHDCCI from PHD Chamber of Commerce and industry, ASSOCHAM, MEPSC Skill Council. She had also served on the governing council of NIESBUD, Ministry of Skill development and entrepreneurship, and also acted as board member to companies like SMC food (Madhusudan) and many more.

Smt Tripti Somani has been conferred with several awards including award for India's most inspiring women leaders award in March 2022 for her contribution in Women empowerment project i.e. Womennovator.

The Board considered that given her vast and diverse experience, the Company would benefit under her guidance. Accordingly, the Board recommends the resolution in relation to appointment of Ms. Tripti Somani as a Non-Executive Director under the category of Non-Independent Director liable to retire by rotation on Board of the Company, for the approval of the shareholders of the Company.

She will be eligible to pay the sitting fees for attending Board and Committee Meetings, in compliance with the provisions of the Companies Act, 2013 and directions of the Board prevailing from time to time. She is not holding any shares in the Company. She is not having any relationship with other directors, manager and Key Managerial Personnel of the Company. Details of his other Directorships and Membership/ Chairmanship of Committees of other Boards are forming part of this Notice.

Except Ms. Tripti Somani, being an appointee, none of the Directors and Key Managerial Personnel of the Company and their relative(s) is/ are concerned or interested, financially or otherwise, in the resolution set out in Item No. 4.

Note: Articles of Association of the Company and all other documents related to appointment of Ms. Tripti Somani shall be made available for inspection through electronic mode and shall remain open and be accessible to any member during the continuance of the meeting.

By order of the Board of Directors For **IFCI Venture Capital Funds Ltd.**

Sd/-

(Rachit Tandon)
Company Secretary

Place: New Delhi Date: August 04, 2022



DIRECTORS' REPORT

TO THE MEMBERS OF IFCI VENTURE CAPITAL FUNDS LIMITED

The Board of Directors of your Company are pleased to present the Thirty Fourth Annual Report of IFCI Venture Capital Funds Limited (the Company) together with the Report on Corporate Governance and Audited Financial Statements for the Financial Year ended March 31, 2022.

1. FINANCIAL RESULTS AND STATE OF COMPANY'S AFFAIRS

The financial results of your Company for the Financial Year 2021-22 and 2020-21 under review are summarised in the following table:

(₹ in lakh)

Financial Year	2021-22	2020-21
Total Income	2,060.66	3,605.73
Expenditure		
- Finance Cost	648.31	940.39
- Fees and commission Expense	-	-
- Employee Benefit Expenses	455.96	399.34
- Impairment on financial instruments	1,073.59	753.55
- Depreciation	8.25	7.01
- Other Expenses	340.05	1,228.37
Total Expenditure	2,526.16	3,328.66
Profit/(loss) Before Tax	(465.5)	277.07
Less: Tax Expenses	168.26	29.59
Profit/(loss)for the period	(297.25)	247.48
Add: Other Comprehensive Income	14.57	10.68
Total Comprehensive Income for the period	(282.68)	258.16

2. CHANGE IN NATURE OF BUSINESS & MATERIAL CHANGES AND COMMITMENTS AFFECTING FINANCIAL POSITION OF THE COMPANY BETWEEN THE END OF THE FINANCIAL YEAR AND THE DATE OF THE REPORT

There has been no change in the nature of business of your Company during the reporting period. Further, there have been no material changes and commitments which affect the financial position between the end of the Financial Year and date of Directors' Report.

3. DIVIDEND

No interim or final dividend has been declared for the Financial Year 2021-22.

4. TRANSFER TO RESERVES

The Company has not transferred any amount to the reserves u/s 45IC of the RBI Act, 1934 during the Financial Year ended March 31, 2022 as your company has incurred losses during the year.

5. CAPITAL STRUCTURE/CHANGE IN SHARE CAPITAL

The capital structure of your Company is given as under:



Authorized Share Capital	Issued, Subscribed and Paid-up Share Capital		
15,00,00,000 Equity Shares of Rs.10/- each aggregating to Rs.150,00,00,000/-	6,03,71,008 Equity Shares of Rs.10/- each aggregating to Rs.60,37,10,080/-		

* During the Financial Year 2021-22, there was no change in authorised, issued, subscribed and paid-up share capital of the company.

6. DETAILS OF DIRECTORS AND KEY MANAGERIAL PERSONNEL (KMP) APPOINTED OR RESIGNED DURING THE FINANCIAL YEAR.

During the Financial Year, the following changes have occurred in the composition of the Board of Directors of your Company:

In accordance with the provisions of Companies Act, 2013 and the Articles of Association of the Company, upon nomination by IFCI Ltd. the holding company, Shri. V. Anish Babu was appointed as a Nominee Director designated him as Managing Director, in addition to his existing responsibilities/duties in IFCI Ltd w.e.f April 04, 2022 in place of Shri Shivendra Tomar. Further, Shri V. Anish Babu, having additional charge as Managing Director w.e.f. April 04, 2022, was deputed to IFCI Venture Capital Funds Ltd as Managing Director w.e.f. April 25, 2022 for a period of two years.

Shri. Arvind Kumar Jain and Shri. Ajay Kumar Kapur were appointed as Additional Director(s) w.e.f. September 10, 2021 and subsequently regularized by shareholders at Annual General Meeting held on September 30, 2021 as Non-Executive Director under the category of Non-Independent Director whose office is liable to retire by rotation.

Smt. Tripti Somani was appointed as Additional Director(s) w.e.f. September 11, 2022 and is proposed to be regularized as Non-Executive Director under the category of Non-Independent Director who hold office upto the date of forthcoming Annual General Meeting.

Shri. Anil Kumar Bansal and Smt. Anjali Kaushik had tendered their resignation from the Directorship on the Board of IFCI Venture Capital Funds Limited with effect from August 30, 2022 and September 03, 2022 respectively. The Board placed on record its appreciation for the guidance, support and valuable contribution provided by them during the tenure of their Directorship on the Board of the Company.

During the year, no other changes took place in the composition of the Board of Directors of the Company. The composition of the Board of Directors of the Company is not in compliance with the applicable norms of the Companies Act, 2013, since in terms of the Act and amendment made thereof, the Company shall have at least two Independent Directors and as per notification dated June 05, 2015 for the induction of Independent Director on the Board of a Government Company, opinion from concerned Ministry or parent Department of the Central Government, which is administratively in charge of the Company or as the case may be, the State Government, is required that the person intending to act as Independent Director shall be a person of integrity and possess relevant expertise and experience. Therefore, the power to appoint Independent Directors vests with the Ministry administratively in-charge of the Company i.e. Department of Financial Services, MOF. Once the appointment of Independent Director is made by the Department of Financial Services, the abovementioned provisions will be complied with.

7. DIRECTOR LIABLE TO RETIRE BY ROTATION

Mr. Arvind Kumar Jain, Non-Executive Directors (holding DIN 07911109) will retire by rotation at the forthcoming Annual General Meeting and being eligible, have offered himself for re-appointment.

8. SECRETARIAL STANDARDS

Pursuant to the provisions of Section 118 of the Companies Act, 2013, the Company has complied with the applicable provisions of the Secretarial Standards issued by the Institute of Company Secretaries of India.



9. NUMBER OF MEETINGS OF THE BOARD OF DIRECTORS

During the Financial Year 2021-22, in compliance with the provisions of the Companies Act, 2013 and rules made thereunder, 6 (six) meetings of the Board of Directors were conducted, and the details of such meetings forms part of the Report on Corporate Governance, appearing separately in the Annual Report.

10. COMPOSITION OF AUDIT COMMITTEE OF DIRECTORS

Your Company has in place an Audit Committee of Directors, as required under the provisions of Companies Act, 2013 and other applicable regulations. However, the composition of the Audit Committee is not in compliance with the provisions of the Companies Act, 2013 for the reason as explained at point no. 6 above. Composition of Audit Committee of Directors and meetings held during the financial year alongwith the attendance forms part of Report on Corporate Governance, appearing separately in the Annual Report.

Your directors would further like to inform that there has been no matter where the Board has not accepted the recommendations of the Committee.

11. DISCLOSURE OF NOMINATION AND REMUNERATION POLICY

Pursuant to the provisions of the Companies Act, 2013, your Company has put in place a Nomination & Remuneration Policy. The terms of reference of the Nomination & Remuneration Committee, meetings held during the financial year alongwith the attendance of the members forms part of Report on Corporate Governance, appearing separately in the Annual Report.

As per Notification dated June 05, 2015, issued by the Ministry of Corporate Affairs, Government Companies are exempted from complying with the provisions of sub section (2), (3) and (4) of Section 178 of the Companies Act, 2013. Accordingly, your Company being a Government Company is not required to disclose the Nomination and Remuneration Policy in the Directors' Report.

12. POLICY ON DEALING WITH RELATED PARTY TRANSACTIONS

Your Company has formulated a Policy on Materiality of Related Party Transactions, for the purpose of identification and dealing with related parties. The Policy on dealing with Related Party Transactions as approved by the Board has been uploaded on your Company's website at www.ifciventure.com and salient features is enclosed at **Annexure I.**

13. PARTICULARS OF CONTRACTS OR ARRANGEMENTS WITH RELATED PARTIES

All Related Party Transactions were placed before the Audit Committee of Directors for approval. Prior omnibus approval of the Audit Committee was obtained on yearly basis for the transactions which were of foreseen and repetitive in nature. None of the Directors has any pecuniary relationship or transaction vis-à-vis the Company.

Disclosure on Related Party Transactions during FY 2021-22 in the prescribed format of Form AOC-2 is given at **Annexure II.**

14. ANNUAL RETURN

Pursuant to the provisions of the Companies Act, 2013, the Company shall place a copy of the annual return in prescribed format on the website of the company, if any, and the web-link of such annual return shall be disclosed in the Board's report. The same is available on the Company's weblink i.e. http://www.ifciventure.com/investors

15. CORPORATE SOCIAL RESPONSIBILITY

Pursuant to section 135 of the Companies Act, 2013 and rules made thereunder including amendment thereof, the brief outline of the Corporate Social Responsibility (CSR) Policy of the Company and the initiatives



undertaken by the Company on CSR activities during the year are set out in **Annexure III** of this report in the format prescribed in the Companies (Corporate Social Responsibility) Rules, 2014. The policy is available on the Company's website i.e. www.ifciventure.com.

16. PARTICULARS OF EMPLOYEES AND REMUNERATION

As per Notification dated June 5, 2015, issued by the Ministry of Corporate Affairs, Government Companies are exempt from complying with the provisions of section 197 of the Companies Act, 2013, read with Rules made thereunder. Accordingly, your Company being a Government Company is exempt from disclosing the information required under the said section read with Rules made thereunder in the Board's Report.

17. PERFORMANCE EVALUATION

The Board of Directors and Nomination & Remuneration Committee of Directors has put in place an evaluation framework for the evaluation of the Board, its committees and of the individual Directors, in compliance with the provisions of the Companies Act, 2013. A structured questionnaire was prepared after taking into consideration various aspects of the Directors' functioning such as delegation of responsibilities to the Committees, level of Directors' integrity and ability to handle conflict constructively, Directors acting in accordance with the provisions of Articles of Association of the Company and the Committees' functions in accordance with terms of reference prescribed by the Board, etc.

The Directors expressed their satisfaction with the evaluation process.

18. DISCLOSURE AS PER SEXUAL HARASSMENT OF WOMEN AT WORKPLACE (PREVENTION, PROHIBITION AND REDRESSAL) ACT, 2013

Your Company has a policy on Prevention of Sexual Harassment at Workplace and is complying with the provisions of Sexual Harassment of Women at Workplace (Prevention, Prohibition and Redressal) Act, 2013. During the Financial Year 2021-22, no complaint was received on this ground.

19. PARTICULARS OF LOANS, GUARANTEES OR INVESTMENTS UNDER SECTION 186 OF THE COMPANIES ACT, 2013.

As your Company is primarily engaged in the business of financing of companies in the capacity of being a Non-Banking Financial Company, therefore the provisions of Section 186 [except for sub-section (1)] of the Companies Act, 2013 are not applicable to your Company.

20. MAINTENANCE OF COST RECORDS

As your Company is primarily engaged in the business of financing of companies in the capacity of being a Non-Banking Financial Company, therefore maintenance of cost records under the provisions of Section 148(1) of the Companies Act, 2013 are not applicable to your Company.

21. RISK MANAGEMENT

Your company is engaged in managing PE/VC funds registered with SEBI under AIF regulations. As part of its business activities, the company is exposed to certain kinds of financial and non-financial risks.

The Risk Management department of your company has put in place a detailed framework to enable your company to adhere to guidelines/policies concerning risk management, prescribed by the Reserve Bank of India, Government of India and other applicable regulatory authorities and address risk management in an efficient manner, which allows optimization of risk- return profile contributing to improve risk adjusted returns and optimal use of capital. Your Company has Integrated Risk Management Policy/ Manual in place which has laid down risk management framework to identify, assess and monitor risks and strengthen controls to mitigate risks in the management of SEBI registered funds.



22. DEPOSITS

Your Company being a Non-Deposit Accepting Company has not accepted any deposits during the Financial Year 2021-22. There were no public deposits outstanding as at the beginning or end of the Financial Year 2021-22.

23. SIGNIFICANT OR MATERIAL ORDERS PASSED BY REGULATORS OR COURT IMPACTING THE GOING CONCERN STATUS OF THE COMPANY

There are no significant material orders passed by the Regulators or Courts or Tribunal during the year under review which has an impact on the going concern status and company's operations in future.

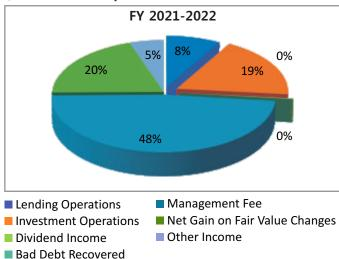
24. VIGIL MECHANISM

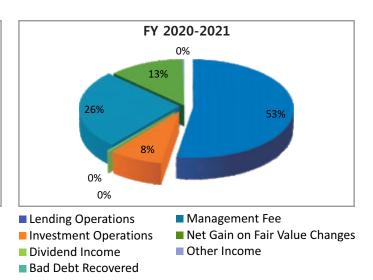
Your Company has in place a Vigil Mechanism Policy, in compliance with the provisions of Companies Act, 2013, under which the Directors and employees can report to the Management their concerns about unethical behavior, actual or suspected fraud or violation of the code of conduct and to provide adequate safeguards to them against any sort of victimization on raising an alarm. During the Financial Year under review, no instance of the disclosure has been made to the Designated Authority or to the Chairman of the Audit Committee of Directors.

The details of the Vigil Mechanism Policy are posted on the website of the Company i.e. www.ifciventure.com

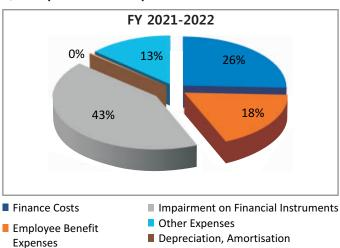
25. INCOME AND EXPENDITURE COMPONENTS

i) Income Components

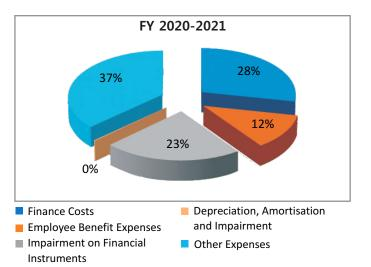




ii) Expenditure Components



and Impairment





26. INDUSTRY AND BUSINESS OF THE COMPANY

I. INDUSTRY STRUCTURE & DEVELOPMENTS

i. Introduction

Fiscal 2022 was a tale of two halves. The first half commenced with the onset of the relatively shorter but severe second wave of the pandemic which threatened to nullify the steps taken towards normalization towards end of fiscal 2021. However, as we moved to the second quarter of the fiscal accompanied with a large scale rollout of vaccination and flattening of the Covid affliction curve, a broad based recovery was in sight.

In the fourth quarter of FY22, India once again experienced a surge in infections, with significantly higher transmissibility, but of lesser severity. This wave receded quickly with a lesser impact on overall economic activity.

Nevertheless, the opportunities for growth remain intact driven by strong economic fundamentals, favourable economic policies (such as PLI scheme, Aatmanirbhar Bharat Abhiyan and Startup India initiative), digital push, demographic dividend and growing global preference for India as an investment destination.

A. Banking Sector

The Indian banking system consists of 12 public sector banks, 22 private sector banks, 44 foreign banks, 43 regional rural banks, 1,484 urban cooperative banks and 96,000 rural cooperative banks in addition to cooperative credit institutions. As of September 2021, the total number of ATMs in India reached 213,145 out of which 47.5% are in rural and semi-urban areas.

In FY18-FY21, bank assets across sectors increased. Total assets across the banking sector (including public and private sector banks) increased to US\$ 2.48 trillion in FY21. In FY21, total assets in the public and private banking sectors were US\$ 1,602.65 billion and US\$ 878.56 billion, respectively.

During FY16-FY21, bank credit increased at a CAGR of 0.29%. As of FY21, total credit extended surged to US\$ 1,487.60 billion. During FY16-FY21, deposits grew at a CAGR of 12.38% and reached US\$ 2.06 trillion by FY21. Bank deposits stood at Rs. 162.41 trillion (US\$ 2.17 trillion) as of December 31, 2021.

According to India Ratings & Research (Ind-Ra), credit growth is expected to hit 10% in 2022-23 which will be a double-digit growth in eight years. According to the RBI, bank credit stood at Rs. 116.8 lakh crore (US\$ 1.56 trillion) on 31st December 2021.

As of February 2022, credit to non-food industries stood at Rs. 114.10 trillion (US\$ 1.53 trillion).

As of February 21, 2022, the number of bank accounts—opened under the government's flagship financial inclusion drive 'Pradhan Mantri Jan Dhan Yojana (PMJDY)'—reached 44.63 crore and deposits in the Jan Dhan bank accounts totalled Rs. 1.58 trillion (US\$ 21.25 billion).

Rising income is expected to enhance the need for banking services in rural areas, and therefore, drive the growth of the sector.

The banking sector has witnessed improved financial parameters despite the COVID-19 pandemic. Scheduled Commercial Banks' Gross Non-performing Assets (GNPA) ratio declined from 8.2 per cent at end-March 2020 to 7.3 per cent at end-March 2021 and further to 6.9 per cent at end-September 2021. There is, however, a need to be watchful of the credit behaviour of the restructured advances and possibility of increased slippages arising from sectors that were relatively more exposed to the pandemic.

RBI has decided to set up Public Credit Registry (PCR), an extensive database of credit information, accessible to all stakeholders. The Insolvency and Bankruptcy Code (Amendment) Ordinance, 2017 Bill has been passed and is expected to strengthen the banking sector.



With the unwinding of support measures, some of the restructured accounts might face solvency concerns, with the impact on banks' balance sheets becoming clearer in the upcoming quarters. Going forward, as the economy recovers and credit demand rises, banks will need to focus on supporting credit growth while being vigilant of the evolving risks. Care needs to be taken to ensure that fresh slippages are arrested, and banks' balance sheets are strengthened to avoid future build-up of stress.

B. NBFC Sector

NBFC sector plays an extremely crucial role in the development of Indian financial intermediation space by offering quicker funds and credit to the Indian trade and commerce industry, these entities are enabling the nation-wide growth of large infrastructure projects and complementing bank credit, undertaking niche financing and promoting financial inclusion. Furthermore, small businesses, start-ups, and MSMEs/SSIs are dependent on funds offered by NBFCs. As these small businesses expand their operations, their need for skilled and unskilled labor goes up to fulfill the increase in operations. Thus, indirectly, the NBFCs are creating more job opportunities at the macro-economic level.

As the COVID-19 pandemic disrupted economic activities significantly, Non-Banking Financial Companies (NBFCs) were hit hard. Credit growth of NBFCs continued to remain sluggish in 2021-22. The total credit of NBFC sector increased marginally from Rs.27.53 lakh crore in March 2021 to Rs.28.03 lakh crore in September 2021. Industry remained the largest recipient of credit extended by the NBFC Sector followed by retail loans and services. The share of large industry in the total credit to industry by NBFC sector increased from about 82 per cent at end March 2019 to 90 per cent at end September 2021

Total assets of NBFCs increased from Rs.36.37 lakh crore in September 2020 to Rs.42.05 lakh crore in September 2021 resulting in YoY Growth of 15.61%. GNPA ratio of NBFCs was higher at 6.55% at end September 2021 as compared to 6.06% at end March 2021. This would primarily be due to slippages from the restructured and Emergency Credit Line Guarantee Scheme supported book. However, the credit cost impact is likely to be moderate as NBFCs have created adequate provisioning buffers. However, net NPA ratio remained at 2.93% at end September, 2021 same as in March, 2021. As against the regulatory requirement of 15% CRAR, for the NBFC sector stood at 26.64% at end September, 2021.

As per the India Ratings & Research report, NBFCs would maintain loan growth of around 14 per cent year-on-year in the next fiscal with growth in the current fiscal at about 7 to 8 per cent "FY23 could be a year of normalcy in disbursements," adding that products such as loans against property, housing loans and vehicle finance could witness a higher demand than personal and unsecured business loans which saw a higher demand during the pandemic.

C. Private Equity

Private markets rebounded in 2021, after a year of pandemic-driven turbulence that suppressed fundraising and deal making. Fundraising climbed to a record of almost \$1.2 trillion, up by almost 20 percent over 2020. The total is almost \$200 billion more than in 2020, when COVID-19 dramatically slowed fundraising in the second and third quarters, and approximately \$20 billion above the previous fundraising peak in 2019. Growth in North America (22 percent) was faster than Europe (17 percent) or Asia (13 percent) Growth was widespread across asset classes and geographies, and deal makers were busier than ever, deploying more than \$3.5 trillion across asset classes. Indian investments grew faster to \$69.8 billion in 2021 than most major economies, including China, with 96% growth over 2020 (excluding the mega deals of Jio Platforms and Reliance Retail).

2021 has been a banner year that saw India private equity (PE) and venture capital (VC) bounce back from a pandemic-induced slowdown with fury. Reaching approximately \$70 billion in investments, the PE-VC market was buzzing with deal activity and a complementary acceleration in exit momentum. While the first half of the



year stuttered as India faced a devastating second wave of Covid-19 and experienced lockdowns and various uncertainties, the economy shifted back into gear in the second half in a quick rebound as a rapid vaccination rollout was undertaken.

Many records were set, and milestones were reached in 2021 for the Indian PE-VC market, with:

- **Record velocity of deals**, with over 2,000 deals closed compared to almost 1,100 each in the two years prior;
- A quadrupling of exit momentum to \$36 billion, with huge exits across sectors as valuations inflated further;
- A massive increase in venture capital (VC) and growth equity expanding to \$38.5 billion, in almost a 4x jump from 2020, that took its share of overall investments to greater than 50%;
- **An expansion in buyouts** deal value by 5x to over \$16 billion as the average value of deals tripled since 2016, reaching more than 50% of the share of PE investments; and
- A host of new-age businesses listing on public exchanges this year (Zomato, Nykaa, etc.), complemented by the appetite shown by Indian retail investors for new-age business models as these IPOs got oversubscribed.

Much of 2021's deal activity (about 60%) was in consumer tech and IT/ITES, an indication of the expanding share of growth captured by the tech and internet sectors.

Healthcare witnessed increased traction in 2021. Healthcare provider activity picked up from 2020's full as Covid-induced operational stresses reduced, while pharma managed to maintain the deal values unlocked last year. The provider space, including hospitals, single specialty formats and diagnostics grew 2x over 2020's invested value

In the most celebrated milestone for 2021, exits worth more than \$36 billion were unlocked. Strategic sales constituted 50% of the exit volumes, while the share of value was almost equally split across secondary sales, public market exits, and strategic sales.

The competitive landscape within PE is undergoing some important shifts as the Indian market becomes more mature and the number of active funds increases. The competition within funds and increased participation of limited partners (LPs) are driving up valuations and making deal sourcing and faster execution increasingly critical. Funds are shifting their strategy to adapt to these changes by expanding cheque sizes, investing in deeper target relationships, and increasing value-creation capabilities, especially by setting up portfolio teams.

ii. Regulatory Changes

Since the advent of COVID 19 Pandemic, the Reserve Bank of India continued with various circulars / notifications on Regulatory/ financial relief Packages. The relaxations announced by the RBI included granting Asset Classification Standstill on accounts under moratorium, provisioning norms, extension of timelines for submission of various regulatory returns/ compliance, Restructuring of Advances, financial parameters, grant of ex-gratia payment of difference between compound interest and simple interest for six months to borrowers, Emergency Credit Line Guarantee Scheme (ECLGS), revision in the threshold for aggregate exposures, in respect of Covid-19 related stress of Micro, Small and Medium Enterprises (MSMEs), Individuals and Small Businesses etc.

In the supervisory sphere, the Reserve Bank continued with its endeavour of strengthening the existing frameworks under a unified Department of Supervision (DoS). For NBFCs, the supervisory reporting system has been rationalised and redesigned.

In other areas, a revised regulatory framework for non-banking financial companies (NBFCs) - called the 'scale-based regulation' - has been put in place, considering their growing size, complexity and interconnectedness thus, making some of the entities systemically significant that pose potential threat to financial stability.



The new regulatory structure for NBFCs comprises of four layers based on their size, activity, and perceived riskiness, and encompasses different facets of regulation covering capital requirements, governance standards and prudential regulation, amongst others, and will be effective from October 1, 2022.

II. BUSINESS OVERVIEW

i. Lending Operations

The main source of income of NBFC operation is from Interest income for your company which has declined and will be Nil after December 31, 2022, which accounted for 8.29% of the Total Revenue from operations for the Financial Year 2021-22. The lending portfolio stood at Rs. 21,125.39 lakh as at March 31, 2022 against Rs.22,845.51 lakh as at March 31, 2021.

In the Financial years 2020-21 & 2021-22, no fresh lending was taken up by your company. In view of no fresh lending business being perceived and considering extent of operations, your Company continued with the existing General Lending Policy (GLP). The broad features of the GLP inter alia included exposure limits for an individual company upto Rs.10 crore or 10% of Owned Funds as at March 31, 2021 and for a Group upto Rs.15 crore or 15% of Owned Funds as at March 31, 2021. The tenor of loans has also been kept at 4 years. However, in order to attract companies having credit rating of A and above, marginal relaxation has been allowed in tenor of loans to 5 years coupled with relaxation in security margins and interest rates. Further, in order to maintain the quality of the credit portfolio the policy was also made stringent with respect to financial products, single industry exposure, sector exposure, minimum Investment Grade criteria etc. and would continue to be governed with the guidelines, norms and Policy & regulatory requirements as prescribed by RBI from time to time in terms of quality and quantity.

In addition, to ensure proper risk evaluation of proposals, the internal risk rating process continues to be outsourced to external Rating Agencies (presently CARE Ratings) and the same is linked to pricing of loans.

ii. Private Equity/Venture Capital Funds Under Management by IFCI Venture

As you are aware, your company has been acting as an Asset Manager for managing Venture Capital Funds since 1991. Your Company had been erstwhile also managing 3 PE/ VC funds viz. India Automotive Component Manufacturers Private Equity Fund-1-Domestic (IACM-I-D), Green India Venture Fund (GIVF) and India Enterprise Development Fund (IEDF) which were closed in FY 2019-20.

Your Company is presently managing 2 Schemes viz. Venture Capital Fund for Scheduled Castes (VCF-SC) and Venture Capital Fund for Backward Classes (VCF-BC) for Ministry of Social Justice and Empowerment (MoSJE) under a Fund/Trust viz. Venture Capital Fund for Scheduled Castes and Backward Classes. The Fund is registered as Alternate Investment Fund (AIF) Category - II with SEBI. The total amount of funds under management in year 2021-22 is Rs 814.95 crore. Your Company has a team of young and experienced professionals having considerable length of experience, exposure and knowledge.

VCF-SC is a first of its kind Venture Capital Fund in India dedicated to promote entrepreneurship among the Scheduled Castes by providing concessional finance to them. It was started in the year 2015 with an initial corpus of Rs.250 crore. During the year, MoSJE has contributed an amount of Rs.70 crore in VCF-SC. Present corpus of the fund as on 31st March 2022 is Rs.683.18 crore. IFCI Venture has sanctioned aggregate investment of Rs.466.14 crore in 126 Companies being promoted by Scheduled Caste entrepreneurs as on 31st March, 2022. IFCI Venture earns an annual management fee @ 1.5% p.a. on the fund corpus of VCF-SC and Rs.9.34 crore was booked as income towards management fee from VCF-SC.

Similarly, in March 2018, your company, again in association with Ministry of Social Justice and Empowerment, GOI and IFCI Ltd., had launched Venture Capital Fund for Backward Castes (VCF-BC). VCF-BC was setup by MoSJE for providing concessional finance to Backward Class entrepreneurs.



Present corpus of the fund as on 31st March 2022 is Rs.131.77 crore. IFCI Venture has sanctioned aggregate investment of Rs.68.03 crore in 25 Companies being promoted by Backward Classes entrepreneurs as on 31st March, 2022. IFCI Venture earns an annual management fee @ 0.5% p.a. on the fund corpus of VCF-BC and an amount of Rs.0.56 Crore was booked as income towards management fee from VCF-BC.

With the objective to promote entrepreneurship amongst the SC Youth, a scheme namely "Ambedkar Social Innovation Incubation Mission (ASIIM)" under VCF-SC was launched on 30th September 2020 by Ministry of Social Justice and Empowerment, Government of India. Under ASIIM, about 1000 SC Youth Entrepreneurs are targeted to be supported in the next 4 years with start-up ideas through the Technology Business Incubators (TBIs) in various higher educational institutions. Under the scheme, financial assistance of Rs.10 lakhs per year for a period of 3 years aggregating to Rs.30 Lakh is provided to the companies promoted by SC Entrepreneurs. As on 31st March 2022, an aggregate amount of Rs.8.70 crore has been sanctioned to 29 companies owned by SC youths under ASIIM.

To enhance the awareness and coverage of VCF-SC & VCF-BC, IFCI Venture has participated in various conferences /webinars to reach the prospective entrepreneurs and create an outreach for the scheme.

Further, recently on 14th April 2022, IFCI Venture, in association with MoSJE & DICCI, had conducted a national level event viz. Ambedkar Young Entrepreneurs League (AYE League) to provide further impetus to entrepreneurship in the SC Community and to bring them in the mainstream business. The league focused on creating a platform for the SC Youth to showcase their talent/ innovative ideas and get funding upto Rs.30 lakh under ASIIM, recognize the contribution of successful SC entrepreneurs across MSMEs under Dr. Ambedkar Business Excellence (ABEA) felicitation, recognize the contribution of Institutions/ Banks who had significantly supported SC entrepreneurs and to launch Mentors network with the name of AYE Mentor to provide handholding support to SC entrepreneurs across the country.

About 1042 applications were received under AYE League and 1463 nominations were received under ABEA. 67 were declared winners under AYE League who shall benefit under ASIIM and 20 winners under ABEA were felicitated under 9 different categories. Further 4 banks were felicitated for their incredible support to the SC entrepreneurs in the country.

A mentorship portal wherein 90 mentors from across the country have been onboarded and mentorship sessions have also been initiated.

The event was presided over by Honourable Minister of Social Justice and Empowerment, Sh. Virendra Kumar along with several high dignitaries of Govt of India.

iii. Impact assessment

An impact assessment study has been carried out by IFCI Venture internally on the effect of providing assistance under VCF SC to the beneficiaries wherein it was found that the fund had been able to create around 300 entrepreneurs with employment generation of about 2600 people. The Fund has been able to create assets worth approximately 690 crores in the Indian economy. Further it is believed that with the increase in the corpus of the Fund and the beneficiaries under the Fund, a larger deepdown effect can be seen in the employment generation and asset creation.

iv. Future Plan for floatation of Funds

In November, 2021, MOSJE further desired that a Fund with a corpus of Rs.106 crores may be set up for assisting units working for elderly care sector. Accordingly, your company has completed all the formalities for the Senior Care Ageing Growth Engine Fund and the Fund shall be launched in the year 22-23.



Further Government of India also announced a Fund for Scheduled Tribes of India with a corpus of Rs. 50 crores. Discussions are in progress with Ministry of Scheduled Tribes for setting up this Fund and final approval is awaited from the ministry.

27. PERFORMANCE OF YOUR COMPANY

Your Company's approach towards lending and investments was guided by maximization of return on investments, while ensuring adequate security cover, adequate risk containment and helping your Company achieve an appropriate trade-off between returns and risk during the Financial Year.

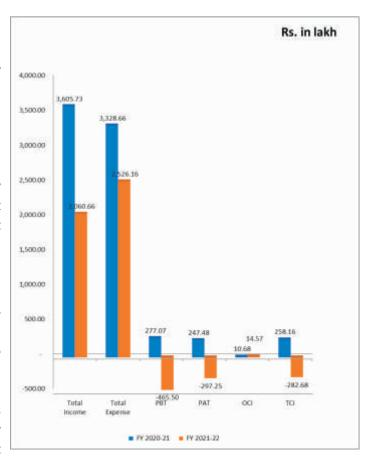
i. Financial Performance

During FY 2021-22 your Company has incurred a loss of Rs. 282.68 lakh as compared to profit of Rs. 258.16 lakh in FY 2020-21. The book value per share decreased to Rs. 27.62 per share in FY 2021-22 from Rs. 28.09 per share in FY 2020-21.

ii. Corporate Loan Portfolio

Your Company has undertaken NBFC activities i.e., providing Corporate Loan to credit-worthy companies. The Corporate Loan portfolio stood at Rs.21,125.39 lakh as at March 31, 2022 against Rs.22,845.51 lakh as at March 31, 2021. The loan portfolio continued to decline due to no fresh sanction and scheduled repayments.

Consequently, it was decided to consolidate operations and particularly focus on maintaining comfortable liquidity position. As a result, the lending operations have been slowed down with increased focus on recovery from stressed and non-performing assets/recovery of investments and management of Venture Funds supported by Ministry of Social Justice & Empowerment (MOSJE), Government of India viz., Venture Capital



Fund for Schedules Castes (VCF-SC), Venture Capital Fund for Backward Classes (VCF-BC) & Ambedkar Social Innovation Incubation Mission (ASIIM), under VCF-SC. Thus, there has been no sanctions and disbursements under NBFC business during FY 2021-22.

iii Focus on Recovery from NPA's:

IFCI Venture has been making continuous efforts for recovery of dues from 13 NPA accounts (Rs. 205.45 Cr) and 8 technically written off accounts. A provision of 59.74% has been made against the loan portfolio. The legal actions such as filing of recovery suit before Debt Recovery Tribunal, Criminal complaint under S.138 of NI Act, Insolvency Application under IBC, 2016, Enforcement of Securities, Injunction/Attachment orders on personal assets of guarantors and other legal actions are being taken against the defaulters.

Further, IFCI Venture has recovered an amount of Rs. 6.01 Crore approx. in the FY 2021-22 and also is expecting recovery of major part of outstanding dues in the FY 2022-23. Besides taking other legal actions, IFCI Venture is also exploring for assignment of NPA account to ARC's/Banks/FI's.



iv. Management of Private Equity/Venture Capital Funds

Your Company is presently managing 2 Schemes viz. Venture Capital Fund for Scheduled Castes (VCF-SC) and Venture Capital Fund for Backward Classes (VCF-BC) for Ministry of Social Justice and Empowerment (MoSJE) under a Fund/Trust viz. Venture Capital Fund for Scheduled Castes and Backward Classes. The Fund is registered as Alternate Investment Fund (AIF) Category - II with SEBI. The total amount of funds under management in year 2021-22 is Rs 814.95 crore.

IFCI Venture has sanctioned aggregate investment of Rs.466.14 crore in 126 Companies being promoted by Scheduled Caste entrepreneurs as on 31st March, 2022. IFCI Venture earns an annual management fee @ 1.5% p.a. on the fund corpus of VCF-SC and Rs.9.34 crore was booked as income towards management fee from VCF-SC.

IFCI Venture has sanctioned aggregate investment of Rs.68.03 crore in 25 Companies being promoted by Backward Classes entrepreneurs as on 31st March, 2022. IFCI Venture earns an annual management fee @ 0.5% p.a. on the fund corpus of VCF-BC and an amount of Rs.0.56 Crore was booked as income towards management fee from VCF-BC.

As on 31st March 2022, an aggregate amount of Rs.8.70 crore has been sanctioned to 29 companies owned by SC youths under ASIIM.

28. DOCUMENTS PLACED ON THE WEBSITE (www.ifciventure.com)

The following documents have been placed on the website of your Company in compliance with the Companies Act, 2013 and SEBI Regulations:

- Corporate Social Responsibility Policy as per section 135(4)(a) of the Companies Act, 2013.
- Financial Statements of the Company along with the relevant documents as per fourth proviso to section 136(1) of the Companies Act, 2013.
- Details of vigil mechanism for Directors and employees to report genuine concerns as per proviso to section 177(10) of the Companies Act, 2013.
- Code of Conduct for Intermediaries and Fiduciaries to Regulate, Monitor and Report Trading by Designated Persons
- > Code of Conduct to Regulate, Monitor and Report Trading by Designated Persons
- > Code of Practices and Procedures for Fair Disclosure of Unpublished Price Sensitive Information and Handling of Price Sensitive information for Legitimate Purposes
- Related Party Transactions Policy.
- Guidelines on Corporate Governance, as per guidelines issued by Reserve Bank of India (RBI).
- > Code of Business Conduct & Ethics for Board Members, KMPs and Senior Management, in compliance with the applicable rules and regulations.

29. CORPORATE GOVERNANCE

A detailed report on Corporate Governance is appearing separately in the Annual Report.

30. CONSERVATION OF ENERGY, TECHNOLOGY ABSORPTION, FOREIGN EXCHANGE EARNINGS AND OUTGO

As your Company's operations do not involve any manufacturing or processing activities, the particulars as per Companies (Disclosures of Particulars in the Report of the Board of Directors) Rules, 1988 regarding conservation of energy and technology absorption are not applicable. The Company is also not engaged in any activity relating to exports. During Financial Year 2021-22, your Company neither incurred nor received any amount in foreign currency.



31. QUALIFICATIONS OR OBSERVATIONS OR OTHER REMARKS MADE BY THE STATUTORY AUDITORS

Pursuant to the provisions of Section 139 of the Act and the Rules framed thereunder, M/s M D Gujrati & Co., Chartered Accountants (Firm Regn No. 005301N), were appointed as Statutory Auditors of your Company by the Comptroller & Auditor General of India. There were no qualification(s) or observation(s) or other remarks made by the Statutory Auditors in the Independent Auditors' Report of your Company for the Financial Year 2021-22 submitted by the Statutory Auditors.

The Auditors have mentioned the following in their Independent Auditors' Report:

Emphasis of Matter

- 01. "We draw attention to Note No. 1(6)(P) 20 under accounting policies and Note No. 20, regarding change in accounting policy towards de-recognition of income on Stage-3 assets in the book of accounts with effect from 01st April 2021. Accordingly interest income is lower by Rs. 1266.85 Lakh and Net Profit of the year is lower by Rs. 468.21 Lakhs (Net of ECL & Deferred Tax). However, amount mentioned in the notes, Income not recognized was Rs. 1289.58 lakh and impact on net profit of the year of Rs. 490.93 lakh may please be read as above. Our opinion is not modified in this matter."
- 02. The company has not been adjusting DTA/DTL on Income Tax losses/gains since financial year 2019-2020. The net impact of the same was increase in profit by Rs. 34.82 lakh which has not been considered in the books of accounts. Our report is not qualified in this regard.

Other Matter

"The financial statements of the company for the year ended March 31, 2021, were audited by another firm of Chartered Accountants under the Companies Act 2013, who, vide there report 08th June 2021, expressed as unmodified opinion on those financial statements."

32. QUALIFICATIONS OR OBSERVATIONS OR OTHER REMARKS MADE BY THE SECRETARIAL AUDITORS

Pursuant to the provisions of Section 204 of the Act, the Board of Directors of your Company appointed M/s Saurabh Agrawal & Co. as the Secretarial Auditors of the Company. The observations of the Secretarial Auditors and replies of the management for FY 2021-22, are given below:-

S.No.	Observation	Management's Reply
1.	As per Section 149(4) of the Companies Act, 2013 read with Rule 4(1) of the Companies (Appointment and Qualification of Directors) Rules, 2014 the company shall have at least two directors as Independent Directors, however the Company has not complied the provisions of the said section and rule as Company is not having any Independent Director on the Board.	As per notification dated June 05, 2015 for the induction of Independent Director on the Board of a Government Company, opinion from concerned Ministry or parent Department of the Central Government which is administratively in charge of the Company or as the case may be, the State Government, is required that the person intending to act as Independent Director shall be a person of integrity and possesses relevant expertise and experience. Therefore, the power to appoint Independent Directors vests with the Ministry administratively in-charge of the Company i.e. Department of Financial Services, MOF.
2.	The composition of the Board, CSR Committee, Audit Committee, Nomination and Remuneration Committee are not as per the provisions of Section 149, 135, 177 and 178 of the Companies Act, 2013 w.r.t. appointment of Independent Directors;	Once the appointment of Independent Director is made by the Department of Financial Services, the same shall be complied with the various provisions of Companies Act, 2013.



3.	As per Section 149(8) of the Companies Act, 2013 read with Schedule IV of the Companies Act, 2013 separate meeting of the Independent Directors was not convened for the period under review;	The separate meeting of Independent Director shall be convened once the Independent Director is appointed on the Board of the Company.
4.	The Company is having approximately 96.34% Loan Amount as Substandard/NPA as on 31st March, 2022.	With no fresh lending from NBFC Business and repayment from Standard cases has reduced the loan book size substantially and because of this reason the overall NPA is appearing on higher side.
5.	In terms of the Master Directions - Information Technology Framework for the NBFC Sector, 2017, the company is required to conduct Information System Audit in every one years. However, the Company has not conducted the said audit during the financial year 2021-22.	The IS audit of the Company is proposed to be conducted after the implementation of IPV6 platform in the Company i.e. latest by 31st December 2022.

Copy of the Secretarial Audit Report is annexed as **Annexure IV**.

33. STATEMENT ON DECLARATION BY INDEPENDENT DIRECTORS

Pursuant to the provisions of Companies Act, 2013, during the Financial Year 2021-22, there were no Independent Directors on the Board of the Company, for the reasons detailed in Point No. 6 of this Report.

34. INTERNAL FINANCIAL CONTROLS

Your Company has in place an Internal Financial Controls (IFC) Framework driven by the policies and procedures adopted by the Company for ensuring the orderly and efficient conduct of its business, including adherence to the Company's policies, safeguarding of its assets, prevention and detection of frauds and errors, accuracy and completeness of accounting records and timely preparation of reliable financial information.

35. DIRECTORS' RESPONSIBILITY STATEMENT

Pursuant to the requirement of Section 134(5) of the Act, the Directors hereby confirm that:

- (i) In the preparation of the annual accounts, the applicable accounting standards have been followed along with proper explanations relating to material departures;
- (ii) The accounting policies has been selected and applied consistently to make judgments and estimates that are reasonable and prudent so as to give a true and fair view of the state of affairs of the Company at the end of the Financial Year and of the Profit & Loss of the Company for that period;
- (iii) Proper and sufficient care had been taken for the maintenance of adequate accounting records in accordance with the provisions of the Companies Act, 2013, for safeguarding the assets of the Company and for preventing and detecting fraud, and other irregularities.
- (iv) The Annual accounts have been prepared on a going concern basis;
- (v) Internal financial controls followed by the Company and that such internal financial controls are adequate and were operating effectively. "Internal Financial Controls" mean the policies and procedures adopted by the Company for ensuring the orderly and efficient conduct of its business, including adherence to company's policies, safeguarding of its assets, prevention and detection of frauds, and errors, accuracy and completeness of accounting records and timely preparation of reliable financial information; and



(vi) Proper systems have been devised to ensure compliance with the provisions of all applicable laws and that such systems were adequate and operating effectively.

36. AUDITORS

M/s M D Gujrati & Co., Chartered Accountants (Firm Registration No.005301N) were appointed by the Comptroller & Auditor General of India (C&AG) as Statutory Auditors of your Company for FY 2021-22.

37. SUBSIDIARIES/ JOINT VENTURE/ ASSOCIATE

Your Company does not have any subsidiary/joint venture/ associate company.

38. COMMENTS OF COMPTROLLER & AUDITOR GENERAL OF INDIA

The comments of Comptroller and Auditor General of India (C&AG) alongwith the IFCI Venture's comments on audit observation, if any, w.r.t. financial statements of your Company for the Financial Year ended March 31, 2022 under section 143(6)(b) of the Companies Act, 2013 are at Addendum.

39. INSTANCES OF FRAUD, IF ANY REPORTED BY THE AUDITORS

There have been no instances of fraud reported by the Auditors under Section 143(12) of the Act.

40. DETAIL OF APPLICATION MADE OR PROCEEDING PENDING UNDER INSOLVENCY AND BANKRUPTCY CODE 2016

No application has been made or any proceeding pending against IFCI Venture Capital Funds Ltd under the Insolvency and Bankruptcy Code 2016 during financial year.

41. Details of Difference Between valuation Amount on one Time Settlement And valuation while Availing loan from Banks And financial Institutions.

During the year under review, there has been no one time Settlement of loans taken from Banks and financial Institutions

42. ACKNOWLEDGEMENT

Your Directors wish to express gratitude for the cooperation, guidance and support from the Ministry of Finance, Ministry of Social Justice & Empowerment, Government of India, Reserve Bank of India, Securities and Exchange Board of India, Stock Exchanges, other regulatory bodies, Comptroller & Auditor General of India, Statutory Auditors, Internal Auditors and Secretarial Auditors and State Governments. Your Directors also acknowledge the valuable assistance and continued cooperation received from all banks, financial institutions, other members of the banking fraternity and investors. Your Directors would also like to express their appreciation for the efforts and dedicated service put in by the employees at all levels of your Company.

For and on behalf of the Board of Directors

Sd/-V. Anish Babu Managing Director DIN: 02830575

Sunil Kumar Bansal Nominee Director DIN: 06922373

Sd/-

Date: 04th August, 2022

Place: New Delhi



ANNEXURE I

Policy on Dealing with Related Party Transactions

A. Approvals

I. Approval by Audit Committee

- 1. All Related Party Transactions (RPTs) (including any subsequent modifications thereof) shall require prior approval of the Audit Committee of Directors.
- 2. The Audit Committee of Directors may grant **omnibus approval** for the RPTs proposed to be entered into by the Company subject to the following conditions, namely:-

The Conditions for granting Omnibus approval are as under:

- (1) The Audit Committee shall, after obtaining approval of the Board of Directors, specify the criteria for making the omnibus approval which shall include the following, namely:-
 - (a) maximum value of the transactions, in aggregate, which can be allowed under the omnibus route in a year;
 - (b) the maximum value per transaction which can be allowed;
 - (c) extent and manner of disclosures to be made to the Audit Committee at the time of seeking omnibus approval;
 - (d) review, on quarterly basis or at such intervals as the Audit Committee may deem fit, related party transaction entered into by the Company pursuant to each of the omnibus approval made;
 - (e) transactions which cannot be subjected to the omnibus approval by the Audit Committee.
- 2) The Audit Committee shall consider the following factors while specifying the criteria for making omnibus approval, namely: -
 - (a) repetitiveness of the transactions (in past or in future);
 - (b) justification for the need of omnibus approval.
- (3) The Audit Committee shall satisfy itself on the need for omnibus approval for transactions of repetitive nature and that such approval is in the interest of the Company.
- (4) The omnibus approval shall contain or include the following: -
 - (a) name of the related parties;
 - (b) nature and duration of the transactions;
 - (c) maximum amount of transaction that can be entered into;
 - (d) the indicative base price or current contracted price and the formula for variation in the price, if any;
 - (e) any other information relevant or important for the Audit Committee to take a decision on the proposed transaction:
 - Provided that where the need for related party transaction cannot be foreseen and the aforesaid details are not available, audit committee may make omnibus approval for such transactions subject to their value not exceeding Rs. 1 crore per transaction.
- (5) Omnibus approval shall be valid for a period not exceeding one financial year and shall require fresh approval after the expiry of such financial year.
- (6) Omnibus approval shall not be made for transactions in respect of selling or disposing of the undertaking of the Company.
- (7) Any other conditions as the Audit Committee may deem fit.



II. Approval by Board of Directors

Except with the consent of the Board of Directors given by a resolution at a meeting of the Board, IFCI Venture shall not enter into any contract or arrangement with a related party with respect to-

- (a) Sale, purchase or supply of any goods or materials;
- (b) Selling or otherwise disposing of, or buying, property of any kind;
- (c) Leasing of property of any kind;
- (d) Availing or rendering of any services;
- (e) Appointment of any agent for purchase or sale of goods, materials, services or property;
- (f) Such related party's appointment to any office or place of profit in the company, its subsidiary company or associate company; and
- (g) Underwriting the subscription of any securities or derivatives thereof, of the company:

Provided that nothing of the above shall apply to any transactions entered into by IFCI Venture in its ordinary course of business other than transactions which are not on an arm's length basis.

{Ordinary Course of Business shall include those business which forms part of the Main Object of the Memorandum of Association of the Company}

Explanation-

the expression "office OR place of profit" means any office or place-

Where such office or place is held by a director, if the director holding it receives from IFCI Venture anything by way of remuneration over and above the remuneration to which he is entitled as director, by way of salary, fee, commission, perquisites, any rent-free accommodation, or otherwise;

Where such office or place is held by an individual other than a director or by any firm, private company or other body corporate, if the individual, firm, private company or body corporate holding it receives from IFCI Venture anything by way of remuneration, salary, fee, commission, perquisites, any rent-free accommodation, or otherwise;

The expression "arm's length transaction" means a transaction between two related parties that is conducted as if they were unrelated, so that there is no conflict of interest.

III. Approval by Shareholders

- 1. Except with the prior approval of the company by a resolution, as may be specified under the Companies Act, 2013 or the Regulations, IFCI Venture shall not enter into a transaction(s), where the transaction(s) to be entered into:
- (a) as contracts or arrangements with respect to clause(a) to (e) of subsection (1) of section 188 of the Companies Act 2013, with criteria as mentioned below –
- (i) sale, purchase or supply of any goods or material, directly or through appointment of agent, amounting to ten percent or more of the turnover of the company, as mentioned in clause (a) and clause (e) respectively of subsection (1) of section 188;;
- (ii) selling or otherwise disposing of or buying property of any kind, directly or through appointment of agent, amounting to ten percent or more of net worth of the company, as mentioned in clause (b) and clause (e) respectively of sub-section (1) of section 188;;
- (iii) leasing of property any kind amounting to ten per cent or more of the turnover of the company, as mentioned in clause (c) of sub-section (1) of section 188;
- (iv) availing or rendering of any services, directly or through appointment of agent, amounting to ten percent or more of the turnover of the company as mentioned in clause (d) and clause (e) respectively of sub-section (1) of section 188;



Explanation- It is hereby clarified that the limit specified in sub-clauses (i) to (iv) shall apply for transaction or transactions to be entered into either individually or taken together with the previous transactions during a financial year.

- (b) is for appointment to any office or place of profit in the Company, its subsidiary company or associate company at a monthly remuneration exceeding two and half lakh rupees as mentioned in clause (f) of subsection (1) of section 188; or
- (c) is for remuneration for underwriting the subscription of any securities or derivatives thereof, of the company exceeding one per cent of the net worth as mentioned in clause (g) of sub-section (1) of section 188.

Explanation-

- 1 The Turnover or Net Worth referred in the above sub-rules shall be computed on the basis of the Audited Financial Statement of the preceding Financial year.
- 2 In case of wholly owned subsidiary, the resolution is passed by the holding company shall be sufficient for the purpose of entering into the transaction between the wholly owned subsidiary and the holding company.
- 3. All the related parties shall abstain from voting on such resolutions
- 4. No Member of IFCI shall vote on such Special/Ordinary Resolution (as the case may be), to approve any contract or arrangement which may be entered into by the Company, if such member is a related party.
- 5. Provided also that nothing contained in the 3rd point shall apply to a company in which ninety per cent or more members, in number, are relatives of promoters or are related parties.

Proviso:

The above clause I & III, w.r.t the Approval of Audit Committee, Omnibus Approval and Approval of Shareholder's, will not be applicable in the following cases:

- 1. Transaction entered into between two Government Companies;
- 2. Transactions entered into between a holding company and its wholly owned subsidiary whose accounts are consolidated with such holding company and placed before the shareholders at the general meeting for approval.

ANNEXURE II

FORM NO. AOC.2

Pursuant to clause (h) of sub-section (3) of section 134 of the Act and Rule 8(2) of the Companies (Accounts) Rules, 2014)

Form for disclosure of particulars of contracts/arrangements entered into by the company with related parties referred to in sub-section (1) of section 188 of the Companies Act, 2013 including certain arms length transactions under third proviso thereto.

- 1. Details of contracts or arrangements or transactions not at arm's length basis: NIL
 - (a) Name(s) of the related party and nature of relationship;
 - (b) Nature of contracts/arrangements/transactions;
 - (c) Duration of the contracts/arrangements/transactions;
 - (d) Salient terms of the contracts or arrangements or transactions including the value, if any;
 - (e) Justification for entering into such contracts or arrangements or transactions;
 - (g) Date(s) of approval by the Board;
 - (h) Amount paid as advances, if any;
 - (i) Date on which the special resolution was passed in general meeting as required under first proviso to section 188.

Place: New Delhi

Date: 04th August, 2022



Details of contracts or arrangement or transactions at arm's length basis: 2.

S No.	Name(s) of the related party and nature of relationship	the related arrangements/ transactions party and nature of		arrangements/ transactions contracts/ arrangements/ transactions		Salient terms of the contracts or arrangements or transactions including the value, if any:	Date(s) of approval by the Board/ Committee, if any:	Amount paid as advances, if any:
1.		Rent & Maintenance paid to IFCI Ltd. (Exclusive of taxes and cess)	Agreement(s) for 11 months	Rent @ Rs. 269 per sq. feet per month plus taxes	June 08, 2021	Advance payable before 7th of every month		
2.		Salaries paid to IFCI for employees deputed by IFCI Ltd.	As per terms approved by IFCI Ltd.	On deputation from IFCI Ltd.	June 08, 2021	N.A.		
3.	IFCI Ltd, Holding Company	Paid towards other expenses to IFCI (i.e. Extra working hour/Telephone exp)	Ongoing basis	Transactions in the ordinary course of business	June 08, 2021	N.A.		
4.		Paid towards IT Services taken from IFCI (Exclusive of Taxes)	Ongoing basis	Transactions in the ordinary course of business	June 08, 2021	N.A.		
5.		Interest Received and accrued on Bonds subscribed	As per terms of Offer Document issued by IFCI Ltd.	For Rs. 5.00 crore investment interest @8.39% p.a. For Rs. 10 crore investment interest 9.40% p.a.	June 08, 2021	As per terms of Offer Document issued by IFCI Ltd.		
6.	IFCI Financial Services Ltd.	Brokerage/Professional fee paid	Ongoing basis	AMC as per applicable services. Transaction Fee-0.03% of transaction value plus applicable taxes, if any.	June 08, 2021	N.A.		
7.		Brokerage/Professional fee paid for sale of IFCI Bonds	2 months upto a maximum of 6 months	Fee of 0.5% to 1% on transaction value which may go upto 25 lakhs.	October 11, 2021 (ACD)	N.A.		
8.	Stock Holding Corporation of India Ltd.	Brokerage/Professional fee paid	Ongoing basis	AMC: Rs. 1200/- Transaction fee- 0.03% of transaction value plus applicable taxes		N.A.		
		Salaries paid to IFCI Factors for employee deputed by IFCI Factors	As per the agreed terms and conditions	On deputation from IFCI Factors Ltd.	Ratified by ACD on 23.05.2022 for the quarter ended March 31, 2022.	N.A.		

Sd/-V. Anish Babu **Managing Director**

DIN: 02830575

Sd/-**Sunil Kumar Bansal Nominee Director** DIN: 06922373



ANNEXURE III

ANNUAL REPORT ON CORPORATE SOCIAL RESPONSIBILITY ACTIVITIES

(Pursuant to the Companies (Corporate Social Responsibility) Rules, 2014)

- 1. Brief outline on the Company's CSR policy of the Company, including overview of projects or programs undertaken.
 - In alignment with the vision of the company, IFCI Venture, through its CSR initiatives will continue to enhance value creation in the society and in the community in which it operates, through its services, conduct and initiatives, so as to promote sustained growth for the society and community, in fulfillment of its role as a Socially Responsible Corporate, with environmental concern.
 - The main objectives of CSR Policy are:
 - i) To directly or indirectly take up programs that benefit the communities in and around its workplace and results, over a period of time, in enhancing the quality of life and economic well-being of the local populace.
 - ii) To generate through its CSR initiatives, a community goodwill for IFCI Venture and help reinforce a positive & socially responsible image of IFCI Venture as a corporate entity and as a good Corporate Citizen.
 - iii) Ensure commitment at all levels in the organization, to operate its business in an economically, socially and environmentally sustainable manner, while recognizing the interest of all its stakeholders.
 - The terms of reference of the CSR Committee is as under:
 - To formulate and recommend to the Board, a Corporate Social Responsibility Policy which shall indicate the activities to be undertaken by the company as specified in Schedule VII of Companies Act, 2013;
 - ii) To recommend the amount of expenditure to be incurred on the activities referred to in clause (i) above:
 - iii) To formulate and recommend to the Board, an annual action plan in pursuance of its CSR Policy;
 - iv) To monitor the Corporate Social Responsibility Policy of the company from time to time.
- 2. Composition of the CSR Committee
 - CSR Committee of Directors consisted of following members as on March 31, 2022:
 - i. Ms. Anjali Kaushik, Non-Executive Director as Chairperson;
 - ii. Mr. Shivendra Tomar, Managing Director as Member. (ceased to be member w.e.f 04.04.2022)
 - iii. Mr. Ravindra Nath, Non-Executive Director as Member;
- **3.** Web-Link where Composition of CSR Committee, CSR Policy and CSR Projects approved by the Board are disclosed on the website of the Company.
 - The weblink is: https://www.ifciventure.com/pdf/csr-policy.pdf
- **4.** Details of Impact Assessment of CSR Projects carried out in pursuance of sub-rule (3) of Rule 8 of the Companies (Corporate Social Responsibility Policy) Rules, 2014: N.A.
- **5.** Details of the amount available for set off in pursuance of sub-rule (3) of rule 7 of the Companies (Corporate Social Responsibility Policy) Rules, 2014 and amount required for set off for the Financial Year, if any: NIL
- **6.** Average Net Profit of the company for last 3 financial years
 - Average Net Profit/(Loss): Rs.(9,71,86,665.07/-).



- 7. a) Two percent of average net profit of the company as per section 135(5): Rs (19,43,733.3)/- i.e NIL.
 - b) Surplus arising out of the CSR projects or programmes or activities of the previous financial years: Nil
 - c) Amount required to be set off for the financial year, if any: NIL
 - d) Total CSR obligation for the financial year (7a+7b-7c): Rs (19,43,733.3)/- i.e NIL
- **8.** a) CSR amount spent or unspent for the financial year: N.A.

Total Amount Spent for the Financial Year	Amount Unspent (in Rs): NIL						
	Total Amount tran	Amount transferred to any fund specified under Schedule VII as per second proviso to Section 135(5)					
	Amount (in Rs)	Name of Fund	Amount	Date of Transfer			

b) Details of CSR amount spent against ongoing projects for the financial year:

Name of the Project	Item from the list of activities in Schedule VII to the Act	Local area (Yes/ No)	Location of the project	Project duration	Amount allocated for the project (in Rs)*	Amount Spent in the current financial Year (in Rs)	Amount Transferred to Unspent CSR Account for the project as per Section 135(6) (in Rs)	Mode of Implementation Direct (Yes/No)	Mode of Imp through Agency
NIL									

c) Details of CSR amount spent against other than ongoing projects for the financial year:

S.No	Name of the Project	Item from the list of activities in schedule VII to the Act	Local area (Yes/ No)		ation project	Amount spent for the project (in Rs)	Mode of Implementation– Direct (Yes/No)	Mode of Imp through Agency		
				State	District			Name: CSR Reg No.		
	NIL									

- d) Amount spent in Administrative Overheads: NIL
- e) Amount spent on Impact Assessment, if applicable: NIL
- f) Total amount spent for the financial year (8b+8c+8d+8e): NIL/-
- g) Excess amount for set off, if any: NIL

S.No	Particulars	Amount (in Rs)
(i)	Two percent of average net profit of the Company as per Section 135(5)	
(ii)	Total amount spent for the financial year	
(iii)	Excess amount spent for the financial year [(ii)-(i)]	NIL
(iv)	Surplus arising out of the CSR projects or programmes or activities of the previous financial years, if any	
(v)	Amount available for set off in succeeding financial years [(iii)-(iv)]	



9. a) Details of Unspent CSR amount for the preceding three financial years:

S.No	Preceding Financial Year	Amount transferred to Unspent CSR Account under Section 135(6) (in Rs)	Amount spent in the reporting Financial Year (in Rs)	Amount transferred to any fund specified under Schedule VII as per Section 135(6), if any		Amount Remaining to be spent in succeeding financial years (in Rs)	
				Name of the Fund	Amount (in Rs)	Date of transfer	
1.	2019-20*	1,72,015	10,61,685	Nil			1,72,015/-
2.	2018-19*	1,97,000	69,38,000 (18-19,19-20 & 20-21)	Nil		1,97,000/-	
3.	2019-20	18,00,000	58,24,000 (2018-19 & 2020-21	Nil		7,00,000/-	

^{*}No amount was spent from serial no. 1 & 2 in the F.Y. 2021-22.

(b) Details of CSR amount spent in the financial year for ongoing projects of the preceding financial year(s):

S.N	Project ID	Name of the Project	Financial Year in which the project was commenced	Project duration	Total amount allocated for the project (in ₹)	Amount spent on the project in the reporting Financial Year (in ₹)	Cumulative amount spent at the end of reporting Financial Year (in ₹)	Status of the project- Completed/ Ongoing
2.	NA	Implementation of Digital Classrooms in 6 schools in Vizag and Srikakulam district of AP by Sri Gurudeva Charitable Trust in association with Next Edu India Pvt Ltd	2019-20		16,50,000	11,00,000	16,50,000	Completed

- 10. Creation or Acquisition of Capital Asset, furnish the details relating to the Asset so created or acquired through CSR spent in the Financial Year (Asset-Wise Details)
 - a) Date of creation or acquisition of the capital asset(s).: NIL
 - b) Amount of CSR spent for creation or acquisition of capital asset.: NIL
 - c) Details of the entity or public authority or beneficiary under whose name such capital asset is registered, their address etc.: NIL
 - d) Provide details of the capital asset(s) created or acquired (including complete address and location of the capital asset).: NIL
- 11. Reasons for not spending two per cent of the average net profit of the last three financial years or any part thereof: N.A.

Sd/-V. Anish Babu Managing Director DIN: 02830575 Sd/-Anjali Kaushik Chairperson of CSR Committee DIN:08128096

[^] The aforesaid amount is on account of unutilized fund carried forward to the CSR budget of F.Y. 2019-2020 in respect of project allocated during 2017-18.



ANNEXURE-IV

Form No. MR-3 SECRETARIAL AUDIT REPORT

For The Financial Year Ended 31st March, 2022

[Pursuant to section 204(1) of the Companies Act, 2013 and Rule No. 9 of the Companies (Appointment and Remuneration of Managerial Personnel) Rules, 2014]

То

The Members

IFCI Venture Capital Funds Limited

CIN: U65993DL1988GOI030284 IFCI Tower, 61, Nehru Place,

New Delhi - 110019

We have conducted the Secretarial Audit of the compliance of applicable statutory provisions and adherence to good corporate practices by IFCI Venture Capital Funds Limited (CIN: U65993DL1988GOI030284) (herein after called "the Company"). Secretarial Audit was conducted in a manner that provided us a reasonable basis for evaluating the corporate conducts/statutory compliances and expressing our opinion thereon.

Based on my/our verification of the IFCI Venture Capital Funds Limited books, papers, minute books, forms and returns filed and other records maintained by the company and also the information provided by the Company, its officers, agents and authorized representatives during the conduct of secretarial audit, the explanations and clarifications provided to us and the representations made by the Management. We hereby report that in our opinion, the company has, during the audit period covering the financial year ended on 31st March, 2022 generally complied with the statutory provisions listed hereunder and also that the Company has proper Board-processes and compliance-mechanism in place to the extent, in the manner and subject to the reporting made hereinafter:

We have examined the books, papers, minute books, forms and returns filed and other records maintained by the Company for the financial year ended on 31st March, 2022 according to the provisions of:

- (i) The Companies Act, 2013 (the Act) and the rules made there under as amended from time to time;
- (ii) The Securities Contract (Regulation) Act, 1956 ('SCRA') and the rules made there under;
- (iii) The Depositories Act, 1956 and the regulations and Bye-laws framed there under;
- (iv) Foreign Exchange Management Act, 1999 (FEMA) and the rules and regulations made there under to the extent of the Foreign Direct Investment, Overseas Direct Investment and External Commercial Borrowings;
- (v) The following Regulations and Guidelines prescribed under the Securities and Exchange Board of India Act, 1992 ('SEBI Act'):-
- a. The Securities and Exchange Board of India (Substantial Acquisition of Shares and Takeovers) Regulations, 2011; [Not applicable to the Company during the audit period].
- b. The Securities and Exchange Board of India (Prohibition of Insider Trading) Regulations, 2015;
- c. The Securities and Exchange Board of India (Issue of Capital and Disclosure Requirements) Regulations, 2009; [Not applicable to the Company during the audit period].
- d. The Securities and Exchange Board of India (Share Based Employee Benefits) Regulations, 2014; [Not applicable to the Company during the audit period]
- e. The Securities and Exchange Board of India (Issue and Listing of Debt Securities), Regulations, 2008;



- f. The Securities and Exchange Board of India (Registrars to an Issue and Share Transfer Agents) Regulations, 1993 regarding the Companies Act and dealings with the client; [Not applicable as the Company is not registered as Registrar to issue and Share Transfer Agent during the financial year under review].
- g. The Securities and Exchange Board of India (Delisting of Equity Shares) Regulations, 2009; [Not applicable as the Company has not listed its equity shares on any stock exchange]. and
- h. The Securities and Exchange Board of India (Buy Back of Securities) Regulations, 1998; [Not applicable as the Company has not bought back/proposed to buy back any of its securities during the financial year under review].
- (vi) The company has complied with other Laws as applicable to the Industry as per the undertaking given by the company:
 - 1. The Reserve Bank of India Act, 1934;
 - 2. The Employee's Provident Fund and Miscellaneous Provisions Act, 1952;
 - Payment of Gratuity Act, 1972;

We have also examined compliance with the applicable clauses of the following:

- (i) Secretarial Standards issued by the Institute of Company Secretaries of India.
- (ii) The Listing Agreements entered into by the Company with the Bombay Stock Exchange and SEBI (Listing Obligations and Disclosure Requirements) Regulations, 2015.
 - During the period under review the Company has complied with the provisions of the Act, Rules, Regulations, Guidelines, Standards, etc. mentioned above subject to the following observations:-
- i. As per Section 149(4) of the Companies Act, 2013 read with Rule 4(1) of the Companies (Appointment and Qualification of Directors) Rules, 2014 the company shall have at least two directors as Independent Directors, however the Company has not complied the provisions of the said section and rule as the Company is not having any Independent Director on the Board;
- ii. The composition of the Board of Directors, CSR Committee, Audit committee and Nomination and Remuneration Committee are not as per the provisions of Section 149, Section 135, 177 and 178 of the Companies Act, 2013 w.r.t. appointment of Independent Directors;
- iii. As per Section 149(8) of the Companies Act, 2013 read with Schedule IV of the Companies Act, 2013 separate meeting of the Independent Directors was not convened for the period under review;
- iv. The Company is having approximately 96.34% Loan Amount as Substandard/NPA as on 31st March, 2022;
- v. In terms of the Master Directions Information Technology Framework for the NBFC Sector, 2017, the company is required to conduct Information System Audit in every one years. However the Company has not conducted the said audit during the financial year 2021-22;

In respect of other laws specifically applicable to the company, we have relied on information/data provided by the Company during the course of audit and reporting is limited to that extent.

We further report that

The Board of Directors of the Company is not duly constituted with proper balance of Independent Directors as per Section 149 of the Companies Act, 2013. The Changes in the Composition of the Board of Directors that took place during the period under review were carried out in Compliance with the provisions of the Act.

Adequate notice is given to all directors to schedule the Board Meetings, Agenda and detailed notes on agenda were



sent within prescribed time limit, and a system exists for seeking and obtaining further information and clarifications on the agenda items before the meeting and for meaningful participation at the meeting.

All the decisions of Board of Directors and Committee Meeting were carried unanimously.

We further report that there are adequate systems and processes in the company commensurate with size and operations of the company to monitor and ensure compliance with applicable laws, rules, regulations and guidelines.

We further report that during the audit period the following event has occurred which had a major bearing on the Company's Affair in pursuance of the laws, rules, regulations and standards etc:

• During the financial year, the company redeemed 10.75% secured redeemable non-convertible taxable bonds in the nature of debenture having due date on 24th January 2022 in aggregating of Rs. 64,56,72,500 (Principal as well as Interest Amount) was paid to the bondholders and subsequently satisfied the charge in the records of the Registrar of Companies of Rs. 100,00,00,000/-;

Sd/-Saurabh Agrawal Partner

(Saurabh Agrawal & Co.) FCS No.: 5430

C.P. No.: 4868

Place: New Delhi Date: 27/07/2022

UDIN: F005430D000697660



This report is to be read with our letter of even date which is annexed as 'ANNEXURE A' and forms an integral part of this report.

ANNEXURE-A

То

The Members

IFCI Venture Capital Fund Limited CIN: U65993DL1988GOI030284 IFCI Tower, 61 Nehru Place New Delhi – 110019

Our Secretarial Audit Report for the financial year 31st March, 2022 is to be read along with this letter.

> Management Responsibility

- 1. It is the responsibility of the management of the Company to maintain secretarial records, devise proper systems to ensure compliance with the provisions of all applicable laws and regulations and to ensure that the systems are adequate and operate effectively;
- Auditor's Responsibility
- 2. Our responsibility is to express an opinion on these secretarial records, standards and procedures followed by the Company with respect to secretarial compliances;
- 3. We believe that audit evidence and information obtained from the Company's management is adequate and appropriate for us to provide a basis for our opinion;
- 4. We have followed the audit practices and processes as were appropriate to obtain reasonable assurance about the correctness of the contents of the Secretarial records. The verification was done on test basis to ensure that correct facts are reflected in secretarial records. We believe that the processes and practices, we followed provide a reasonable basis for our opinion;
- 5. Wherever required we have obtained the management's representation about the Compliance of laws, rules and regulations and happening of events etc;

Disclaimer

- 6. The Secretarial Audit Report is neither an assurance as to the future viability of the Company nor of the efficacy or effectiveness with which the management has conducted the affairs of the Company;
- 7. We have not verified the correctness and appropriations of financial records and books of accounts of the Company.

Sd/-Saurabh Agrawal (Saurabh Agrawal & Co. Company Secretaries)

FCS No.: 5430

C.P. No.: 4868

UDIN: F005430D000697660

Place: New Delhi

Date: 27/07/2022



ADDENDUM

कार्यालय प्रधान निदेशक लेखापरीक्षा, उद्योग एवं कॉर्पोरेट कार्य ए.जी.सी.आर. भवन, आई.पी. एस्टेट, नई दिल्ली-110 002



OFFICE OF THE PRINCIPAL DIRECTOR OF AUDIT, INDUSTRY AND CORPORATE AFFAIRS A.G.C.R. BUILDING, I.P. ESTATE, NEW DELHI-110 002

संख्याः एएमजी-II/2(467)/आईऍफ़सीआई वेंचर कैपिटल फंड्स/वार्षिक खाता/(2020-21)/2022-23/360-61 दिनांकः । 5-09-2022

सेवा में

अध्यक्ष, आई एफ सी आई वैंचर कैपिटल फंड्स लिमिटेड दसवा तल, आई एफ सी आई टावर, नेहरू प्लेस, नई दिल्ली – 110019

विषय:

कंपनी अधिनियम 2013 की धारा 143(6) (b) के अंतर्गत 31 मार्च 2022 को समाप्त वर्ष के लिए आई एफ सी आई वैंचर कैपिटल फंड्स लिमिटेड के वार्षिक लेखों पर भारत के नियंत्रक एवं महालेखापरीक्षक की टिप्पणियाँ।

महोदय,

कंपनी अधिनियम 2013 की धारा 143(6) (b) के अंतर्गत 31 मार्च 2022 को समाप्त वर्ष के लिए लिए आई एफ सी आई वैंचर कैपिटल फंड्स लिमिटेड के वार्षिक लेखों पर उपरोक्त विषय संबंधित संलगन पत्र अग्रेषित है।

भवदीया,

रम्सः ए पुडी

(एस. आह्लादिनी पंडा) प्रधान निदेशक लेखा परीक्षा (उद्योग एवं कारपोरेट कार्य) नई दिल्ली

संलग्नक:- यथोपरि

1 6 SEP 2022



COMMENTS OF THE COMPTROLLER AND AUDITOR GENERAL OF INDIA UNDER SECTION 143(6) (b) OF THE COMPANIES ACT, 2013 ON THE FINANCIAL STATEMENTS OF IFCI VENTURE CAPITAL FUNDSLIMITED FOR THE YEAR ENDED 31 MARCH 2022

The preparation of financial statements of IFCI Venture Capital Funds Limited for the year ended 31 March 2022 in accordance with the financial reporting framework prescribed under the Companies Act, 2013 is the responsibility of the management of the Company. The Statutory Auditor appointed by the Comptroller and Auditor General of India under Section 139(5) of the Act is responsible for expressing opinion on the financial statements under Section 143 of the Act based on independent audit in accordance with the standards on auditing prescribed under Section 143(10) of the Act. This is stated to have been done by them vide their Revised Audit Report dated 01 September 2022 which supersedes their earlier Audit Report dated 23 May 2022.

I, on behalf of the Comptroller and Auditor General of India, have conducted a supplementary audit of the financial statements of IFCI Venture Capital Funds Limited for the year ended 31 March 2022 under Section 143(6)(a) of the Act. This supplementary audit has been carried out independently without access to the working papers of the Statutory Auditor and is limited primarily to inquiries of the Statutory Auditor and Company personnel and a selective examination of some of the accounting records. The Audit Report has been revised by the statutory auditor to give effect to twelve of my audit observations raised during supplementary audit.

In addition, I would like to highlight the following significant matters under Section 143(6)(b) of the Act which have come to my attention and which in my view are necessary for enabling a better understanding of the financial statements and the related audit report:

A. Comment on Profitability

A1 Balance Sheet
Assets
Financial Assets
Loans (Note 5) ₹ 85.06 crore

The above includes loan of ₹ 11.69 crore pertaining to Arcotech Limited. Loan was secured by way of pledge of 83,31,812 listed shares of borrower as on 31.03.2022. Loan account was declared NPA in December, 2018. The facility of trading in the shares of the Arcotech Ltd was discontinued with effect from August 31, 2021 by SEBI vide notice dated 16.08.2021. As the company does not have any alternate security to recover its dues from the borrower, the loan account of Arcotech Limited should have been treated as unsecured. As per the ECL model followed by the company, 100 per cent impairment loss allowance needs to be provided for loan accounts where company does not have any security to recover its dues from the borrower.



However, the company has made an impairment loss allowance of ₹ 11.01 crore only which has resulted in understatement of impairment loss allowance and loss for the year by ₹ 0.68 crore (₹ 11.69 crore - ₹ 11.01 crore) and overstatement of loan by same amount.

A2 Balance Sheet
Assets
Financial Assets
Investments (Note 6) ₹ 31.37 crore

The above includes investment of ₹ 3.25 crore in 42,00,000 unquoted equity of M/s Jangipur Bengal Mega Food Park Ltd. (investee) at the market rate of ₹ 7.73 per share, being the value calculated by Crest Valuation Services Private Limited (Valuer) as on 31 March 2022. For working out this figure, Valuer had considered amount of assets/liabilities of unaudited financial statement of the investee as on 24 February 2022.

Audit observed that the valuer considered revenue of \ge 1.21 crore instead of \ge 0.44 crore being the actual revenue as per the profit and loss statement of the investee as on 24 February 2022 and worked out value per share at \ge 7.73. Considering only this difference and taking rest other values to be the same as taken by the Valuer, fair value per share of investee should have been \ge 6.66 instead of \ge 7.73.

This has resulted in overstatement of investment and understatement of loss by $\stackrel{?}{\underset{?}{?}}$ 0.45 crore ($\stackrel{?}{\underset{?}{?}}$ 3.25 crore minus $\stackrel{?}{\underset{?}{?}}$ 2.801 crore).

For and on behalf of the Comptroller & Auditor General of India

(S. Ahlladini Panda) Principal Director of Audit (Industry & Corporate Affairs) New Delhi

Place: New Delhi Date: 15.09.2022

¹No. of Share * per share value i.e. 42,00,000 * 6.66 = Rs. 279.72 lakhs



Management reply on Comments of the Comptroller & Auditor General of India (C&AG):

S.No	Particulars	Management Replies
A1	Balance Sheet Assets Financial Assets Loans (Note 5) Rs.85.06 crore	The required provision in case of Arcotech Ltd., has since been created in June 2022 taking the shares value at NIL. It is also informed that the company has approached us for OTS which is under consideration.
A2	Balance Sheet Assets Financial Assets Investments (Note 6) Rs.31.37 crore	The valuation exercise is carried out independently and we relied on the valuation report. However, incorporation of detailed assumptions & methodology for valuation has been noted to be mentioned in the valuation report hereafter. Further, the company has now submitted the unaudited financial as on 31st March 2022 with revenue of Rs.1.68 crore at which the fair value works out to Rs.8.39 per share.



REPORT ON CORPORATE GOVERNANCE

1. COMPANY'S PHILOSOPHY

Corporate Governance implies an accurate, adequate and timely disclosure of relevant information. It includes the processes through which organizations objectives are set and pursued in the context of the social, regulatory and market environment. Efficient, transparent and impeccable Corporate Governance is vital for stability, profitability and desired growth of the business of any organization.

IFCI Venture Capital Funds Limited (IFCI Venture) has been adhering to Good Corporate Governance Principles and Practices to maintain a professional approach, transparency, accountability, all of which have enabled it to ensure equity in dealing with all the stakeholders, viz. Shareholders, Government institutions & departments, Regulatory bodies, Bankers, Employees, and others. It entails managing business in a manner that is accountable and responsible to the stakeholders.

2. BOARD OF DIRECTORS

A. Composition, Category and Attendance of the Board of Directors

As on March 31, 2022, the Board of the Company consists of 8 (eight) Directors, out of which 3 (three) Directors were the nominees of IFCI Ltd. (IFCI), the Holding Company consisting of a Non-Executive Chairman and a Managing Director. Remaining 5 (five) Directors were Non-Executive Directors appointed under the category of Non-Independent Directors.

The composition of the Board, number of Board Meetings held, attendance of the Directors at the Board Meetings, last Annual General Meeting and number of Directorship and Chairmanship/ Membership of the Committees in other Companies in respect of each Director for Financial Year 2021-2022 is given below:-

S. No.	Name of Director	Category	Attendance Partic		Attendance Particulars			Committee airmanship panies
			Mee durir	f Board etings ng the 2021-22	At AGM held on September 30, 2021	Other Directorship	Committee Membership	Committee Chairmanships
			Held	Attended				
1.	Mr. Manoj Mittal*	Nominee Director & Non-Executive Chairman	5	5	Attended	8	-	-
2.	Mr. Sunil Kumar Bansal	Nominee Director	6	6	Attended	5	2	-
3.	Mr. Shivendra Tomar	Managing Director	6	6	Attended	-	-	-
4.	Mr. Subhash C. Kalia**	Non-Executive Director	2	2	-	3	-	1
5.	Mr. Arvind Kumar Jain#	Non-Executive Director	4	4	-	7	1	3
6.	Ms. Anjali Kaushik	Non-Executive Director	6	6	Attended	-	-	-
7.	Mr. Ravindra Nath	Non-Executive Director	6	5	Attended	-	-	-



S. No.	Name of Director	Category	Attendance Parti		articulars	Membe	•	/ Committee airmanship panies
			Mee durir	f Board etings ng the 2021-22	At AGM held on September 30, 2021	Other Directorship	Committee Membership	Committee Chairmanships
			Held	Attended				
8.	Mr. Anil Kumar Bansal	Non-Executive Director	6	6	Attended	3	1	3
9.	Mr. Ajay Kumar Kapur##	Non-Executive Director	4	4	Attended	2	3	-

^{*} Mr. Manoj Mittal, appointed as Nominee Director and Non -Executive Chairman w.e.f. June 15, 2021

Notes:

- 1. Number of Meetings represents the Meetings held during the period in which the Director was Member of the Board.
- 2. In case of Director(s) retired/ resigned, the status of other Directorship and Committee Membership is on the basis of the last disclosure made by the Director(s).
- 3. The details of Committee Memberships/Chairmanship considered for the above purpose are Audit Committee and Stakeholders' Relationship Committee of all companies in which he/she is a Director.
- 4. None of the Directors are related to each other or to any Key Managerial Personnel of the Company.
- 5. None of the Directors hold any shares or convertible instruments of the Company.
- 6. None of the Directors held directorship in more than 10 Public Limited Companies.
- 7. None of the Directors on the Board are Members of more than 10 (ten) committees or Chairman of more than 5 (five) committees across all the companies in which he/ she is a Director.
- 8. Necessary disclosures regarding the positions in other public companies as on March 31, 2022 have been made by the Directors.

B. Number of Board Meetings held and dates:

During the Financial year 2021-22, the Board of Directors met 6 (six) times, the dates of the Meetings were June 08, 2021, August 02, 2021, September 21, 2021, October 14, 2021, October 28, 2021 and January 31, 2022.

3. AUDIT COMMITTEE

A. TERMS OF REFERENCE

The terms of reference of Audit Committee is (a) to examine the financial statement and the auditors' report thereon; (b) to approve or any subsequent modification of transactions of the company with related parties; (c) scrutiny of inter- corporate loans and investments; (d) valuation of undertakings or assets of the company, wherever it necessary; (e) to evaluate internal financial controls and risk management systems; (f) to monitor the end use of funds raised through public offers and related matters; (g) to review and monitor the auditor's independence and performance and effectiveness of audit process; and (h) to recommend for appointment, remuneration and terms of appointment of auditors of the company.

^{**}Mr. Subhash C. Kalia ceased to act as Non Executive Director w.e.f September 05, 2021.

[#] Mr. Arvind Kumar Jain, appointed as Non Executive Director w.e.f. September 10, 2021

^{##} Mr. Ajay Kumar Kapur, appointed as Non Executive Director w.e.f. September 10, 2021



B. COMPOSITION, MEETINGS AND ATTENDANCE OF THE COMMITTEE

The composition of the Audit Committee and attendance of Directors at the Meetings, during the F.Y. 2021-22 is shown below:

S.	Name of Member	Category	No. of Meetings	
No.	Name of Member	Category	Held	Attended
1.	Mr. Ravindra Nath (C)	Non-Executive Director	5	5
2.	Mr. Arvind Kumar Jain*	Non-Executive Director	2	2
3.	Mr. Subhash C. Kalia	Non-Executive Director	2	2
4.	Mr. Anil Kumar Bansal	Non-Executive Director	5	5

^{*} The Board re-constituted the Committee and introduced Mr. Arvind Kumar Jain in place of Mr. Subhash C. Kalia w.e.f October 14, 2021.

Note: Number of Meetings represents the Meetings held during the period in which the Director was Member of the committee. The composition of Audit Committee is not in compliance with the relevant provisions of the Companies Act, 2013 due to not having Independent Director on the Board of the Company.

The Statutory Auditors and other senior executives were invited to participate in the Meetings of the Audit Committee wherever necessary, as decided by the Committee. The Company Secretary acts as the secretary of the Audit Committee.

During the Financial year 2021-22, the Audit Committee met 5 (five) times, the dates of the Meetings were June 08, 2021, August 02, 2021, September 20, 2021, October 28, 2021 and January 31, 2022.

4. NOMINATION AND REMUNERATION COMMITTEE

A. TERMS OF REFERENCE

The terms of reference of Nomination and Remuneration Committee is identifying persons who are qualified to become directors and who may be appointed as Key Managerial Persons (KMP) as per criteria stipulated and recommending to the Board their appointment and removal, evaluating the performance of every director and to formulate the criteria for determining qualifications, positive attributes and independence of a Director/ KMP.

B. COMPOSITION, MEETINGS AND ATTENDANCE OF THE COMMITTEE

The composition of the Nomination and Remuneration Committee and attendance of Directors at the Meetings, during the F.Y. 2021-22, is shown below:

S.	Name of Member	Category	No. of Meetings	
No.	ivame of Member	Category	Held	Attended
1.	Mr. Ravindra Nath (C)	Non-Executive Director	2	2
2.	Ms. Anjali Kaushik	Non-Executive Director	2	2
3.	Mr. Subhash C. Kalia	Non-Executive Director	1	1
4.	Mr. Arvind Kumar Jain*	Non-Executive Director	1	1

^{*} The Board re-constituted the Committee and introduced Mr. Arvind Kumar Jain in place of Mr. Subhash C. Kalia w.e.f October 14, 2021.

Note: Number of Meetings represents the Meetings held during the period in which the Director was member of the committee. The composition of Nomination & Remuneration Committee is not in compliance with the relevant provisions of the Companies Act, 2013 as the Company is not having Independent Director on the Board of the Company.

During the Financial year 2021-22, the Nomination and Remuneration Committee of Directors met (two) times, the dates of the Meetings were June 08, 2021 and February 25, 2022.



5. EXECUTIVE COMMITTEE

A. TERMS OF REFERENCE

Executive Committee of Directors was constituted to consider matters such as corporate/ project loans proposals, one time settlement, restructuring of dues, etc. to enable the Board to oversee routine matters and concentrate on policy/ strategic issues including the matters which require approval of the Board.

B. COMPOSITION, MEETINGS AND ATTENDANCE OF THE COMMITTEE

The composition of the Executive Committee and attendance of Directors at the Meetings, during FY 2021-22, is shown below:

S.	Name of Manches	Catagory		/leetings
No.	Name of Member	Category	Held	Attended
1.	Mr. Ravindra Nath (C)	Non-Executive Director	1	1
2.	Mr. Shivendra Tomar	Managing Director	1	1
3.	Mr. Arvind Kumar Jain	Non-Executive Director	1	1
4.	Mr. Ajay Kumar Kapur	Non-Executive Director	1	1

^{*} The Board re-constituted the Committee and introduced Mr. Arvind Kumar Jain & Mr. Ajay Kumar Kapur in place of Mr. Subhash C. Kalia & Ms. Anjali Kaushik w.e.f October 14, 2021.

Note: The number of Meetings represents the Meetings held during the period in which the Director was a Member of the committee.

During the Financial Year 2021-22, the Executive Committee of Directors met once on February 25, 2022.

6. CORPORATE SOCIAL RESPONSIBILITY COMMITTEE

A. TERMS OF REFERENCE

The terms of reference of the Corporate Social Responsibility (CSR) Committee are to recommend the aggregate amount of expenditure to be incurred on the prescribed activities, to approve the CSR Activities involving the prescribed limit as approved by the Board and to monitor the Corporate Social Responsibility Policy of the Company, from time to time.

B. COMPOSITION, MEETINGS AND ATTENDANCE OF THE COMMITTEE

The composition of the Corporate Social Responsibility Committee and attendance of Directors at the Meetings, during the FY 2021-22, is shown below:

S.	Name of Member Category		No. of Meetings	
No.			Held	Attended
1.	Ms. Anjali Kaushik (C)	Non-Executive Director	1	1
2.	Mr. Shivendra Tomar	Managing Director	1	1
3.	Mr. Ravindra Nath	Non-Executive Director	1	1

Note: The number of Meeting represents the Meeting held during the period in which the Director was Member of the Committee. The composition of CSR Committee is not in compliance with the relevant provisions of the Companies Act, 2013 due to not having Independent Director on the Board of the Company.

During the Financial year 2021-22, the Corporate Social Responsibility (CSR) Committee of Directors met once on June 08, 2021.



7. E- GOVERNANCE COMMITTEE OF DIRECTORS

A. TERMS OF REFERENCE

The terms of reference of the E-Governance Committee (i) To guide Information Technology Department of the Company to develop and implement all IT policies and procedures, including those of network security and disaster recovery; (ii) To oversee streamlining operations of IT in the Company; (iii) To oversee the deployment of long-term strategic plans for acquiring and enabling efficient and cost-effective information processing and communication technologies; (iv) To review performance of IT System to determine upgrade requirements and maintenance required from time to time; (v) To review and make recommendations for the improvement of the IT infrastructure and IT systems of the Company; (vi) To oversee accusation, deployment, monitoring, maintenance, developmental and support of all hardware and software based on departments needs; (vii) To seek IT solutions that support business operations.

B. COMPOSITION, MEETINGS AND ATTENDANCE OF THE COMMITTEE

The composition of the E-Governance Committee of Directors and attendance of Directors at the Meetings, during the FY 2021-22, is shown below:

S.	Name of Member	Category	No. of Meetings	
No.	ivame of Member	Category	Held	Attended
1.	Ms. Anjali Kaushik (C)	Non-Executive Director	1	1
2.	Mr. Ajay Kumar Kapur*	Non-Executive Director	1	1
3.	Mr. Shivendra Tomar	Managing Director	1	1

^{*}The Board re-constituted the Committee and introduced Mr. Ajay Kumar Kapur in place of Mr. Subhash C. Kalia w.e.f October 14, 2021.

Note: The number of Meeting represents the Meeting held during the period in which the Director was Member of the Committee.

During the Financial year 2021-22, the E-Governance Committee of Directors met once on February 25, 2022.

8. RECOVERY AND NPA MANAGEMENT COMMITTEE

A. TERMS OF REFERENCE

The terms of reference of Recovery and NPA Management Committee is to have more effective control on the recovery of both Standard Accounts as well as NPA Accounts, to monitor the recovery efforts in all accounts and also to ensure that all accounts are properly identified for classification as NPA.

B. COMPOSITION, MEETINGS AND ATTENDANCE OF THE COMMITTEE

The composition of the Recovery and NPA Management Committee and attendance of Directors at the Meetings, during the FY 2021-22, is shown below:

S.	Name of Member Category		No. of Meetings	
No.	Name of Member	category	Held	Attended
1.	Mr. Sunil Kumar Bansal(C)	Non-Executive Director	1	1
2.	Mr. Subhash C. Kalia (C)*	Non-Executive Director	1	1
3.	Mr. Shivendra Tomar	Managing Director	2	2
4.	Mr. Anil Kumar Bansal*	Non-Executive Director	1	1
5.	Mr. Arvind Kumar Jain	Non-Executive Director	1	1

^{*} The Board re-constituted the Committee and introduced Mr. Sunil Kumar Bansal (C) in place of Mr. Subhash C. Kalia (C) and Mr. Arvind Kumar Jain in place of Mr. Anil Kumar Bansal w.e.f October 14, 2021.



Note: The number of Meetings represents the Meetings held during the period in which the Director was Member of the committee.

During the Financial year 2021-22, the Recovery and NPA Management Committee of Directors met 2 (two) times, the dates of the meetings were on August 26, 2021 and February 22, 2022.

9. RISK MANAGEMENT COMMITTEE

A. TERMS OF REFERENCE

A Risk Management Committee was constituted with a view to identify, evaluate and mitigate all internal and external risks associated with IFCI Venture Capital Funds Limited, from time to time.

B. COMPOSITION, MEETINGS AND ATTENDANCE OF THE COMMITTEE

The composition of the Risk Management Committee and attendance of Directors at the Meeting, during the FY 2021-22, is shown below:

S.	Name of Member	Category	No. of Meetings	
No.	Name of Member	Category	Held	Attended
1.	Mr. Anil Kumar Bansal (C)*	Non-Executive Director	1	1
2.	Mr. Ajay Kumar Kapur*	Non-Executive Director	1	1
3.	Mr. Shivendra Tomar	Managing Director	1	1

^{*} The Board re-constituted the Committee and introduced Mr. Anil Kumar Bansal (C) in place of Mr. Ravindra Nath (C) and Mr. Ajay Kumar Kapur in place of Mr. Subhash C. Kalia w.e.f October 14, 2021.

Note: The number of Meeting represents the Meeting held during the period in which the Director was Member of the committee.

During the Financial year 2021-22, the Risk Management Committee of Directors met once on February 22, 2022.

10. STAKEHOLDERS' RELATIONSHIP COMMITTEE

As the number of shareholders of the Company being nine including four shareholders representing beneficial interest of IFCI Ltd., Stakeholders' Relationship Committee is not required to be constituted in IFCI Venture. This is to confirm that no complaints/grievances were received from the Shareholders during the FY 2021-22.

11. GENERAL BODY MEETINGS

A. <u>Date, Venue and Time for the last three General Body Meetings:</u>

AGM Date	Venue	Time
24/09/2019	Board Room, IFCI Tower, 61 Nehru Place, New Delhi-110019	03.00 P.M.
30/09/2020	Board Room, IFCI Tower, 61 Nehru Place, New Delhi-110019	11:00 A.M.
30/09/2021	Board Room, IFCI Tower, 61 Nehru Place, New Delhi-110019	2:30 P.M.

B. <u>Details of Special Resolutions passed in the previous three Annual General Meetings:</u>

AGM DATE	As per Companies Act	Particulars of Special Resolution	
24/09/2019	24/09/2019 No special resolution was passed by the shareholders of IFCI Venture.		
30/09/2020	No special resolution was passed by the shareholders of IFCI Venture.		
30/09/2021 No special resolution was passed by the shareholders of IFCI Venture.		/enture.	



12. DISCLOSURES

(i) Remuneration to other Directors:-

(₹ in lakh)

SI. No.	Name of the Directors	Fee for attending Board/ Committee meetings	Conveyance Charges	Total
1.	Mr. Subhash C. Kalia	85000	-	85000
2.	Ms. Anjali Kaushik	161000	-	161000
3.	Mr. Ravindra Nath	202500	-	202500
4.	Mr. Anil Kumar Bansal	199000	-	199000
5.	Ajay Kumar Kapur	110000	-	110000
6.	Arvind Kumar Jain	134000	-	134000

^{*} No Commission was paid during the year.

(ii) Transaction with the related party during the period ended March 31, 2022:-

Nature of Relationship	Name of the Related Party
Holding Company	IFCI Ltd. (IFCI)
Key Managerial Personnel (S. No. i & ii on deputation	i) Shivendra Tomar (MD) (Till 04.04.2022)
from IFCI Ltd)	ii) V. Anish Babu (MD) (w.e.f 04.04.2022)
	iii) Mrs. Indu Gupta- (CFO)
	iv) Mr. Rachit Tandon- (CS)
Other subsidiaries of Holding company	IFCI Financial Services Ltd. (IFIN)
	IFIN Securities Finance Ltd. (ISFL)
	IFCI Factors Ltd. (IFL)
	Stock Holding Corporation of India Ltd.
	IFCI Social Foundation (Trust)

Type of Transaction –	Current Year	Previous Year
1. IFCI	(in lakh)	(in lakh)
Loan taken	-	-
Loan paid back	-	-
Interest on Loan Paid to IFCI	-	-
Rent & Maintenance paid to IFCI Ltd.(Exclusive of taxes and cess)	164.62	164.69
Salaries paid to IFCI for employees deputed by IFCI Ltd. including PLI	-	11.47
Paid towards other expenses to IFCI	1.57	1.89
Paid towards IT Services taken from IFCI.(Exclusive of taxes)	17.50	20.00
Interest Received and accrued on Bonds subscribed	194.73	190.69
Brokerage/ Professional fee paid-LOC	-	
2.IFCI Social Foundation – CSR contribution	-	-
3. IFCI Financial Services Ltd.	-	5.00
Brokerage/Professional fee paid	0.87	0.07
4.Stock Holding Corporation of India Ltd.		
Brokerage/Professional fee paid	0.12	0.21
5.Venture Capital Fund for Backward Classes		
Management Fee Received	55.90	53.89
6. IFCI Factors Ltd (IFL)	1.54	-



Balance Outstanding with the related party during the period: -

Outstanding Balances – IFCI	Current Year (in Lakhs)	Previous Year (in Lakhs)
Payable to IFCI towards salary of employees deputed by IFCI	-	-
Interest accrued on Bonds - IFCI Ltd.	898.22	735.12
Bonds Subscribed& outstanding	1000.00	1500.05
IT Services from IFCI	2.76	2.76
Management fee- VCFBC	-	-

The transactions entered with the related parties are at Arm's Length basis.

Except for the above, there were no significant related party transactions i.e. transactions material in nature with its Promoters/Promoter Group, Directors or the management, their subsidiaries or relatives etc. which holds 10% or more of shareholding in the listed entity that may potentially conflict with the interests of the Company at large.

- (iii) In view of the size and operations of IFCI Venture, the Company has adopted the Vigil Mechanism Policy, in line with the Companies Act, 2013.
- (iv) There were no penalties, strictures imposed by the stock exchange on the listed entity/its directors during the F.Y. 2021-22.
- (v) The company had complied with the mandatory requirement of SEBI (LODR) 2015 w.r.t compliances pertaining to the non-convertible securities.
- (vi) There were no instances where the Board of Directors has not accepted the recommendation of the Audit Committee of Directors.
- (vii) The total fees being paid to the Statutory Auditor for the F.Y. 2021-22 has being disclosed in the Financial Statements forming part of this Annual Report.
- (viii) The disclosure in respect to the Sexual Harassment of Women at Workplace has being disclosed in the Annual Report.
- (ix) There were no transaction w.r.t 'Loans and advances' where any of the directors are interested.
- (x) As IFCI Venture is not under obligation to comply with the mandatory clauses, the report is being prepared as a Good Corporate Governance Practice.

13. MEANS OF COMMUNICATION

The Annual Report and other statutory information are being sent to shareholders.

In compliance of the provisions of the Listing Agreement/Regulation of Debt Securities, the financial results of the company are generally published in Financial Express newspaper and uploaded on company website www.ifciventure.com.

14. GENERAL SHAREHOLDERS INFORMATION

As per the notice attached to this Annual Report, the Annual General Meeting of the Company will be held on (September 30, 2022).

- a) The Financial Year of IFCI Venture is from April 1, 2021 to March 31, 2022.
- b) Listing on Stock Exchanges and Listing Fees:

The Non Convertible Redeemable Bonds of the Company on private placement basis are listed on BSE Limited having address at P. J. Towers, Dalal Street, Mumbai 400 001. The Company had paid the listing fee to BSE Ltd for the F.Y. 2021-2022 within its due date.

No equity shares of the company are listed on any recognised stock exchange(s).



c) Rating assigned by credit ratings agencies and migration of ratings during the year:

Credit Rating Agency	31/03/2022	31/03/2021
CARE	CARE BB; Negative (Double B; Outlook; Negative)	CARE BB+ Stable (Double B Plus; Outlook Stable
Brickwork	BWR BB+/Stable (Reaffirmed) (Outlook revised to stable from negative)	BWR BB+ (Pronounced BWR Double B Plus) Outlook: Negative)

d) Shareholding Pattern as on March 31, 2022 and March 31, 2021 are given as under:-

	As on March 31, 2022 No. of shares (%)		As on March 31, 2021	
			No. of shares	(%)
IFCI Ltd.#	5,95,21,008#	98.60	5,95,21,008#	98.60
Other Body Corporates	8,50,000	1.40	8,50,000	1.40
Total	6,03,71,008	100.00	6,03,71,008	100.00

Includes four shares held by employees, for its beneficial interest, of IFCI, which are mentioned as below:-

NAME OF THE BENEFICIARY	NUMBER OF SHARES HELD	BENEFICIAL INTEREST WITH
Mr. Manish Kumar	1	IFCI LIMITED
Mr. Amit Kumar Sinha	1	IFCI LIMITED
Mr. Praveen Kumar Vishwakarma	1	IFCI LIMITED
Mr. Amit Joshi	1	IFCI LIMITED

e) Address of Registered Office for correspondence:

Name and Address: IFCI Venture Capital Funds Ltd.

16th Floor, IFCI Tower 61 Nehru Place New Delhi – 110 019.

Telephone: 41732525, 41732511 E-mail: cs@ifciventure.com Website: www.ifciventure.com

f) Registrar to the Issue:

Name and Address: MCS Share Transfer Agent Ltd.

F-65, 1st floor, Okhla Industrial Area,

Phase I, New Delhi-110020 Telephone: (011) 5140 6149 Fax No: (011) 5170 988 E-mail: admin@mcsdel.com

Place: New Delhi

Date: 04th August, 2022

Sd/-V. Anish Babu (Managing Director) DIN: 02830575



INDEPENDENT AUDITORS' REPORT

To
The Members of
IFCI VENTURE CAPITAL FUNDS LIMITED

Report on the audit of Ind AS Financial Statement

This revised Independent Auditor's Report is being issued in supersession of our earlier Independent Auditor's Report dated 23rd May 2022, at the instance of Comptroller and Auditor General (C&AG) of India. The revised report is issued in view of certain modification in Annexure 'B' –Statements on the matter Specified in directions issued by the Comptroller and Auditor General of India in accordance with Section 143(5) of the companies Act, 2013 as pointed out by C&AG of India in our earlier report, Annexure –A of Independent Auditors Report pertaining to the regulatory requirement of the auditor as required by the Companies (Auditor's Report) Order, 2020 (CARO) issued by the Central Government of India in terms of sub section (11) of section 143 of the Companies Act, 2013 and Report on Other Legal and Regulatory Requirements of Independent Auditor's Report. Further, we confirm that these changes do not effect true & fair view and our opinion as expressed earlier.

Opinion

We have audited the accompanying Ind AS financial statements of **IFCI VENTURE CAPITAL FUNDS LIMITED**("the Company"), which comprise the Balance Sheet as at March 31, 2022, the Statement of Profit and Loss (including other comprehensive income), the statement of changes in equity and the Cash Flow Statement for the year then ended, and notes to the Ind AS financial statements, including a summary of the significant accounting policies and other explanatory information (herein after referred to as "financial statements").

In our opinion and to the best of our information and according to the explanations given to us, the afore said financial statements give the information required by the Companies Act, 2013 ("Act") in the manner so required and give a true and fair view in conformity with the accounting principles generally accepted in India, of the state of affairs of the Company as at March 31, 2022, and loss and total comprehensive income, the changes in equity and its cash flows for the year then ended.

Basis for opinion

We conducted our audit in accordance with the Standards on Auditing (SAs) specified under section 143(10) of the Companies Act, 2013. Our responsibilities under those Standards are further described in the Auditor's Responsibilities for the Audit of the Financial Statements section of our report. We are independent of the Company in accordance with the Code of Ethics issued by the Institute of Chartered Accountants of India together with the ethical requirements that are relevant to our audit of the financial statements under the provisions of the Companies Act, 2013 and the Rules thereunder, and we have fulfilled our other ethical responsibilities in accordance with these requirements and the Code of Ethics. We believe that the audit evidence we have obtained is sufficient and appropriate to provide a basis for our opinion.

Information Other than the Financial Statements and Auditor's Report Thereon

The Company's Board of Directors is responsible for the other information. The other information comprises the information included in the Board's report, but does not include the financial statements and our auditor's report thereon.

Our opinion on the financial statements does not cover the other information and we do not express any form of assurance conclusion thereon. As the company has not prepared directors report at this stage hence we are unable to express our opinion whether the other information in board report is materially misstated or not.



In connection with our audit of the financial statements, our responsibility is to read the other information and, in doing so, consider whether the other information is materially inconsistent with the financial statements or our knowledge obtained in the audit or otherwise appears to be materially misstated. If, based on the work we have performed, we conclude that there is a material misstatement of this other information, we are required to report that fact. We have nothing to report in this regard.

Emphasis of Matter

- 01. "We draw attention to Note No. 1(6)(P) under accounting policies and Note No. 20, regarding change in accounting policy towards de-recognition of income on Stage-3 assets in the book of accounts with effect from 01st April 2021. Accordingly interest income is lower by Rs.1266.85 Lakh and Net Profit of the year is lower by Rs. 468.21 Lakhs (Net of ECL & Deferred Tax). However, amount mentioned in the notes, Income not recognized was Rs. 1289.58 lakh and impact on net profit of the year of Rs. 490.93 lakh may please be read as above. Our opinion is not modified in this matter."
- 02. The company has not been adjusting DTA/DTL on Income Tax losses/ gains since financial year 2019-2020. The net impact of the same was increase in profit by Rs. 34.82 lakh which has not been considered in the books of accounts. Our report is not qualified in this regard.

Other Matter

"The financial statements of the company for the year ended March 31, 2021, were audited by another firm of Chartered Accountants under the Companies Act 2013, who, vide there report 08th June 2021, expressed as unmodified opinion on those financial statements."

Responsibility of Management for the Financial Statements

The Company's Board of Directors is responsible for the matters stated in Section 134(5) of the Companies Act, 2013 ("the Act") with respect to the preparation of these financial statements that give a true and fair view of the financial position, financial performance total comprehensive income changes in equity and cash flows of the Company in accordance with the Indian Accounting Standards (Ind AS) specified under section 133 of the Act read with the Companies (Indian Accounting Standards) Rules, 2015, as amended, and other accounting principles generally accepted in India.

This responsibility also includes maintenance of adequate accounting records in accordance with the provisions of the Act for safeguarding of the assets of the Company and for preventing and detecting frauds and other irregularities; selection and application of appropriate accounting policies; making judgments and estimates that are reasonable and prudent; and design, implementation and maintenance of adequate internal financial controls, that were operating effectively for ensuring the accuracy and completeness of the accounting records, relevant to the preparation and presentation of Ind AS financial statements that give a true and fair view and are free from material misstatement, whether due to fraud or error.

In preparing the financial statements, management is responsible for assessing the Company's ability to continue as a going concern, disclosing, as applicable, matters related to going concern and using the going concern basis of accounting unless management either intends to liquidate the Company or to cease operations, or has no realistic alternative but to do so.

Those Board of Directors are also responsible for overseeing the Company's financial reporting process.

Auditor's Responsibility for the Audit of the Financial Statements

Our objectives are to obtain reasonable assurance about whether the financial statements as a whole are free from material misstatement, whether due to fraud or error, and to issue an auditor's report that includes our opinion. Reasonable assurance is a high level of assurance, but is not a guarantee that an audit conducted in accordance with



SAs will always detect a material misstatement when it exists. Misstatements can arise from fraud or error and are considered material if, individually or in the aggregate, they could reasonably be expected to influence the economic decisions of users taken on the basis of these financial statements.

As part of an audit in accordance with SAs, we exercise professional judgment and maintain professional skepticism throughout the audit. We also:

- Identify and assess the risks of material misstatement of the financial statements, whether due to fraud or error, design and perform audit procedures responsive to those risks, and obtain audit evidence that is sufficient and appropriate to provide a basis for our opinion. The risk of not detecting a material misstatement resulting from fraud is higher than for one resulting from error, as fraud may involve collusion, forgery, intentional omissions, misrepresentations, or the override of internal control.
- Obtain an understanding of internal control relevant to the audit in order to design audit procedures that are appropriate in the circumstances but not for the purpose of expressing an opinion on the operating effectiveness of the Company's internal controls.
- Evaluate the appropriateness of accounting policies used and the reasonableness of accounting estimates and related disclosures made by management.
- Conclude on the appropriateness of management's use of the going concern basis of accounting and, based on the audit evidence obtained, whether a material uncertainty exists related to events or conditions that may cast significant doubt on the Company's ability to continue as a going concern. If we conclude that a material uncertainty exists, we are required to draw attention in our auditor's report to the related disclosures in the financial statements or, if such disclosures are inadequate, to modify our opinion. Our conclusions are based on the audit evidence obtained up to the date of our auditor's report. However, future events or conditions may cause the Company to cease to continue as a going concern.
- Evaluate the overall presentation, structure and content of the financial statements, including the disclosures, and whether the financial statements represent the underlying transactions and events in a manner that achieves fair presentation.

Materiality is the magnitude of misstatements in the financial statements that, individually or in aggregate, makes it probable that the economic decisions of a reasonably knowledgeable user of the financial statements may be influenced. We consider quantitative materiality and qualitative factors in (i) planning the scope of our audit work and in evaluating the results of our work; and (ii) to evaluate the effect of any identified misstatements in the financial statements.

We communicate with those charged with governance regarding, among other matters, the planned scope and timing of the audit and significant audit findings, including any significant deficiencies in internal control that we identify during our audit.

We also provide those charged with governance with a statement that we have complied with relevant ethical requirements regarding independence, and to communicate with them all relationships and other matters that may reasonably be thought to bear on our independence, and where applicable, related safeguards.

Report on Other Legal and Regulatory Requirements

 As required by the Companies (Auditor's Report) Order, 2020 (the Order) issued by the central Government of India in terms of Section 143(11) of the Act, we give in the **Annexure "A"** a statement on the matters specified in paragraphs 3 and 4 of the Order;



- 2. As required by Section 143 (5) of the Act, we have considered the directions & sub-directions issued by the Comptroller & Auditor General of India. We give our report in the attached **Annexure "B"**.
- 3. As required by Section 143(3) of the Act, we report that:
- (a) We have sought and obtained all the information and explanations which to the best of our knowledge and belief were necessary for the purposes of our audit.
- (b) In our opinion, proper books of account as required by the law have been kept by the Company so far as it appears from our examination of those books.
- (c) The balance sheet, the statement of profit and loss (including other comprehensive income), the statement of changes in equity and the statement of cash flows dealt with by this Report are in agreement with the books of account.
- (d) In our opinion, the aforesaid financial statements comply with the Accounting Standards specified under Section 133 of the Act.
- (e) As per notification no. G.S.R 463(E) dated 05 June, 2015 issued by Ministry of Corporate Affairs, Section 164(2) of the Companies Act is not applicable to a Government Company. Thus, no reporting is made under this point.
- (f) Reporting on the adequacy of Internal Financial Controls with reference to financial statements of the Company and the operating effectiveness of such controls, under section 143(3)(i) of the Act, Refer to our Separate report in **Annexure "C."**
- (g) With respect to the other matters to be included in the Auditor's Report in accordance with the requirements of section 197(16) of the Act, as amended:
 - According to the information and explanations given to us and in terms of GSR 463 (E) dated June 05, 2015, issued by the Ministry of Corporate Affairs, the provisions of Section 197 pertaining to managerial remuneration do not apply to a government company. Accordingly, paragraph 3(xi) of the Order is not applicable
- (h) With respect to the other matters included in the Auditor's Report in accordance with Rule 11 of the Companies Act (Audit and Auditors) Rules, 2014 in our opinion and to the best of our information and according to the explanations given to us:
- (i) The Company does not have any pending litigations which would impact its financial position.
- (ii) The Company did not have any long-term contracts including derivatives contracts causing any material foreseeable losses.
- (iii) There were no amounts which were required to be transferred to the Investor Education and Protection Fund by the Company.
- (iv) (i) The management has represented that, to the best of it's knowledge and belief, other than as disclosed in the notes to the accounts, no funds have been advanced or loaned or invested (either from borrowed funds or share premium or any other sources or kind of funds) by the company to or in any other person(s) or entity(ies), including foreign entities ("Intermediaries"), with the understanding, whether recorded in writing or otherwise, that the Intermediary shall, whether, directly or indirectly lend or invest in other persons or entities identified in any manner whatsoever by or on behalf of the company ("Ultimate Beneficiaries") or provide any guarantee, security or the like on behalf of the Ultimate Beneficiaries;
 - (ii) The management has represented, that, to the best of it's knowledge and belief, other than as disclosed in the notes to the accounts, no funds have been received by the company from any person(s) or entity(ies), including foreign entities ("Funding Parties"), with the understanding, whether recorded in writing or

34th Annual Report



otherwise, that the company shall, whether, directly or indirectly, lend or invest in other persons or entities identified in any manner whatsoever by or on behalf of the Funding Party ("Ultimate Beneficiaries") or provide any guarantee, security or the like on behalf of the Ultimate Beneficiaries; and

- (iii) Based on audit procedures performed, nothing has come to our notice that has caused us to believe that the representations under sub-clause (i) and (ii) contain any material misstatement
- (v) The company has neither declared nor paid any dividend during the current period.
- (vi) As per the notification no. G.S.R. 235(E), Dated: 31.03.2022,the MCA has extended the implementation of audit trail software to a financial year commencing on or after April 1, 2023, earlier such provision was applicable from April 1, 2022. However, the Company has implemented audit trail features in its accounting software.

For M D Gujrati & Co, Chartered Accountants

FRN:- 005301N

Sd/-G L Agrawal

Partner

Membership No. 087454

UDIN: 22087454AOAFHN3565

Place: New Delhi

Date: 01 September 2022



ANNEXURE "A" TO THE INDEPENDENT AUDITORS REPORT

With reference to annexure referred to in paragraph 2 under 'Report on Other Legal and Regulatory Requirements' section of our report of even date for the year ended March 31, 2022 on the financial statements of IFCI VENTURE CAPITAL FUNDS LIMITED, we report that:

- (i) In respect of Property Plant and Equipment (PPE) and Intangible assets (IA):
 - a) The company has maintained proper records showing full particulars, including quantitative details and situation of PPE. According to the information and explanation given to us and the records examined by us, the Company does not own any intangible assets.
 - b) PPE were physically verified during the year by the Management in accordance with a regular programme of verification which, in our opinion, provides for physical verification of all the PPE at reasonable intervals. According to the information and explanation given to us, no material discrepancies were noticed on such verification.
 - c) According to the information and explanations given to us and the records examined by us, the company doesn't hold any immovable properties of land and buildings which are either freehold or leasehold as at the balance sheet date. Accordingly, reporting under clause (i) (c) of paragraph 3 of the Order is not applicable.
 - d) According to the information and explanation given to us and the records examined by us, the company has not revalued its property plant and equipment during the year. Accordingly, reporting under clause (i)(d) of the Order is not applicable.
 - e) According to the information and explanation given to us and the records examined by us, no any proceeding have been initiated or are pending against the company for holding any benami property under the Benami Transactions (prohibition) Act, 1988 and the rules made thereunder. Accordingly, reporting under clause (i)(e) of the Order is not applicable.
- (ii) In respect of Inventory:
 - a) As the company is engaged in providing of Services and does not have any inventory. Accordingly, reporting under clause (ii) of paragraph 3 of the Order is not applicable.
 - b) According to the information and explanation given to us and the records examined by us, the company has not been sanctioned any working capital loan. Accordingly, reporting under clause (ii)(b) of paragraph 3 of the Order is not applicable.
- (iii) a) According to the information and explanations given to us, the company has not granted any loan, secured or unsecured to companies, firm, limited liabilities partnerships or other parties covered in the register maintained under Section 189 of the Companies Act, 2013. Accordingly, reporting under clause (iii)(a) of paragraph 3 of the Order is not applicable.
 - b) The Company, being a Non-Banking Financial Company ('NBFC'), registered under provisions of RBI Act, 1934. In our opinion and according to the information and explanations given to us, the investments made, guarantees provided, security given and the terms and conditions of the grant of all loans and advances in the nature of loans and guarantees, provided during the year are, prima facie, not prejudicial to the Company's interest.
 - c) In our opinion and according to the information and explanations given to us, in respect of loans and advances in the nature of loans, the schedule of repayment of principal and payment of interest has been stipulated and in cases where repayment of principal and payment of interest is not received as stipulated,



the cognizance thereof is taken by the Company in course of its periodic regulatory reporting. Refer note 48B to the Financial Statements for summarized details of such loans.

- d) In our opinion and according to information and explanations given to us, there are loans which are overdue for more than a period of ninety days. Refer note 48B to the Financial Statements for the summarized details of such loans. According to the information and explanation made available to us, reasonable steps are taken by the Company for recovery thereof.
- e) Since the Company's principal business is to give loans. Accordingly, the provision of clause 3(iii)(e) of the Order is not applicable to it.
- (iv) In our opinion and according to the information and explanations provided to us, the Company has not granted any loans or provided any guarantees or security to the parties covered under Section 185 and 186 of the Act. Accordingly, reporting under clause (iv) of paragraph 3 of the Order is not applicable.
- (v) In our opinion and according to the information and explanation given to us, the Company has not accepted any deposits in contravention of the directives issued by the Reserve Bank of India and the provisions of sections 73 to 76 or any other relevant provisions of the Companies Act 2013 and the rules framed there under, where applicable, have been complied with. No order has been passed by the Company Law Board or National Company Law Tribunal or RBI or any court or any other tribunal
- (vi) According to the information and explanations given to us, the maintenance of cost records has not been specified by the Central Government under Section 148 (1) of the Companies Act, 2013 for the business activities carried out by the Company. Accordingly, reporting under clause (vi) of paragraph 3 of the Order is not applicable.
- (vii) According to the information and explanations given to us,
 - The Company has generally been regular in depositing undisputed statutory dues including goods and service tax, provident Fund, employee state insurance, income-tax, duties of custom, cess and other material statutory dues applicable to it with appropriate authorities. There were no undisputed amounts payable in respect of goods and service tax, provident Fund, employee state insurance, income-tax, duties of custom, cess and other material statutory dues in arrears as at March 31, 2022 for a period of more than six months.
 - b) There were no dues of goods and service tax, provident Fund, employee state insurance, income-tax, duties of custom, cess and other material statutory dues, which have not been deposited as at March 31, 2022 on account of any dispute from the date they became payable.
- (viii) In our opinion, according to the information and explanation given to us, there is no any unrecorded income surrendered or disclosed in the income tax assessment during the year. Accordingly, reporting under clause (viii) of paragraph 3 of the Order is not applicable.
- (ix) Reporting under this clause is below;
 - a) In our opinion and according to the information and explanations given to us, the Company has not defaulted in the repayment of loans or borrowings to banks.
 - b) According to the information and explanations given to us, the company is not declared willful defaulter by any bank or financial institution or any other lender.
 - c) According to the information and explanations given to us, the company has not taken any term loan during the year. Accordingly, reporting under clause (ix)(c) of paragraph 3 of the Order is not applicable.
 - d) According to the information and explanations given to us, the company has not raised any funds on short



term basis which have been utilized for long term purposes. Accordingly, reporting under clause (ix)(d) of paragraph 3 of the Order is not applicable.

- e) The company has associates, however, no funds were raised on short term basis which have been utilized for long term purposes. Accordingly, reporting under clause (ix)(e) of paragraph 3 of the Order is not applicable.
- f) According to the information and explanations given to us, the company has not raised any loans during the year on the pledge of securities held in its subsidiaries, associate, or joint ventures. Accordingly, reporting under clause (ix)(f) of paragraph 3 of the Order is not applicable

(x) Reporting under this clause is below;

- a) The Company has not raised monies by way of initial public offer or further public offer (including debt instruments) or term loans. Accordingly, reporting under clause (ix) (a) of paragraph 3 of the Order is not applicable.
- b) During the year, the Company has not made any preferential allotment or private placement of shares or fully or partly convertible debentures and hence reporting under clause (x)(b) of paragraph 3 of the Order is not applicable to the Company.
- (xi) a) To the best of our knowledge and according to the information and explanations given to us, no fraud by the Company and no material fraud on the Company has been noticed or reported during the year.
 - b) On the basis of information and explanations given to us, there were no frauds by the company or on the company by its employees or management which was identified during the course of audit. Accordingly, reporting under clause (xi)(b) of paragraph 3 of the Order is not applicable
 - c) On the basis of information and explanations given to us, no whistle-blower complaints were received during the year. Accordingly, reporting under clause (xi)(c) of paragraph 3 of the Order is not applicable.
- (xii) In our opinion, the Company is not a Nidhi company. Accordingly, reporting under sub clause (a), (b) and (c) of clause (xii) of paragraph 3 of the Order is not applicable.
- (xiii) The Company is a public company and hence the provisions of Section 177 of the Act are applicable to the Company. In our opinion and according to the information and explanations given to us, the Company is in compliance with Section 188 of the Act, where applicable, for all transactions with the related parties and the details of related party transactions have been disclosed in the financial statements as required by the applicable accounting standards.
- (xiv) (a) The company has an internal audit system commensurate with the size and nature of its business;
 - (b) The reports of the Internal Auditors for the period under audit were considered by the Statutory Auditor and no material discrepancies were noticed in the internal audit report.
- (xv) In our opinion and according to the information and explanations given to us, during the year the Company has not entered into any non-cash transactions with its directors or persons connected to its directors and hence provisions of Section 192 of the Act are not applicable.
- (xvi) Reporting under this clause is below;
 - a) The Company is required to be registered under section 45-IA of the Reserve Bank of India Act, 1934 and the company has obtained the registration certificate from RBI.
 - b) In our opinion and according to the information and explanations given to us, the company has conducted Non-Banking Financial or Housing Finance activities with a valid certificate of registration from the Reserve Bank of India (RBI) as per the RBI Act, 1934.

34th Annual Report



- c) In our opinion and according to the information and explanations given to us, the company is not a core Investment company as defined in the regulations made by the RBI. Accordingly, reporting under clause (xvi)(c) of paragraph 3 of the Order is not applicable.
- d) This report is issued for standalone Ind AS financial statement and this clause is applicable for reporting for Consolidated Ind AS Financial Statement. Accordingly reporting under clause (xvi) (d) of paragraph 3 of the Order is not applicable.
- (xvii) In our opinion and according to the information and explanations given to us, the company has Not incurred any cash losses during the financial in the immediately preceding financial year Accordingly, reporting under clause (xvii) of paragraph 3 of the Order is not applicable
- (xviii) In our opinion and according to the information and explanations given to us, there is no resignation of statutory auditors during the year. Accordingly, reporting under clause (xviii) of paragraph 3 of the Order is not applicable.
- (xix) According to the information and explanations given to us and on the basis of financial ratios, ageing and expected dates of realization of financial assets and payment of financial liabilities, other information accompanying the financial statements, our knowledge of the Board of directors and management plans and based on our examination of the evidence supporting the assumptions, nothing has come to our attention, which causes us to believe that any material uncertainty exists as on the date of the audit report that company is not capable of meeting its liabilities existing at the date of balance sheet as and when they fall due within a period of one year from the balance sheet date. We, however, state that this is not an assurance as to the future viability of the company. We further state that our reporting based on the facts up to the date of the audit report and we neither give any guarantee nor any assurance that all liabilities falling due within a period of one year from the balance sheet date, will get discharged by the company as and when they fall due.
- (xx) In our opinion and according to the information and explanations given to us, the company has not any unspent Corporate Social Responsibility (CSR) amount. Accordingly, reporting under clause (xx) of paragraph 3 of the Order is not applicable.
- (xxi) The Company has no subsidiary hence preparation of consolidated financial statement is not applicable to the company. Accordingly, reporting under clause (xxi) of paragraph 3 of the Order is not applicable.

For M D Gujrati & Co.

Chartered Accountants

Firm's Registration No.: 005301N

Sd/-

G L Agrawal

Partner

Membership No. 087454

Place: New Delhi

Date: 01 September 2022



ANNEXURE "B" TO THE INDEPENDENT AUDITORS' REPORT

Statements on the matters Specified in directions issued by the Comptroller and Auditor General of India in accordance with Section 143(5) of the Companies Act, 2013

(Referred to in paragraph 2 of Report on Other Legal and Regulatory Requirements of our report of even date of standalone financial statements)

S. No.	Directions	Auditors' Comment
1	Whether the company has system in place to process all the accounting transactions through IT system? If yes, the implications of processing of accounting transactions outside IT system on the integrity of the accounts along with the financial implications, if any, may be stated.	
2	Whether there is any restructuring of an existing loan or cases of waiver/write off of debts/loans/ interest etc. made by a lender to the company due to the company's inability to repay the loan? If yes, the financial impact may be stated. Whether such cases are properly accounted for? (In case, lender is a government company, then this direction is also applicable for statutory auditor of Lender Company).	year; hence there is no restructuring of loans during the year under audit. There are no cases of waiver/write off debts/loans/interest etc. made by a lender to the Company (i.e. IFCI Venture Capital Funds Limited) due to the
3	Whether funds (grants/subsidy etc.) received/receivable for specific schemes from Central /State Government or its agencies were properly accounted for/utilized as per its term and conditions? List the cases of deviation	According to the information and explanations provided to us by the Company: The Company has not received any
4	Investments:	
5	Loans:	
	In respect of provisioning requirement of all restructured, rescheduled, renegotiated loan-whether a system of periodical assessment of realisable value of securities available against all such loans is in place and adequate provision has been created during the year? Any deficiencies in this regard, if any, may be suitably commented upon along with financial impact	Also, provision in the form of Expected Credit Loss as mandated by Indian Accounting Standards has been

For M D Gujrati & Co.

Chartered Accountants

Firm's Registration No.: 005301N

Sd/-**G L Agrawal**

Partner

Membership No. 087454

Place: New Delhi

Date: 01 September 2022



ANNEXURE "C" TO THE INDEPENDENT AUDITORS' REPORT

Report on the Internal Financial Controls Over Financial Reporting under Clause (f) of Sub-section 3 of Section143 of the Companies Act, 2013 ("the Act")

We have audited the internal financial controls over financial reporting of IFCI VENTURE CAPITAL FUNDS LIMITED as of March 31, 2022 in conjunction with our audit of the standalone financial statements of the Company for the year ended on that date.

Management's Responsibility for Internal Financial Controls

The Board of Directors of the Company is responsible for establishing and maintaining internal financial controls based on the internal control over financial reporting criteria established by the Company considering the essential components of internal control stated in the Guidance Note on Audit of Internal Financial Controls Over Financial Reporting issued by the Institute of Chartered Accountants of India. These responsibilities include the design, implementation and maintenance of adequate internal financial controls that were operating effectively for ensuring the orderly and efficient conduct of its business, including adherence to respective company's policies, the safeguarding of its assets, the prevention and detection of frauds and errors, the accuracy and completeness of the accounting records, and the timely preparation of reliable financial information, as required under the Companies Act, 2013.

Auditor's Responsibility

Our responsibility is to express an opinion on the internal financial controls over financial reporting of the Company based on our audit.

We conducted our audit in accordance with the Guidance Note on Audit of Internal Financial Controls Over Financial Reporting (the "Guidance Note") issued by the Institute of Chartered Accountants of India and the Standards on Auditing prescribed under Section 143(10) of the Companies Act, 2013, to the extent applicable to an audit of internal financial controls.

Those Standards and the Guidance Note require that we comply with ethical requirements and plan and perform the audit to obtain reasonable assurance about whether adequate internal financial controls over financial reporting was established and maintained and if such controls operated effectively in all material respects.

Our audit involves performing procedures to obtain audit evidence about the adequacy of the internal financial controls system over financial reporting and their operating effectiveness.

Our audit of internal financial controls over financial reporting included obtaining an understanding of internal financial controls over financial reporting, assessing the risk that a material weakness exists, and testing and evaluating the design and operating effectiveness of internal control based on the assessed risk. The procedures selected depend on the auditor's judgement, including the assessment of the risks of material misstatement of the financial statements, whether due to fraud or error.

We believe that the audit evidence we have obtained, is sufficient and appropriate to provide a basis for our auditopinion on the internal financial controls system over financial reporting of the Company.

Meaning of Internal Financial Controls Over Financial Reporting

A company's internal financial control over financial reporting is a process designed to provide reasonable assurance regarding the reliability of financial reporting and the preparation of financial statements for external purposes in accordance with generally accepted accounting principles.

A company's internal financial control over financial reporting includes those policies and procedures that:

1. pertain to the maintenance of records that, in reasonable detail, accurately and fairly reflect the transactions and dispositions of the assets of the company;

34th Annual Report



- provide reasonable assurance that transactions are recorded as necessary to permit preparation of financial statements in accordance with generally accepted accounting principles, and that receipts and expenditures of the company are being made only in accordance with authorizations of management and directors of the company; and
- 3. provide reasonable assurance regarding prevention or timely detection of unauthorized acquisition, use, or disposition of the company's assets that could have a material effect on the financial statements.

Limitations of Internal Financial Controls Over Financial Reporting

Because of the inherent limitations of internal financial controls over financial reporting, including the possibility of collusion or improper management override of controls, material misstatements due to error or fraud may occur and not be detected. Also, projections of any evaluation of the internal financial controls over financial reporting to future periods are subject to the risk that the internal financial control over financial reporting may become inadequate because of changes in conditions, or that the degree of compliance with the policies or procedures may deteriorate.

Opinion

In our opinion, to the best of our information and according to the explanations given to us, the Company has, in all material respects, an adequate internal financial controls system over financial reporting and such internal financial controls over financial reporting were operating effectively as at March 31, 2022, based on the internal control over financial reporting criteria established by the Company considering the essential components of internal control stated in the Guidance Note on Audit of Internal Financial Controls Over Financial Reporting issued by the Institute of Chartered Accountants of India.

For **M D Gujrati & Co.** Chartered Accountants Firm's Registration No.: 005301N

G L Agrawal
Partner

Sd/-

Membership No. 087454

Place: New Delhi

Date: 01 September 2022



CIN: U65993DL1988GOI030284 **BALANCE SHEET AS AT 31st MARCH, 2022**

(₹ in lakh) **PARTICULARS** Note No. As at As at 31st March, 2022 31st March, 2021

	ASSETS			
(1)	Financial Assets			
	(a) Cash and Cash Equivalents	2	11.44	249.54
	(b) Bank Balances other than (a) above	3	442.59	3,316.77
	(c) Receivables	4		
	(I) Trade Receivables		12.43	7.26
	(II) Other Receivables		22.74	11.65
	(d) Loans	5	8,506.02	11,306.56
	(e) Investments	6	3,136.71	3,855.00
	(f) Other Financial Assets	7	8.01	10.05
			12,139.94	18,756.84
2)	Non Financial Assets			
(a)	Current tax assets (Net)	8	606.32	455.84
(b)	Deferred tax assets (Net)	9	4,863.39	4,700.75
c)	Property, plant and equipment	10	17.54	17.37
(d)	Other Intangible assets	11	0.00	0.00
e)	Other non-financial assets	12	2.31	3.30
			5,489.57	5,177.26
	Assets classified as held for sale	13	750.00	750.00
	Total Assets		18,379.50	24,684.10
	LIABILITIES AND EQUITY			
	LIABILITIES			
1)	Financial Liabilities			
	(a) Payables	14		
	(I) Trade Payables		-	-
	(i) Total outstanding dues of MSME		-	-
	(ii) Total outstanding dues of creditors			
	other than MSME		-	-
	(II) Other Payables			
	(i) Total outstanding dues of MSME		-	-
	(ii) Total outstanding dues of creditors			
	other than MSME		25.25	24.68
	(b) Debt Securities	15	1,305.20	7,246.10
	(c) Borrowings (Other than Debt securities)		-	-
			1,330.45	7,270.79
2)	Non Financial Liabilities			
	(a) Current Tax Liabilities (Net)		-	-
	(b) Provisions	16	358.54	447.18
	(c) Deferred tax liabilities (Net)			-
	(d) Other non-financial Liabilities	17	16.30	9.25
			374.84	456.42
	Total Liabilities		1,705.29	7,727.21
3)	Equity			
	(a) Equity share capital	18	6,037.10	6,037.10
	(b) Other equity	19	10,637.11	10,919.79
	Transfer to		1007401	1005000

Notes 1 to 48 form an integral part of financial statements

As per our report of even date attached

Total Liabilities and Equity

For M D Gujrati & Co. **Chartered Accountants** FRN: 005301N

Total Equity

Sd/-G L Agrawal Partner M. No. 087454

Place : New Delhi Date: 23 May 2022

Sd/-Manoj Mittal Chairman (DIN:01400076)

16,674.21

18,379.50

Sd/-Indu Gupta **Chief Financial Officer**

Sd/-**Rachit Tandon Company Secretary**

16,956.89

24,684.10



CIN: U65993DL1988GOI030284

STATEMENT OF PROFIT AND LOSS FOR THE YEAR ENDED 31st MARCH, 2022

	PARTICULARS	Note No.	For the year ended March 31, 2022	(₹ in lakh For the year ended March 31, 2021
	Revenue From Operations		Warch 31, 2022	March 31, 2021
	(i) Interest Income	20	548.64	2,192.53
	(ii) Dividend Income	21	3.50	1.63
		22	989.48	930.24
	(iii) Fees Income	23		
	(iv) Net Gain on Fair Value Changes	23	411.64	459.78
A.	Total Revenue from Operations Other Income	24	1,953.26	3,584.17
B.		24	107.40	21.56
С.	Total Income (A+B)		2,060.66	3,605.73
	Expenses	25	C40.21	040.20
	(i) Finance costs	25	648.31	940.39
	(ii) Net loss on fair value changes	26	455.06	-
	(iii) Employee Benefit expenses	27	455.96	399.34
	(iv) Impairment on financial instruments	28	1,073.59	753.55
	(v) Depreciation, amortization and impairment	9,10	8.25	7.01
	(vi) Other expenses	29	340.05	1,228.37
Э.	Total Expenses		2,526.16	3,328.66
	Profit / (loss) before exceptional items and tax (C-D)		(465.50)	277.07
	Exceptional Items			-
3.	Profit / (loss) before tax (E-F)		(465.50)	277.07
┨.	Tax Expense:			
	1. Current Tax		7.80	76.49
	2. Earlier Year		-	13.58
	3. MAT Credit entitilement		(7.80)	
	4. Deferred Tax		(168.26)	(60.47)
	Profit / (loss) for the period from continuing operation	s (After Tax) (G-H)	(297.25)	247.48
	Profit / (loss) for the period from discontinuing operation	ions (After Tax)		-
ζ.	Profit/(loss) for the period (I+J)		(297.25)	247.48
	Other comprehensive Income			
	(A) (i) Items that will not be reclassified to profit or (loss))-		
	Remeasurement of the net defined benefit Plans		20.19	14.79
	(ii) Income tax relating to items that will not be reclass	ssified to profit or loss	5.62	4.12
		Subtotal (A)	14.57	10.68
	(B) (i) Items that will be reclassified to profit or loss			-
	(ii) Income tax relating to items that will be reclassifie	ed to profit or loss		-
		Subtotal (B)	-	-
	Other Comprehensive Income (A+B)		14.57	10.68
VI.	Total Comprehensive Income for the period (K+L) (Com		(202.60)	259.16
NI.	Profit (Loss) and other Comprehensive Income for the	periou)	(282.68)	258.16
۷.	Earnings per equity share (for continuing operations)	A1	(0.47)	0.42
	Basic (Rs.)	41	(0.47)	0.43
	Diluted (Rs.)	41	(0.47)	0.43

Notes 1 to 48 form an integral part of financial statements

As per our report of even date attached

For M D Gujrati & Co. Chartered Accountants FRN: 005301N

Sd/-G L Agrawal Partner M. No. 087454

Place : New Delhi Date : 23 May 2022 Sd/-Manoj Mittal Chairman (DIN:01400076)

Sd/-Indu Gupta Chief Financial Officer Sd/-Rachit Tandon Company Secretary



CIN: U65993DL1988GOI030284

		(₹ in lak
PARTICULARS	Year ended	Year ended
	March 31, 2022	March 31, 2021
CASH FLOWS FROM OPERATING ACTIVITIES		
Net profit / (loss) before tax and extraordinary items	(465.50)	277.07
Adjustments for:		
Remeasurement of the net defined benfit plans	20.19	14.79
Provision for employee benefits (net) and other	(88.64)	87.87
Impairment on financial instruments	1,073.59	753.55
Depreciation and amortisation expenses	8.25	7.01
Net (gain) / loss on fair value changes	(59.59)	(316.43)
Movements in working capital:	-	-
(Increase)/Decrease in trade receivables	(16.26)	(4.08)
Increase/(Decrease) in trade payable	0.56	(54.34)
(Increase)/decrease in other financial assets & other assets	3.04	0.57
ncrease/ (Decrease) in financial liabilities & other liabilities	7.05	(879.67)
ncrease/(Decrease) in Debt Securitites	(5,940.90)	(2,927.21
ncrease/(Decrease) in Borrowings(other than Debt Securities)	-	-
Long Term Loans Given (Net)	1,726.95	3,140.88
Change in Investments (Net)	777.88	3,116.30
Cash generated from operations	(2,953.38)	3,216.33
Income taxes paid (net of refunds)	(150.48)	(87.51)
Net cash generated by operating activities (A)	(3,103.86)	3,128.81
CASH FLOWS FROM INVESTING ACTIVITIES		
Payments for property, plant and equipment, intangible assets	(8.42)	(1.34)
Investments in FDR	2,874.18	(3,216.77)
Net cash used in investing activities (B)	2,865.76	(3,218.11
CASH FLOWS FROM FINANCING ACTIVITIES		
Interim Dividend-Equity		
Net cash generated in financing activities (C)	-	-
Net increase/ (decrease) in cash and cash equivalents (A+B+C)	(238.10)	(89.30)
Cash and cash equivalents at the beginning of the year	249.54	338.83
Cash and cash equivalents at the end of the year	11.44	249.54
Foot Note : Cash Flow has been prepared using indirect method.		
PARTICULARS	Year ended	Year ended
	March 31, 2022	March 31, 202
Components of Cash and Cash Equivalents		
Cash on hand	0.06	0.11
Balances with Banks in current accounts	11.38	32.71
Balances with Banks in deposit accounts	-	216.72
Cash and Cash Equivalents	11.44	249.54
Less – Secured Demand loans from banks (Cash credit)		
Less – Bank overdraft		
Code and and annihilate for telegraph for the form	11 44	240.54

Cash and cash equivalents for statement of cash flows

Notes 1 to 48 form an integral part of financial statements

As per our report of even date attached

For M D Gujrati & Co. Chartered Accountants FRN: 005301N

Sd/-G L Agrawal Partner M. No. 087454

Place : New Delhi Date : 23 May 2022 Sd/-Manoj Mittal Chairman (DIN:01400076)

11.44

Sd/-Indu Gupta Chief Financial Officer Sd/-Rachit Tandon Company Secretary

249.54



CIN: U65993DL1988GOI030284

STATEMENT OF CHANGES IN EQUITY

(₹ in lakh)

A. Equity share capital

(1) Current reporting period

Balance at the beginning of the current reporting period	Changes in Equity Share Capital due to prior period errors	Restated balance at the beginning of the current reporting period	Changes in equity share capital during the current year	Balance at the end of the current reporting period
6,037.10	-	-	-	6,037.10

(2) Previous reporting period

Balance at the beginning of the current reporting period	Changes in Equity Share Capital due to prior period errors	Restated balance at the beginning of the current reporting period	Changes in equity share capital during the current year	Balance at the end of the current reporting period
6,037.10	-	-	-	6,037.10



(₹ in lakh)

B. Other Equity

(282.68)10,919.79 10,637.11 Total ı Money received against warrants (13.70)of Other Comprehens 14.57 0.87 Remeasureme Other items benefit plans ive Income nts of the defined translating the financial Exchange differences of a foreign statements operation Revaluation Surplus Effective portion of F Cash Flow Hedges Equity Instruments through Other Comprehensive Income Debt instruments through Other Comprehensive Income (297.25)Retained Earnings 3,006.50 2,709.25 (Statutory Reserve u/s 45IC of RBI 3,173.89 3,173.89 Act) Other Reserve Reserves and Surplus Special Reserve 36(1) (viii) of the I.T Act, 5.20 5.20 under Section Securities Premium 4,747.90 4,747.90 Capital Reserve Equity component of instruments punodwoo financial (1) Current reporting period application pending allotment money policy/prior period (to be specified) Balance at the end Any other change at the beginning of the current current reporting retained earnings beginning of the Restated balance reporting period Comprehensive Income for the Balance at the Dividends Transfer to current year Changes in accounting reporting period period Total errors



(2) Previous reporting period	reportin	ng period					-						•	•	
	, ,	4		Res	Reserves and Surplus	rplus							Other items of Other Comprehens ive Income		
_	ollare 	Equity			Other Re	Reserve						promoter		iviolitey	
	application money pending allotment	application component or money compound pending financial allotment instruments	Capital Reserve	Securities	Special Reserve under Section 36(1)(viii) of the I.T Act,	(Statutory Reserve u/s 45IC of RBI Act)	Retained Earnings	Debt instruments through Other Comprehensive Income	Equity Instruments through Other Comprehensive Income	Effective portion of Cash Flow Hedges	Revaluation	Exchange differences on translating Remeasureme the financial arts of the statements of defined a foreign benefit plans operation	Remeasureme nts of the defined benefit plans	received against share warrants	Total
Balance at the beginning of the previous reporting	1		1	4,747.90	5.20	3,122.25	2,810.65	1		1			(24.38)		10,661.63
Changes in accounting policy/prior period errors	1	ı	1	1	1	1	1	1	1	1	1	ı	1	1	,
Restated balance at the beginning of the previous reporting period	'	ı	1	1	'	1	1	1	1	1		1	1	1	
Total Comprehensive Income for the previous year	ı	ı	1	ı	1	1	247.48	1	ı	1	1	1	10.68	ı	258.16
Dividends	1	-	-	1	-	-	1	1	1	1	1	1	-	1	
Transfer to retained earnings	ı	1	1	ı	ı	51.63	(51.63)		1	1	1	1	1	1	1
Any other change (to be specified)	-	1	1	1	ı	1		1	1	1	1	1	1	-	1
Balance at the end of the previous reporting period	1	1	1	4,747.90	5.20	3,173.89	3,006.50	•	ı		1	-	(13.70)	ī	10,919.79

Notes 1 to 48 form an integral part of financial statements As per our report of even date attached

For M D Gujrati & Co.

Chartered Accountants FRN: 005301N

G L Agrawal Partner M. No. 087454

Place: New Delhi Date: 23 May 2022

Manoj Mittal Chairman (DIN:01400076)

Indu Gupta Chief Financial Officer

Rachit Tandon Company Secretary



SIGNIFICANT ACCOUNTING POLICIES

1. Background

IFCI Venture ('the Company'), incorporated in New Delhi, India is a Non-Banking Finance Company in the public sector set-up in 1975. IFCI Venture is presently managing one SEBI-registered Venture/ private equity (PE) funds/Alternate Investment Funds (AIF) having two schemes. These funds provide long-term, committed share capital, to help unquoted companies grow and succeed. IFCI Venture derives income from the fund management activities in the form of management fee on the corpus/ outstanding amount of funds and by way of profit on these investments. The Company provides financial support for the diversified growth of Industries across the spectrum in the form of Corporate loans.

1.2 Basis of Preparation of Financial Statements

The financial statements for the year ended March 31, 2022 have been prepared by the Company in accordance with Indian Accounting Standards ("Ind AS") notified by the Ministry of Corporate Affairs, Government of India under the Companies (Indian Accounting Standards) Rules, 2015 and Companies (Indian Accounting Standards) (Amendment) Rules, 2016, as amended from time to time, in this regard.

The accounting policies set out below have been applied consistently to the periods presented in these financial statements.

For periods up to and including the year ended March 31, 2018, the Company presented its financial statements on accrual basis under historical cost convention, and conform in all material aspects to the Generally Accepted Accounting Principles in India ('Indian GAAP' or 'previous GAAP') which encompasses applicable accounting standards relevant provisions of the Companies Act, 2013, the applicable guidelines issued by the Reserve Bank of India (RBI) for Non-Banking Financial Companies, other statutory provisions and regulatory framework.

The financial statements for the year ended March 31, 2019 are the first financial statements of the Company prepared under Ind AS. The accounting policies set out below have been applied consistently to the periods presented in these financial statements.

The financial statements were authorized for issue by the Company's Board of Directors on 23rd May, 2022.

1.3 Functional and Presentation currency

These financial statements are presented in Indian Rupees (INR), which is the Company's functional and presentation currency. All amounts have been denominated in lakh and rounded off to the nearest 2 decimals, except when otherwise indicated.

1.4 Basis of measurement

The financial statements have been prepared on a historical cost basis, except for the following material items

- Financial instruments at FVTPL that is measured at fair value
- Net defined benefit (asset)/ liability fair value of plan assets less present value of defined benefit obligation

1.5 Use of judgements and estimates

In preparing these financial statements, management has made judgements, estimates and assumptions that affect the application of accounting policies and the reported amounts of assets and liabilities (including contingent liabilities and assets) as on the date of the financial statements and the reported income and expenses for the reporting period. Management believes that the estimates used in the preparation of the financial statements are prudent and reasonable. Actual results may differ from these estimates.

Estimates and underlying assumptions are reviewed on an ongoing basis. Revisions to accounting estimates are recognised prospectively.



A. Judgements

Information about the judgements made in applying accounting policies that have the most significant effects on the amounts recognised in the financial statements is included in the following notes:

- Impairment of financial assets: establishing the criteria for determining whether credit risk on the financial assets has increased significantly since initial recognition, determining methodology for incorporating forward looking information into measurement of expected credit loss ('ECL') and selection of models used to measure ECL
- The company has an operating segment "Fund Management" having assets, liabilities, income, expenses and other processes and personnel focussed on managing venture capital funds. Given the exemption from application of equity method to a 'venture capital organisation' which may be a division or section or department or segment within an entity, the company has regarded the "Fund Management" segment as a 'venture capital organisation' and has availed the exemption from application of equity method to all its investments in associates by measuring the investments in associates at fair value through profit or loss. As the company has opted to measure those investments at fair value through profit or loss in separate financial statements and there being no other investments in subsidiaries or joint ventures, no adjustments are required to prepare consolidated financial statements from separate financial statements. These financial statements are, therefore, separate and consolidated financial statements of the company and the group respectively.

B. Assumptions and estimation uncertainties

Information about assumptions and estimation uncertainties that have a significant risk of resulting in a material adjustment in the half year ended 30 September 2021 is included in the following notes:

- Impairment of financial instruments: determining inputs into the ECL measurement model, including incorporation of forward looking information including key assumptions used in estimating recoverable cash flows
- Determination of the fair value of financial instruments with significant unobservable inputs
- Measurement of defined benefit obligations: key actuarial assumptions
- Recognition of deferred tax assets: availability of future taxable profit against which carry-forward tax losses can be used

1.6 Significant accounting policies

The Company has consistently applied the following accounting policies to all periods presented in these financial statements.

A. Revenue recognition

(i) Interest income from financial assets is recognised on an accrual basis using Effective Interest Rate ('EIR') method. The EIR is the rate that exactly discounts the estimated future cash receipts through the expected life of the financial instrument or a shorter period, where appropriate to the net carrying amount of the financial asset. The EIR is computed basis the expected cash flows by considering all the contractual terms of the financial instrument. The calculation includes all fees, transaction costs, and all other premiums or discounts paid or received between parties to the contract that are an integral part of the effective interest rate.

The interest revenue continues to be recognised at the original EIR applied on the gross carrying amount for financial assets (when the asset is not credit impaired).



- (ii) Fee income/expense that are integral to the effective interest rate on a financial asset or financial liability are included in the effective interest rate. Income from Management fees is recognized overtime on the basis of output method of time elapsed.
- (iii) Recovery from bad debts written off is recognised as income on the basis of realisation from customers.

B. Financial instruments

I. Initial recognition and measurement

Financial assets and financial liabilities are recognised when the Company becomes a party to the contractual provisions of the instruments.

Financial assets and financial liabilities are initially measured at fair value. Transaction costs that are directly attributable to the acquisition or issue of financial assets and financial liabilities (other than financial assets and financial liabilities at fair value through profit or loss) are added to or deducted from the fair value of the financial assets or financial liabilities, as appropriate, on initial recognition.

II. Classifications and subsequent measurement

Financial assets

On initial recognition, a financial asset is classified as subsequently measured at either amortised cost or fair value through FVTPL, depending on the contractual cash flow characteristics of the financial assets and the Company's business model for managing the financial assets.

Business Model Assessment

The Company makes an objective assessment of the business model in which an asset is held at a portfolio level, because this best reflects the way the business is managed and information is provided to management. The information considered includes:

The stated policies and objectives for the portfolio and the operation of those policies in practice. In particular, whether management's strategy focuses on earning contractual interest revenue, maintaining a particular interest rate profile, matching the duration of the financial assets to the duration of the liabilities that are funding those assets or realising cash flows through the sale of the assets;

The risks that affect the performance of the business model (and the financial assets held within that business model) and how those risks are managed.

Financial assets are not reclassified subsequent to their initial recognition, except if and in the period the Company changes its business model for managing financial assets.

Assessment if contractual cash flows are solely payments of principal and interest

For the purpose of this assessment, 'principal' is defined as the fair value of the financial asset on initial recognition. 'Interest' is defined as consideration for the time value of money and for the credit risk associated with the principal amount outstanding during a particular period of time and for other basic lending risks and costs, as well as profit margin.

In assessing whether the contractual cash flows are solely payments of principal and interest, the Company applies judgement and considers all the contractual terms of the instrument. This includes assessing whether the financial asset contains any contractual term that could change the timing or amount of contractual cash flows such that it would not meet this condition. In making the said assessment, the Company considers prepayment and extension terms, features that modify consideration of the time value of money (e.g. periodical reset of the interest rates).



Financial assets at Amortised Cost

A financial asset is measured at amortised cost only if both of the following conditions are met:

- It is held within a business model whose objective is to hold assets in order to collect contractual cash flows.
- The contractual terms of the financial asset represent contractual cash flows that are solely payments of principal and interest.

Subsequently, these are measured at amortised cost using the effective interest rate (EIR) method less any impairment losses.

Financial assets at Fair Value through Other Comprehensive Income (FVOCI)

A financial asset is measured at fair value through other comprehensive income if both of the following conditions are met:

- (a) the financial asset is held within a business model whose objective is achieved by both collecting contractual cash flows and selling financial assets and
- (b) the contractual terms of the financial asset give rise on specified dates to cash flows that are solely payments of principal and interest on the principal amount outstanding.

Subsequently, these are measured at fair value and changes therein, are recognised in other comprehensive income. Impairment losses on said financial assets are recognised in other comprehensive income and do not reduce the carrying amount of the financial asset in the balance sheet.

Financial assets at Fair Value through Profit and Loss (FVTPL)

Any financial instrument, which does not meet the criteria for categorisation as at amortised cost or as FVOCI, is classified as at FVTPL.

Subsequently, these are measured at fair value and changes therein, are recognised in profit and loss account.

Investment in Equity Instruments

All equity investments (other than in Subsidiaries and Associates) are subsequently measured at fair value through profit or loss.

Equity instruments which are held for trading are classified as at FVTPL with all changes recognised in Statement of profit and loss.

Financial liabilities and equity instruments

Debt and equity instruments issued by the Company are classified as either financial liabilities or as equity in accordance with the substance of the contractual arrangements and the definitions of a financial liability and an equity instrument.

An equity instrument is any contract that evidences a residual interest in the assets of an entity after deducting all of its liabilities. Equity instruments issued by the Company is recognised at the proceeds received, net of directly attributable transaction costs.

Financial liabilities

Initial recognition and measurement

All Financial Liabilities are recognized at fair value and in case of borrowings, net of directly attributable cost.



Subsequent measurement

a) Financial liabilities at amortised cost:

After initial recognition, financial liabilities other than those which are classified as FVTPL are subsequently measured at amortized cost using the effective interest rate method.

Amortised cost is calculated by taking into account any discount or premium and fees or costs that are an integral part of the EIR. The amortization done using the EIR method is included as finance costs in the Statement of Profit and Loss.

III. Measurement Basis

Amortised cost

Amortised cost is the amount at which the financial asset or financial liability is measured at initial recognition minus the principal repayments, plus or minus the cumulative amortization using the EIR method of discount or premium on acquisition and fees or costs that are an integral part of the EIR and, for financial assets, adjusted for any loss allowance.

Fair Valuation

Fair value is the price that would be received to sell an asset or paid to transfer a liability in an orderly transaction between market participants at the measurement date in the principal or, in its absence, the most advantageous market to which the Company has access at that date. The fair value of a liability reflects it non-performance risk.

When Market price is available, the Company measures the fair value of an instrument using the quoted price in an active market for that instrument. A market is regarded as active if transactions for the asset or liability take place with sufficient frequency and volume to provide pricing information on an ongoing basis.

If there is no quoted price in an active market, then the Company uses valuation techniques that maximize the use of relevant observable inputs and minimise the use of unobservable inputs. The valuation technique incorporates all of the factors that market participants would take into account in pricing a transaction.

IV. De-recognition/Modification of financial assets and financial liabilities

Derecognition of financial assets and financial liabilities

Financial assets

The Company de-recognizes a financial asset only when the contractual rights to the cash flows from the asset expire, or it transfers the financial asset and substantially all risks and rewards of ownership of the asset to another entity.

On de-recognition, any gains or losses on all debt instruments and equity instruments (measured at FVTPL) are recognised in the Statement of Profit and Loss. Gains and losses in respect of debt instruments measured at FVOCI and that are accumulated in OCI are reclassified to profit or loss on de-recognition. Gains or losses on equity instruments measured at FVOCI that are recognised and accumulated in OCI are not reclassified to profit or loss on de-recognition

Financial liabilities

The Company de-recognizes a financial liability when its contractual obligations are discharged or cancelled, or expired.



Modifications of financial assets and financial liabilities

Financial assets

If the terms of a financial asset are modified, the Company evaluates whether the cash flows of the modified asset are substantially different. If the cash flows are substantially different, then the modification results in derecognition of the original financial asset and new financial asset is recognised at fair value.

If the cash flows of the modified asset are not substantially different, then the modification does not result in de-recognition of the financial asset. In this case, the Company recalculates the gross carrying amount of the financial asset and recognizes the amount arising from adjusting the gross carrying amount as a modification gain or loss in profit or loss. Any costs or fees incurred adjust the carrying amount of the modified financial asset and are amortised over the remaining term of the modified financial asset by recomputing the EIR rate on the instrument.

If such a modification is carried out because of financial difficulties of the borrower, then the gain or loss is presented together with impairment losses. In other cases, it is presented as interest income.

Financial liabilities

The Company de-recognizes a financial liability when its terms are modified and the cash flows of the modified liability are substantially different. In this case, a new financial liability based on the modified terms is recognised at fair value. The difference between the carrying amount of the financial liability extinguished and the new financial liability with modified terms is recognised in profit or loss.

If the modification is not accounted as derecognition, then the amortised cost of the liability is recalculated by discounting the modified cash flows at the original EIR and the resulting gainor loss is recognized in profit or loss. Any costs or fees incurred adjust the carrying amount of the modified financial liability and are amortised over the remaining term of the modified financial liability by recomputing the EIR rate on the instrument.

V. Offsetting of financial instruments

Financial assets and financial liabilities are offset and the net amount is reported in the balance sheet when the Company has a legally enforceable right to offset the recognised amounts and there is an intention to settle on a net basis, or realize the asset and settle the liability simultaneously.

VI. Impairment of Financial Assets

The Company recognizes impairment allowances for ECL on all the financial assets that are having contractual terms giving rise to solely payments of principal and interest on the principal amount outstanding

ECL are probability weighted estimate of credit losses. They are measured as follows:

- financial assets that are not overdue for more than 30 days as the present value of all cash shortfalls that are possible within 12 months after the reporting date.
- financial assets with significant increase in credit risk that are overdue for more than 30 days but less than 90 days as the present value of all cash shortfalls that result from all possible default events over the expected life of the financial asset.
- financial assets that are overdue by 90 days and above as the difference between the gross carrying amount and the present value of estimated cash flows.
- undrawn loan commitments as the present value of the difference between the contractual cash flows that are due to the Company if the commitment is drawn down and the cash flows that the



Company expects to receive with respect to the financial assets, the Company measures the loss allowance at an amount equal to lifetime expected credit losses. Loss allowances for financial assets measured at amortised cost are deducted from the gross carrying amount of the assets. For financial assets at FVTOCI, the loss allowance is recognised in OCI.

Write-off

Financial assets are written off (either partially or in full) when there is no reasonable expectation of recovering a financial asset in its entirety or a portion thereof. This is generally the case when the Company determines that the borrower does not have assets or sources of income that could generate sufficient cash flows to repay the amounts subject to the write-off. This assessment is carried out at the individual asset level.

However, financial assets that are written off could still be subject to enforcement activities under the Group's recovery procedures, taking into account legal advice where appropriate. Any recoveries made are recognised in profit or loss.

C. Leases

The Company assesses whether a contract contains a lease, at inception of a contract. A contract is, or contains, a lease if the contract conveys the right to control the use of an identified asset for a period of time in exchange for consideration. To assess whether a contract conveys the right to control the use of an identified asset, the Company assesses whether

- (i) the contract involves the use of an identified asset
- (ii) the Company has substantially all of the economic benefits from use of the asset through the period of the lease and
- (iii) the Company has the right to direct the use of the asset.

At the date of commencement of the lease, the Company recognizes a right-of-use asset("ROU") and a corresponding lease liability for all lease arrangements in which it is a lessee, except for leases with a term of twelve months or less (short-term leases) and low value leases. For these short term and low value leases, the Company recognizes the lease payments as an operating expense on a straight-line basis over the term of the lease.

Certain lease arrangements includes the options to extend or terminate the lease before the end of the lease term. ROU assets and lease liabilities includes these options when it is reasonably certain that they will be exercised.

The right-of use assets are initially recognized at cost, which comprises the initial amount of the lease liability adjusted for any lease payments made at or prior to the commencement date of the lease plus any initial direct costs less any lease incentives. They are subsequently measured at cost less accumulated depreciation and impairment losses

Right-of-use assets are depreciated from the commencement date on a straight line basis over the shorter of the lease term and useful life of the underlying asset. Right of use assets are evaluated for recoverability whenever events or changes in circumstances indicate that their carrying amounts may not be recoverable. For the purpose of impairment testing, the recoverable amount (i.e. the higher of the fair value less cost to sell and the value-in-use) is determined on an individual asset basis unless the asset does not generate cashflows that are largely independent of those from other assets. In such cases, the recoverable amount is determined for the Cash Generating Unit (CGU) to which the asset belongs.



The lease liability is initially measured at amortized cost at the present value of the future lease payments. The lease payments are discounted using the interest rate implicit in the lease or, if not readily determinable, using the incremental borrowing rates in the country of domicile of these leases. Lease liabilities are remeasured with a corresponding adjustment to the related right of use asset if the Company changes its assessment if whether it will exercise an extension or a termination option. Lease liability and ROU asset have been separately presented in the Balance Sheet and lease payments have been classified as financing cash flows.

D. Employee benefits

i. Short term employee benefits

Short term employee benefits are expensed as the related service is provided. A liability is recognised for the amount expected to be paid if the Company has a present legal or constructive obligation to pay this amount as a result of past service provided by the employee and the obligation can be estimated reliably.

ii. Post Employment benefits

a. Defined contribution plans

Provident Fund

The Company pays fixed contribution to Provident Fund at predetermined rates to EPFO.

b. Defined benefit plans

Gratuity

The Company has a defined benefit employee scheme in the form of Gratuity. The Trustees of the scheme have entrusted the administration of related fund to LIC. Expense for the year is determined on the basis of actuarial valuation of the Company's year-end obligation in this regard and the value of year end assets of the scheme. Contribution is deposited with LIC based on intimation received by the Company.

The Company's net obligation in respect of defined benefit plans is calculated separately for each plan by estimating the amount of future benefit that employees have earned in return for their service in the current costs and the fair value of any plan assets, if any is deducted.

The present value of the obligation under such defined benefit plan is determined based on actuarial valuation using the Projected Accrued Benefit Method (same as Projected Unit Credit Method), which recognizes each period of service as giving rise to additional unit of employee benefit entitlement and measures each unit separately to build up the final obligation.

The obligation is measured at the present value of the estimated future cash flows. The discount rates used for determining the present value of the obligation under defined benefit plan, are based on the market yields on Government securities as at the balance sheet date. When the calculation results in a potential asset for the Company, the recognised asset is limited to the present value of economic benefits available in the form of any future refunds from the plan or reductions in future contribution to the plan.

The change in defined benefit plan liability is split into changes arising out of service, interest cost and remeasurements and the change in defined benefit plan asset is split between interest income and remeasurements. Changes due to service cost and net interest cost / income is recognized in the statement of profit and loss. Re-measurements of net defined benefit liability / (asset) which comprise of the below are recognized in other comprehensive income:

- Actuarial gains and losses;
- The return on plan assets, excluding amounts included in net interest on the net defined benefit liability (asset)



iii. Other long term employee benefits

Benefits under the Company's leave encashment and leave fare concession constitute other long term employee benefits. The Company's net obligation in respect of leave encashment is the amount of future benefit that employees have present value, and the fair value of any related assets is deducted. The calculation is performed using the projected unit credit method. Any actuarial gains or losses are recognized in profit or loss in the period in which they arise. Provision for Leave fare concession is being made on actuarial valuation basis.

E. Income Taxes

Income-tax expense comprises of current & previous year tax adjustments (i.e. amount of tax for the period determined in accordance with the income tax law) and deferred tax charge or credit (reflecting the tax effects of temporary differences between tax base and book base). It is recognised in profit or loss except to the extent that it relates to a business combination, or items recognised directly in equity or in OCI.

(i) Current tax & previous year tax adjustment

Current tax is measured at the amount expected to be paid in respect of taxable income for the year in accordance with the Income Tax Act, 1961. Current tax comprises the tax payable on the taxable income or loss for the year and any adjustment to the tax payable in respect of previous years. It is measured using tax rates enacted or substantively enacted at the reporting date. Minimum alternative tax ('MAT') under the provisions of the Income Tax Act, 1961 is recognised as current tax in the statement of profit and loss.

Current tax assets and liabilities are offset only if, the Company:

- a) has a legally enforceable right to set off the recognised amounts; and
- b) intends either to settle on a net basis, or to realize the asset and settle the liability simultaneously.

(ii) Deferred tax

Deferred tax is recognised in respect of temporary differences between the carrying amounts of assets and liabilities for financial reporting purposes and the amounts used for taxation purposes. Deferred tax assets are reviewed at each reporting date and based on management's judgement, are reduced to the extent that it is no longer probable that the related tax benefit will be realised; such reductions are reversed when the probability of future taxable profits improves.

Unrecognized deferred tax assets are reassessed at each reporting date and recognised to the extent that it has become probable that future taxable profits will be available against which they can be used. Deferred tax is measured at the tax rates that are expected to be applied to temporary differences when they reverse, using tax rates enacted or substantively enacted at the reporting date.

The measurement of deferred tax reflects the tax consequences that would follow from the manner in which the Company expects, at the reporting date, to recover or settle the carrying amount of its assets and liabilities.

Deferred tax assets and liabilities are offset only if the Company:

- a) has a legally enforceable right to set off current tax assets against current tax liabilities; and
- b) the deferred tax assets and the deferred tax liabilities relate to income taxes levied by the same taxation authority.

The credit available under the Act in respect of MAT paid is recognised as an asset only when and to the extent there is convincing evidence that the Company will pay normal income tax during the period for which the MAT credit can be carried forward for set-off against the normal tax liability. MAT



credit recognised as an asset is reviewed at each balance sheet date and written down to the extent the aforesaid convincing evidence no longer exists.

F. Property, plant and equipment and Investment property

Recognition and measurement

Property, plant and equipment held for use or for administrative purposes, are stated in the balance sheet at cost less accumulated depreciation and accumulated impairment losses. The cost includes non-refundable taxes, duties, freight and other incidental expenses related to the acquisition and installation of the respective assets.

Depreciation

Depreciation is provided using the straight line method overuseful life estimated by the management. Depreciation is calculated on pro-rata basis, including the month of addition and excluding the month of sale/disposal. Leasehold improvements are amortised over the underlying lease term on a straight line basis. Residual value in respect of Buildings and Vehicles is considered as 5% of the cost and in case of other assets `'Nil'.

The estimated useful lives, residual values and depreciation method are reviewed at the end of each reporting period, with the effect of any changes in estimate accounted for on a prospective basis.

De-recognition

An item of property, plant and equipment or investment property is de-recognized upon disposal or when no future economic benefits are expected to arise from the continued use of the asset. Any gain or loss arising on the disposal of an item of property, plant and equipment or investment property is determined as the difference between the sales proceeds and the carrying amount of the asset and is recognised in profit or loss.

Transition to Ind AS

The Company has elected to continue with the carrying value of all of its property, plant and equipment and investment property recognised as of April 1, 2017 (the transition date) measured as per the previous GAAP and use such carrying value as its deemed cost as of the transition date.

G. Intangible assets

Recognition and measurement

Intangible assets are recognized at cost of acquisition which includes all expenditure that can be directly attributed or allocated on a reasonable and consistent basis, to create, produce or making the asset ready for its intended use.

Amortization

Amortization is recognized on a straight-line basis over their estimated useful lives. The estimated useful life and amortization method are reviewed at the end of each reporting period, with the effect of any changes in estimate being accounted for on a prospective basis.

De-recognition

An intangible asset is de-recognized on disposal, or when no future economic benefits are expected from use or disposal. Gains or losses arising from de-recognition of an intangible asset, measured as the difference between the net disposal proceeds and the carrying amount of the asset, is recognised in profit or loss when the asset is de-recognized.



Transition to Ind AS

The Company has elected to continue with the carrying value of all of its intangible asset recognised as of April 1, 2017 (the transition date) measured as per the previous GAAP and use such carrying value as its deemed cost as of the transition date.

H. Impairment of non-financial assets

At each reporting date, the Company reviews the carrying amount of its non financial assets (other than assets held for sale and deferred tax assets) to determine whether there is any indication of impairment. If any such indication exists, then the asset's recoverable amount is estimated.

I. Provisions and contingencies related to claims, litigation, etc.

Provisions are recognised when the Company has a legal and constructive obligation as a result of a past event, for which it is probable that cash outflow will be required and a reliable estimate can be made of the amount of the obligation. Provisions are measured at the present value of management's best estimate of the expenditure required to settle the present obligation at the end of the reporting period. The discount rate used to determine the present value is a pre-tax rate that reflects current market assessments of the time value of money and the risks specific to the liability.

J. Contingent liabilities and contingent assets

A contingent liability exists when there is a possible but not probable obligation, or a present obligation that may, but probably will not, require an outflow of resources, or a present obligation whose amount cannot be estimated reliably. Contingent liabilities do not warrant provisions, but are disclosed unless the possibility of outflow of resources is remote. Contingent assets are disclosed in the financial statements where an inflow of economic benefits is probable.

K. Cash and cash equivalent

Cash and cash equivalent in the balance sheet comprise cash at banks and on hand and short-term deposits with an original maturity of three months or less, which are subject to an insignificant risk of changes in value.

For the purpose of the statement of cash flows, cash and cash equivalents consist of cash and short-term deposits, as defined above, net of outstanding bank overdrafts as they are considered an integral part of the entity's cash management.

L. Segment reporting

Operating segments are reported in a manner consistent with the internal reporting provided to the Chief Operating Decision Maker (CODM) of the company. The CODM is responsible for allocating resources and assessing performance of the operating segments of the Company. The income /expenses directly attributable have been allocated in respective operations and the un-allocable income/ expenses have been distributed in the ratio of 74:26 funds vs NBFC.

M. Earnings Per Share

Basic earnings per share is calculated by dividing the profit or loss for the period attributable to the equity holders of the company by the weighted average number of ordinary shares outstanding during the year. For the purpose of calculating diluted earnings per share, the net profit or loss for the period attributable to equity shareholders and the weighted average number of shares outstanding during the period are adjusted for the effects of all dilutive potential equity shares.

N. Assets held for sale

Assets are classified as held for sale if it is highly probable that they will be recovered primarily through sale



rather than through continuing use. Such assets measured at the lower of their carrying amount and fair value less cost to sell with gains and losses on remeasurement recognised in profit or loss. Once classified as held for sale, assets are no longer amortised, depreciated or impaired.

O. Accounting policy on investment in associates

The company has investment in associates in which it has 20 per cent or more of shareholding and therefore has been regarded as an associate. The company has measured the investments in associates at fair value through profit or loss in its separate financial statements. If any investment is held for sale, then shall measure it at the lower of its carrying amount and fair value less costs to sell.

P. Impairment of financial assets

The Company has applied the impairment requirements of Ind AS 109 retrospectively. At the date of transition to Ind AS, an entity shall use reasonable and supportable information that is available without undue cost or effort to determine the credit risk at the date that financial instruments were initially recognised (or for loan commitments and financial guarantee contracts the date that the entity became a party to the irrevocable commitment) and compare that to the credit risk at the date of transition to Ind AS.

The ECL working assumes that there is a significant increase in credit risk if the asset is overdue for 30 days or more and therefore, ECL is measured on lifetime basis for such assets. For assets overdue for less than 30 days, it is assumed that there is no significant increase in credit risk and therefore ECL for such assets is measured at the probability of default occurring within next 12 months.

IMPAIRMENT OF FINANCIAL ASSETS (EXPECTED CREDIT LOSS MODEL)

The company determines significant increase in credit risk on a financial asset subject to impairment requirements as per expected credit loss method if the cash flows from the financial instrument are overdue by 30 days or more.

The company considers default when the principal or interest cash flows on a financial asset is overdue by 90 days or more. The company provides lifetime expected credit losses on financial assets that are overdue by 30 or more. Financial assets that are overdue by 90 days or more are considered to be credit-impaired.

The company recognised interest on effective interest rate for all financial assets whether credit-impaired or nor credit-impaired till 31st March, 2021. For credit-impaired financial assets, interest was being recognised on the carrying amount remaining after deducting loss allowance. The company has changed its accounting policy whereby interest income on stage 3 assets (except for assets which are standard as per IRAC norms) shall not be recognized in books of accounts with effect from 1st April 2021. Accordingly, interest income is lower by Rs.1289.58 Lakh. Net Profit of the year is lower by Rs.490.93 Lakhs (Net of ECL & Deferred Tax).

For the purposes of calculating expected credit losses, the company groups the financial assets based on similarity of type of financial asset such as corporate loan or personal loan, type of security such as loan against property and loan against shares, credit rating as at the reporting date and schedule of payment contractually specified such as monthly or quarterly. However, the credit losses are calculated on individual instrument level and not group level.

The credit loss calculated at individual instrument level is then adjusted for the probability that the party may default with 12 months if the financial asset is overdue by less than 30 days and also by the risk weights based on gross exposure that includes loan commitments and credit risk rating grades. The company considers GDP growth rate and unemployment rate over a period of 10 years.

Empirically, there is a negative correlation between GDP growth rate and non-performing asset rate and a positive correlation between unemployment rate and non-performing asset rate. Any negative effect of



GDP growth rate and unemployment rate is adjusted in the risk weights applied to the credit loss calculated at instrument level.

The company calculates credit loss based on the regression analysis of contractual and actual cash flows till the end of the reporting period. The calculation of credit loss looks into the future, that is after the end of the reporting period by considering contractual and actual cash flows till the end of latest month for which receipt information is available.

Actual cash flows beyond the month for which the receipt information is available is estimated based on regression equation. Credit loss is the present value of cash shortfalls from the end of the reporting period to the end of the contractual period. The adjusted credit loss is then compared with the present value of the collateral as on the reporting date and estimate of legal costs to be incurred for realization of security to determine the expected credit losses to recognised as loss allowance.

The present value of the collateral and legal costs is estimated beyond the contractual period if required. Any increase / decrease in loss allowance for financial assets measured at amortised cost is recognised in profit or loss for the period. Expected credit losses are considered based on the credit rating as at the end of the reporting period. Therefore, any change in the credit rating for that instrument may result in change in the risk weights applied to the credit loss calculated based on regression analysis of the contractual and actual cash flows over the period of the contract.

2.	Cash and Cash Equivalents		
			(₹ in lakh)
	PARTICULARS	As at	As at
		31st March, 2022	31st March, 2021
1	Cash in hand (including postage stamps)	0.06	0.11
2	Balances with Banks		
	-Bank Balance	11.38	32.71
	-Bank Deposits with original maturity of less than three months	-	216.72
	Total	11.44	249.54

3. Balances with Banks						
			(₹ in lakh)			
	PARTICULARS	As at	As at			
		31st March, 2022	31st March, 2021			
1	Bank Balances	442.59	3,316.77			
	Total (I)	442.59	3,316.77			

4.	4. Receivables					
			(₹ in lakh)			
	PARTICULARS	As at	As at			
		31st March, 2022	31st March, 2021			
(I)	Trade Receivables	-				
	Fees receivable - considered good	12.43	7.26			
		12.43	7.26			
(11)	Other receivables					
	Unsecured - considered good	12.94				
	Unsecured - doubtful	-	6.83			
	Others	9.80	11.65			
		22.74	18.48			
	Less : Allowance for Impairment loss	-	6.83			
		22.74	11.65			
	Total	35.17	18.91			



5. Loans

Particulars	As at March 31, 2022							
	Amotised Cost	Through Other Comprehensive Income	Through profit or loss	Designated at fair value through profit or loss	Subtotal	Total		
	(1)	(2)	(3)	(4)	(5=2+3+4)	(6=1+5)		
(A)								
(i) Term Loans								
- Loans and Advances (Considered good)	580.16	-	-	-	-	580.16		
- Loan and Advances (Doubtful)	20,545.23					20,545.23		
(ii) Others (to be specified)						-		
Total (A) Gross	21,125.39					21,125.39		
Less: Impairment loss allowance	12,619.37	-	-	-	-	12,619.37		
Total (A) Net	8,506.02					8,506.02		
(B)					-			
(i) Secured by tangible assets and intangible as	sets 15,411.23	-	-	-	-	15,411.23		
(ii) Covered by Bank/Government Guarantee	-	-	-	-	-	-		
(iii) Unsecured	5,714.16	-	-	-	-	5,714.16		
Total (B) Gross	21,125.39	-	-	-	-	21,125.39		
Less: Impairment loss allownace	12,619.37	-	-	-	-	12,619.37		
Total (B) Net	8,506.02	-	-	-	-	8,506.02		
(C) Loans in India						-		
(i) Public Sector	-	-	-	-	-	-		
(ii) Others	21,125.39	-	-	-	-	21,125.39		
Total (C) Gross	21,125.39					21,125.39		
Less: Impairement loss allowance	12,619.37		-			12,619.37		
Total (C) Net	8,506.02					8,506.02		

Particulars	As at March 31, 2021							
	Amotised Cost	Through Other Comprehensive Income	Through profit or loss	Designated at fair value through profit or loss	Subtotal	Total		
	(1)	(2)	(3)	(4)	(5=2+3+4)	(6=1+5)		
(A)				'				
(i) Term Loans								
- Loans and Advances (Considered good)	1,734.83	-	-	-	-	1,734.83		
- Loan and Advances (Doubtful)	21,110.68					21,110.68		
(ii) Others (to be specified)						-		
Total (A) Gross	22,845.51					22,845.51		
Less: Impairment loss allowance	11,538.95	-	-	-	-	11,538.95		
Total (A) Net	11,306.56					11,306.56		
(B)								
(i) Secured by tangible assets and intangible asset	s 18,182.15	-	-	-	-	18,182.15		
(ii) Covered by Bank/Government Guarantee	-	-	-	-	-	-		
(iii) Unsecured	4,663.35	-	-	-	-	4,663.35		
Total (B) Gross	22,845.51	-	-	-	-	22,845.51		
Less: Impairment loss allownace	11,538.95	-	-	-	-	11,538.95		
Total (B) Net	11,306.56	-	-	-	-	11,306.56		
(C) Loans in India						-		
(i) Public Sector	-	-	-	-	-	-		
(ii) Others	22,845.51	_	-		-	22,845.51		
Total (C) Gross	22,845.51					22,845.51		
Less: Impairement loss allowance	11,538.95					11,538.95		
Total (C) Net	11,306.56					11,306.56		



6. Investments

Particulars	As at March 31, 2022						
		At Fair Value					
	Amotised Cost	Through Other Comprehensive Income	Through profit or loss	Designated at fair value through profit or loss	Subtotal	Others	Total
	(1)	(2)	(3)	(4)	(5=2+3+4)	(6)	(7=1+5+6)
Government Securities	-	-	-	-	-	-	-
Other approved securities	-	-	-	-	-	-	-
Debt securities							
- Inter Group Balances							
- Bonds - Tax free bonds of IFCI Ltd of Rs.10,00,000 each	-	-	-	-	-	-	-
- Bonds - Taxable bonds of IFCI Ltd of Rs.1000 each	1,898.22	-	-	-	-	-	1,898.22
Equity instruments							
- Biotech Consortium Ltd.	-	-	-	-	-	-	-
- Jangipur Bengal Mega Food Park Ltd	-	-	324.66	-	324.66	-	324.66
- Him Teknoforge Ltd			378.96		378.96		378.96
- Deltronix India Ltd			-		-		-
CCD/OCD/OCPS instruments							
- Deltronix India Ltd (OCPS)					-		-
Subsidiaries	-	-	-	-	-		-
Associates	-	-	-	-	-		-
- Units of Venture Funds (Rs.10 each fully paid up))				-		-
'- Venture Capital fund for Backward Classes	-	-	534.87	-	534.87		534.87
Joint Ventures	-	-	-	-	-		-
Others (Specify)	-	-	-	-	-		-
Mutual Funds					-		-
Investment in Liquid Funds	-	-	-	-	-		-
Total Gross (A)	1,898.22	-	1,238.49	-	1,238.49	-	3,136.71
(i) Overseas Investments	-	-	-	-	-	-	-
(ii)Investments in India	1,898.22	-	1,238.49	-	1,238.49	-	3,136.71
Total (B)	1,898.22	-	1,238.49	-	1,238.49	-	3,136.71
Less: Allowance for impairment loss (C)	-	-	-	-	-	-	-
Total Net D= (A)- (C)	1,898.22	-	1,238.49	-	1,238.49	-	3,136.71



(₹ in lakh)

Particulars	As at March 31, 2021							
	At Fair Value							
	Amotised Cost	Through Other Comprehensive Income	Through profit or loss	Designated at fair value through profit or loss	Subtotal	Others	Total	
	(1)	(2)	(3)	(4)	(5=2+3+4)	(6)	(7=1+5+6)	
Government Securities								
Other approved securities								
Debt securities								
- Inter Group Balances								
- Bonds - Tax free bonds of IFCI Ltd of Rs. 10,00,000 each	542.00						542.00	
- Bonds - Taxable IFCI Ltd of Rs. 1000 each	1,735.12						1,735.12	
Equity instruments							-	
- Biotech Consortium Ltd.							-	
- Jangipur Bengal Mega Food Park Ltd			326.34		326.34		326.34	
- Him Teknoforge Ltd			669.40		669.40		669.40	
- Deltronix India Ltd			-		-		-	
CCD/OCD/OCPS instruments					-		-	
- Deltronix India Ltd (OCPS)					-		-	
Subsidiaries							-	
Associates							-	
- Units of Venture Funds (Rs.10 each fully paid up))						-	
- Venture Capital fund for backward classes			515.82		515.82		515.82	
Joint Ventures							-	
Others (Specify)							-	
Mutual Funds							-	
Investment in Liquid Funds			66.32		66.32		66.32	
Total Gross (A)	2,277.12		1,577.88	-	1,577.88	-	3,855.00	
(i) Overseas Investments	-		-	-	-	-	-	
(ii) Investments in India	2,277.12		1,577.88		1,577.88	-	3,855.00	
Total (B)	2,277.12		1,577.88	-	1,577.88	-	3,855.00	
Less: Allowance for impairment loss (C)	-		-	-	-	-	-	
Total Net D= (A)- (C)	2,277.12		1,577.88	-	1,577.88	-	3,855.00	

Foot Note

1. The values shown in the notes are as per Ind AS and stands at Fair value/ Cost of acquisition and do not reflect the outstanding dues payable by the Investee Companies.



7. Other Financial Assets

		(₹ in lakh)
Deuti adeus	As at	As at
Particulars	31st March, 2022	31st March, 2021
Loan to others		
- Loans to Staff (Secured)	7.15	8.86
- Others (Unsecured and considered good)	0.86	1.19
Total	8.01	10.05

8. Current Tax Assets (Net)						
		(₹ in lakh)				
Build a Lau	As at	As at				
Particulars	31st March, 2022	31st March, 2021				
Current tax assets (Net)	606.32	455.84				
Total	606.32	455.84				

9. Deferred Tax Assets (Net)		
		(₹ in lakh)
Particulars	As at	As at
rai ticulais	31st March, 2022	31st March, 2021
Deferred tax assets (Net)	4,863.39	4,700.75
Total	4,863.39	4,700.75

10. Property, plant and equipment

(₹ in lakh) Equipment / Assets Computers Office **Furniture Property Particulars** Furniture on Total **Equipments & Fixtures** & Servers and Fittings lease At cost or fair value at the beginning of the year as at 01/04/2020 22.31 5.58 27.90 Additions 0.26 1.07 1.33 Acquisitions Revaluation adjustment, if any Disposals (0.04)(0.04)Reclassification from/to held for sale Other adjustments (please specify) At cost or fair value at the end of the year at 31/03/2021 22.54 6.65 29.19 Additions 8.42 8.42 Acquisitions Revaluation adjustment, if any Disposals Reclassification from/to held for sale Other adjustments (please specify) At cost or fair value at the end of the year at 31/03/2022 30.96 6.65 37.61



							(₹ in lakh
Particulars	Accumulated Dep. On Computers & Servers	Dep. On	Accumulated Dep. On Furniture & Fixtures	Accumulated Dep. On Property	Accumulated Dep. On Equipment / Furniture and Fittings	Accumulated Dep. On Assets on lease	Total
Accumulated depreciation and impairment as	'				'		
at the beginning of the year as at 01/04/2020	3.85	-	1.02	-	-	-	4.87
Depreciation for the period	6.40	-	0.59	-	-	-	7.00
Disposals	(0.04)	-	-	-	-	-	(0.04)
Impairment/(reversal) of impairment	-	-	-	-	-	-	-
Reclassification from/to held for sale	-	-	-	-	-	-	-
Other adjustments (please specify)	-	-	-	-	-	-	-
Accumulated depreciation and impairment as							
at the end of the year 31/03/2021	10.22	-	1.61	-	-	-	11.82
Depreciation for the period	7.57	-	0.67	-	-	-	8.24
Disposals	-	-	-	-	-	-	-
Impairment/(reversal) of impairment	-	-	-	-	-	-	-
Reclassification from/to held for sale	-	-	-	-	-	-	-
Other adjustments (please specify)	-	-	-	-	-	-	-
Accumulated depreciation and impairment as a	t						
the end of the year 31/03/2022	17.79	-	2.28	-	-	-	20.07
Net carrying amount at the beginning of							
the year as at 01/04/2020	18.46	-	4.56	-	-	-	23.03
Net carrying amount as at the end of the							
year as at 31/03/2021	12.32	-	5.04	-	-	-	17.37
Net carrying amount as at the end of the							
year as at 31/03/2022	13.17	-	4.37	-	-	-	17.54

II.	Otner	ıntangıble	assets

		(₹ in lakh)
Particulars	Computer Software	Total
At cost or fair value at the beginning of the year as at 01/04/2020	0.21	0.21
Additions	-	-
Acquisitions	-	-
Revaluation adjustment, if any	-	-
Disposals	-	-
At cost or fair value at the end of the year at 31/03/2021	0.21	0.21
Additions	-	-
Acquisitions	-	-
Revaluation adjustment, if any	-	-
Disposals	-	-
At cost or fair value at the end of the year at 31/03/2022	0.21	0.21

Particulars	Accumulated Dep. On Computer Software	Total
Accumulated depreciation and impairment as at the beginning		
of the year as at 01/04/2020	0.20	0.20
Depreciation for the period	0.01	0.01
Disposals	-	-
Impairment/(reversal) of impairment	-	-
Accumulated depreciation and impairment as at the end of the year 31/03/2021	0.21	0.21
Depreciation for the period	-	-
Disposals	-	-
Impairment/(reversal) of impairment	-	-
Accumulated depreciation and impairment as at the end of the year 31/03/2022	0.21	0.21
Net carrying amount at the beginning of the year as at 01/04/2020	0.01	0.01
Net carrying amount as at the end of the year as at 31/03/2021	0.00	0.00
Net carrying amount as at the end of the year as at 31/03/2022	0.00	0.00



12. Other Non-Financial Assets

		(₹ in lakh)
Particulars	As at	As at
	31st March, 2022	31st March, 2021
(a) Pre-paid Expenses	2.31	1.31
(b) GST Credit	-	1.98
Total	2.31	3.30

13. Assets classified as held for sale		
		(₹ in lakh
Particulars	As at	As at
	31st March, 2022	31st March, 2021
Investment in Associates	750.00	750.00
Total	750.00	750.00

14. Payables			
			(₹ in lakh)
Particulars		As at 31st March, 2022	As at 31st March, 2021
(1) Trade Payables			
(i) total outstanding dues of micro e	nterprises and small enterprises	-	-
(ii) total outstanding dues of creditor	s other than micro enterprises and small enterprises	-	-
(2) Other Payables			
(i) total outstanding dues of micro e	nterprises and small enterprises	-	-
(ii) total outstanding dues of creditor	s other than micro enterprises and small enterprises	25.25	24.68
Total		25.25	24.68

Note: There are no Micro and Small Enterprises, to whom the Company owes dues, which are outstanding for more than 45 days as at all the reporting dates. This information as required to be disclosed under the Micro, Small and Medium Enterprises Development Act, 2006 has been determined to the extent the status of such parties identified on the basis of information available with the Company.

15. Debt Securities

(₹ in lakh) As at 31st March, 2022 At Fair Value Αt Designated Total at Fair Value **Amortised** through **Particulars** profit or loss Cost through **Profit or Loss** (1) (2) (3) (4=1+2+3)**Bonds** 583 Bonds of Rs. 10,00,000 each- secured 596 Bonds of Rs. 1,00,000 each unsecured 598.85 598.85 480 Bonds of Rs. 1,00,000 each unsecured 485.61 485.61 21 Bonds of Rs. 10,00,000 each secured 220.75 220.75 Total (A) 1,305.20 1,305.20 Debt securities in India 1,305.20 1,305.20 Debt securities outside India Total (B) 1,305.20 1,305.20



(₹ in lakh)

	As at 31st March, 2021			
Particulars	At Amortised Cost	At Fair Value through profit or loss	Designated at Fair Value through Profit or Loss	Total
	(1)	(2)	(3)	(4=1+2+3)
Bonds				
583 Bonds of Rs. 10,00,000 each- secured	5,945.04	-	-	5,945.04
596 Bonds of Rs. 1,00,000 each unsecured	598.93	-	-	598.93
480 Bonds of Rs. 1,00,000 each unsecured	485.61	-	-	485.61
21 Bonds of Rs. 10,00,000 each secured	216.52	-	-	216.52
Total (A)	7,246.10	-	-	7,246.10
Debt securities in India	7,246.10	-	-	7,246.10
Debt securities outside India	-	-	-	-
Total (B)	7,246.10	-	-	7,246.10

Foot-Notes

1	Issuer	IFCI Venture Capital Funds Ltd.			
	Issue size	Up to Rs. 100 Crores including Green shoe option			
	Security First Pari Pasu charge on the receivables of the Company to the extent of 125% of the ou				
		Bonds at any point of time, during the currency of	the Bonds.		
	Face Value	Rs. 10,00,000.00 (Rupees Ten Lac) per bond			
	Option	Option -1			
Tenure 10 Years					
	Put Call	At par at the end of 3rd year, 5th year & 7th Year	r respectively.		
	Redemption At par on exercising put/ call option at the end of 3rd year or 5th year or 7th year or at the 10th year from deemed date of allotment, whichever is earlier i.e 24th January, 2022				
	Coupon Rate	10.75% p.a.(Annual on 24th January)			
2	Issuer	IFCI Venture Capital Funds Ltd.			
	Issue size	Up to Rs. 64.20 Crores including green shoe option of Rs. 39.20 Crores			
	Face Value	Rs. 1,00,000.00 (Rupees One Lac) per bond			
	Option	Option – 1	Option – 2		
	Tenure	5 Years	10 Years		
	Put Call	Nil	At par at the end of 7th Year		
	Redemption	At par at the end of 5th year from deemed date of allotment i.e 16th October, 2017 - redeemed	At par at the end of 10th year from deemed date of allotment i.e 16th October, 2022		
	Coupon Rate	10.25% p.a. (semi-annual)			
	Interest Payment	Interest shall be made on Semi-Annual basis on 15	th March and 15th September every year		
3	Issuer	IFCI Venture Capital Funds Ltd.			
	Issue size	Up to Rs. 15.10 Crores including green shoe optior	of Rs. 0.10 Crores		
	Face Value	Rs. 1,00,000.00 (Rupees One Lac) per bond			
	Tenure	10 Years			
	Put Call	At par at the end of 5th year from the date of allo	tment		
	Redemption	At par at the end of 10th year from deemed date of	of allotment i.e 18th February, 2023		
	Coupon Rate	10.15% p.a. annual			
	Interest Payment	Interest shall be made annually on18th February			
4	Issuer	IFCI Venture Capital Funds Ltd.			
	Issue size	Rs. 20 Crores			
	Face Value	Rs. 1,000,000.00 (Rupees Ten Lac) per bond			
	Tenure & Redemption	At end of 10 Years from date of allotment i.e. 10th October, 2024			
	Coupon Rate	10.80% p.a. annual			
	Security	Pari-pasu charge on Book Debts			
	Interest Payment	Interest shall be made annually on 10th October			



16. Provisions (₹ in lakh) **Particulars** As at As at 31st March, 2022 31st March, 2021 Provision for Employee benefits 281.94 259.54 Provision for Reversal of Interest on Interest 5.55 _ General Provision (COVID-19) 76.60 182.09 Total 358.54 447.18

17. Other Non-Financial Liabilities		
		(₹ in lakh)
Particulars	As at	As at
	31st March, 2022	31st March, 2021
Other Payables		
-Tax and other deduction/collection payable	10.33	7.36
'-other payables	5.97	1.88
Total	16.30	9.25

18. Equity Share Capital		
		(₹ in lakh)
Particulars	As at	As at
	31st March, 2022	31st March, 2021
Note: 1 SHARE CAPITAL		
AUTHORISED:		
Equity Shares of Rs.10/- each	15,000.00	15,000.00
Total	15,000.00	15,000.00
ISSUED, SBSCRIBED & PAID UP:		
Equity Shares of Rs.10/- each fully paid up.	6,037.10	6,037.10
Total	6,037.10	6,037.10

FOOT NOTES:

i. Reconciliation of the number of shares outstanding.

Particulars	As at 31st N	As at 31st March, 2022		As at 31st March, 2021	
	Number	Amount	Number	Amount	
Number of equity shares at the beginning of the Year	60,371,008	6,037.10	60,371,008	6,037.10	
Equity shares issued during the year	-	-	-	-	
Number of equity shares at the end of the Year	60,371,008	6,037.10	60,371,008	6,037.10	

ii. Shares held by holding/Ultimate holding company and/or their subsidairies/associates

Name of the Shareholder	ne of the Shareholder As at 31st March, 2022 As at 31st		As at 31st Mar	ch, 2021
	No. of shares held	No. of shares held % of Holding		% of Holding
Equity Shares of Rs.10/- each Fully Paid				
IFCI Limited (Holding Company)	59,521,008	98.59	59,521,008	98.59
Total	59,521,008	98.59	59,521,008	98.59

Foot Note:

Fully paid equity shares, which have a par value of Rs.10, carry one vote per share and carry a right to dividends.



iii. Details of shareholders holding more than 5% shares in the company

Name of the Shareholder	holder As at 31st March, 2022 As at 31st March		ch, 2021	
	No. of shares held	% of Holding	No. of shares held	% of Holding
Equity Shares of Rs.10/- each Fully Paid				
IFCI Limited	59,521,008	98.59	59,521,008	98.59
Total	59,521,008	98.59	59,521,008	98.59

iv. Refer note 1 and 46 for Objectives, policies and processes for managing capital.

Other Equity		(₹ in lakh)
Particulars	As at 31st March, 2022	As at 31st March, 2021
Retained Earnings	2,709.25	3,006.50
Securities Premium Account	4,747.90	4,747.90
Statutory Reserve (Reserve u/s 45IC of RBI Act, 1934)	3,173.89	3,173.89
"Special Reserve under Section 36(1)(viii) of the I.T Act, 1961 "	5.20	5.20
OCI- Resmeasurment of defined benefit plan	0.87	(13.70)
Total	10,637.11	10,919.79



(282.68)10,919.79 10,637.11 Total against received warrants share (13.70)Comprehe Remeasure ments of Other items of 0.87 defined benefit 14.57 Other ns ive Income plans the the financial of a foreign differences translating statements Exchange operation Revaluation Surplus portion of Cash Flow Hedges Effective Equity Instruments Comprehensive through Other Income Comprehensive through Other instruments Income Debt Earnings (297.25)3,006.50 Retained 2,709.25 Reserve u/s 45IC of RBI 3,173.89 3,173.89 (Statutory Act) Other Reserve Reserves and Surplus 36(1)(viii) of the I.T Act, 5.20 5.20 Reserve Section Special under 1961 Securities Premium 4,747.90 4,747.90 Reserve Capital instruments punodwoo component financial Equity φ application pending allotment money Comprehensi ve Income the beginning the beginning of the current of the current change (to be specified) current year accounting Changes in policy/prior Transfer to Balance at the current balance at the end of Balance at Dividends reporting Any other reporting reporting Restated retained earnings period for the period period period errors Total



10,919.79

(13.70)

3,006.50

3,173.89

5.20

4,747.90

Balance at the

end of the

reporting

previous

change (to be

Any other specified)

earnings

retained

10,661.63 Total received against share warrants Other Comprehensive Income (24.38)Remeasurements Other items of benefit plans of the defined statements of a differences on translating the ï financial operation foreign Revaluation Surplus portion of Effective Cash Flow ī Hedges Comprehensive through Other Instruments Equity Income Comprehensive Income instruments through Debt Other 2,810.65 Retained Earnings Reserve u/s 45IC of RBI (Statutory ī 3,122.25 Act) Other Reserve Reserves and Surplus the I.T Act, 1961 36(1)(viii) of Reserve under 5.20 Section Securities 4,747.90 Premium Capital Reserve compound financial instruments Equity component of pending allotment application money Balance at the beginning of balance at the the previous beginning of the previous policy/prior Changes in accounting reporting Restated period errors period

(2) Previous reporting period

Foot Note 1: The reserve fund is created as per section 45IC of RBI Act, 1934

Foot Note 2 : Security Premium Account represents the amount received on equity share over & above its face value.

reporting

period

Total

Comprehensive

Income for the

previous year

ransfer to

Dividends

258.16

10.68

247.48

(51.63)

51.63



20. Interest income

	-			
- (₹	ın	lak	ı'n۱

Particulars	For the	For the year ended March 31, 2022		
	On Financial Assets measured at fair value through OCI	On Financial Assets measured at Amortised Cost	On Financial Assets classified at fair value through profit or loss	
Interest on Loans	-	170.93	-	
Interest income from investments	-	194.25	-	
Interest on Deposits with Banks	-	183.46		
Total	-	548.64	-	

Particulars	For the	For the year ended March 31, 2021		
	On Financial Assets measured at fair value through OCI	On Financial Assets measured at Amortised Cost	On Financial Assets classified at fair value through profit or loss	
Interest on Loans	-	1,898.86	-	
Interest income from investments	-	190.63	-	
Interest on Deposits with Banks		103.03	-	
Total	-	2,192.53	-	

21. Dividend Income

(₹ in lakh)

Particulars	For the year ended March 31, 2022	For the year ended March 31, 2021
Dividend income	3.50	1.63
Total	3.50	1.63

22. Fees Income

		(₹ in lakh)
Particulars	For the year ended March 31, 2022	For the year ended March 31, 2021
Management fee	989.48	930.24
Total	989.48	930.24

23. Net Gain on fair value changes

		(< 111 14K1
articulars	For the year ended	For the year ende March 31, 2021
	Watch 31, 2022	Walcii 31, 2021
Net Gain on financial instruments at fair value through profit and loss account :-		
a) On trading portfolio		
- Investments	411.64	459.78
- Derivatives	-	-
- Others	-	-
b) On financial instruments designated at fair value through profit and loss account	-	-
Others	-	-
tal	411.64	459.78
ir Value changes		
-Realised	352.05	143.35
-Unrealised	59.59	316.43
tal	411.64	459.78
1	Net Gain on financial instruments at fair value through profit and loss account :- a) On trading portfolio	Net Gain on financial instruments at fair value through profit and loss account :- a) On trading portfolio - Investments



24. Other income

		(₹ in lakh)
Particulars	For the year ended March 31, 2022	For the year ended March 31, 2021
Bad Debt Recovered	-	10.96
Provision no longer required	105.49	-
Other incomes	1.91	10.59
Total	107.40	21.56

25. Finance Cost

(₹ in lakh)

Particulars	For the year ende	ed March 31, 2022	For the year ende	ed March 31, 2021
	On Financial liabilities measured at fair value through profit or loss			On Financial liabilities measured at Amortised Cost
Interest on Bonds and borrowings	-	648.31	-	940.39
Other interest expense	-	-	-	
Total	-	648.31	-	940.39

26. Net loss on fair value changes

(₹ in lakh)

		(< in lakn)
Particulars	For the year ended March 31, 2022	For the year ended March 31, 2021
A. Net loss on financial instruments at fair value through profit and loss account :-		
a) On trading portfolio		
- Investments	-	-
- Derivatives	-	-
- Others	-	-
b) On financial instruments designated at fair value through profit and loss account	-	-
B. Others	-	-
Total		
Fair Value changes		
- Realised	-	-
- Unrealised	-	-
Total	-	-

27. Employee Benefit expenses

₹ in lakh)

		(₹ in lakh)
Particulars	For the year ended March 31, 2022	For the year ended March 31, 2021
Salaries and wages including bonus	437.50	381.30
Post employment benefits	8.07	7.88
Other Employee Benefits	10.39	10.15
Total	455.96	399.34

28. Impairment on financial instruments

Particulars	For the year ended	d March 31, 2022	For the year ended March 31, 2021	
	On Financial instruments measured at fair value through OCI	On Financial instruments measured at Amortised Cost	On Financial instruments measured at fair value through OCI	On Financial instruments measured at Amortised Cost
Loans and Advances	-	1,073.59	-	675.25
Other Receivable	-	-	-	-
General Provision (COVID-19)	-	-	-	78.30
Total	-	1,073.59	-	753.55



29. Other expenses

		(₹ in lakh)
Particulars	For the year ended	For the year ended
	March 31, 2022	March 31, 2021
Rent, taxes and energy costs	178.34	177.83
Repairs and maintenance	42.15	41.91
Printing & Stationery	3.16	2.22
CSR Expenses	-	5.42
Postage & Telephone	2.39	2.60
Advertisement and publicity	4.30	3.02
Travelling & Conveyance	3.03	2.24
Director's fees, allowances and expenses	13.05	11.76
Auditor's fees and expenses*	7.42	7.18
Legal and Professional charges	77.96	66.73
Insurance	0.62	0.25
Bad Debts Written Off	-	897.52
Other expenditures	7.63	9.70
Total	340.05	1,228.37

^{*} Refer note 34 for details on payment to auditors.

30. Trade Receivables aging schedule

						(₹ in lakh)
	Outst	_	ollowing perion		9	
Particulars	Less than 6 months	6 months - 1 year	1-2 years	2-3years	More than 3 years	Total
(i) Undisputed Trade receivables – considered good	12.43	-	-	-	-	12.43
(ii) Undisputed Trade Receivables – which have significant increase in credit risk	-	-	-	-	-	-
(iii) Undisputed Trade Receivables – credit impaired	-	-	-	-	-	-
(iv) Disputed Trade Receivables– considered good	-	-	-	-	-	-
(v) Disputed Trade Receivables – which have significant increase in credit risk	-	-	-	-	-	-
(vi) Disputed TradeReceivables – credit impaired	-	-	-	-	-	-

31. Trade Payable aging schedule

	Outstanding for following periods from due date of payment#				
Particulars	Less than 1 year	1-2 years	2-3 years	More than 3 years	Total
(i) MSME	-	-	-	-	-
(ii) Others	20.52	2.83	1.90	0.00	25.25
(iii) Disputed dues – MSME	-	-	-	-	-
(iv) Disputed dues - Others	-	-	-	-	-



32. Corporate Social Responsibility (CSR)

Where the company covered under section 135 of the companies act, the following shall be disclosed with regard to CSR activities:-

(₹ in lakh)

Particulars	For the year ended March 31, 2022	For the year ended March 31, 2021
(a) amount required to be spent by the company during the year,	NIL	NIL
(b) amount of expenditure incurred amount of expenditure incurred	NIL	NIL
(c) shortfall at the end of the year shortfall at the end of the year	NIL	NIL
(d) total of previous years shortfall total of previous years shortfall	NIL	NIL
(e) reason for shortfall reason for shortfall	N.A.	N.A.
(f) nature of CSR activities nature of CSR activities	-	-

- (g) details of related party transactions, e.g., contribution to a trust controlled by the company in relation to CSR expenditure as per relevant Accounting Standard, details of related party transactions, e.g., contribution to a trust controlled by the company in relation to CSR expenditure as per relevant Accounting Standard,
- (h) where a provision is made with respect to a liability incurred by entering into a contractual obligation, the movements in the provision during the year should be shown separately.where a provision is made with respect to a liability incurred by entering into a contractual obligation, the movements in the provision during the year should be shown separately.

Note: Since the contribution for the year (2020-2021) was NIL the company was not required to spend any CSR amount. However the company had made voluntary contribution and spend during the financial year Rs. 5,00,000/-towards CSR activities i.e. purchase of sight saving equipment alongwith patien unit for the centre from Ramakrishna Mission Tuberculosis and Medical Centr, Delhi, during the year on the request received from IFCI Social Foundation.



IND AS -12 Income tax - Disclosures

33. (a) Deferred tax balances				
The following is the analysis of deferred tax assets/(liabilities) p	resented in the bal	ance sheet:		(₹ in lakh)
Particulars		31st Ma	As at rch, 2022 31st	As at t March, 2021
Deferred tax assets			4,998.20	4,720.74
Deferred tax liabilities			(134.81)	(19.99)
Deferred Tax Asset / (Liabilities) (Net)			4,863.39	4,700.75
				(₹ in lakh)
Particulars	As at March 31 2020	Movement Recognised in Statement of Profit and Loss	Movement Recognised in other comprehensive income	As at 31st March, 2021
Deferred tax (liabilities)/assets in relation to:				
Property, plant and equipment and Intanigble Assets	(0.65)	(0.01)	-	(0.65)
Fair value of Investments	68.70	(88.03)	-	(19.33)
Defined benefit obligation	71.09	(3.00)	4.12	72.20
Impairment on Financial Instuments	3,022.28	187.85	-	3,210.13
Tax Losses	1,454.11	(156.43)	-	1,297.68
MAT Credit	-	90.06		90.06
Provision of Covid-19	28.87	21.78	-	50.66
Deferred Tax Asset / (Liabilities) (Net)	4,644.40	52.24	4.12	4,700.75
Particulars	As at March 31 2021	Movement Recognised in Statement of Profit and Loss	Movement Recognised in other comprehensive income	As at 31st March, 2022
Deferred tax (liabilities)/assets in relation to:				
Property, plant and equipment and Intanigble Assets	(0.65)	0.34	-	(0.32)
Fair value of Investments	(19.33)	(115.16)	-	(134.49)
Defined benefit obligation	72.20	11.85	(5.62)	78.44
Impairment on Financial Instuments	3,210.13	300.57	-	3,510.71
Tax Losses	1,297.68	-	-	1,297.68
MAT Credit	90.06	-		90.06
Provision of Covid-19	50.66	(29.35)	-	21.31
Deferred Tax Asset / (Liabilities) (Net)	4,700.75	168.26	(5.62)	4,863.39

Note : deferred tax assets has not been created on last year losses

	33. (b)	Current	Tax	reconci	lation
--	---------	---------	-----	---------	--------

The following is the analysis of Current tax assets/(liabilities) presented in the balance sheet:		(₹ in lakh)
Particulars	As at	As at
	31st March, 2022	31st March, 2021
Opening Balance Assets/(Liabilities)	455.84	458.39
Provision made during the year	(7.80)	(90.06)
Income tax paid during the year	158.29	87.51
Closing Balance Assets/(Liabilities)	606.32	455.84

34. Payment to Auditors

		(₹ in lakh)	
Particulars	For the year ended	For the year ended	
	March 31, 2022	March 31, 2021	
Audit Fees	3.87	5.45	
Certification and other services	2.80	1.38	
Reimbursement of Expenses	0.12	-	
Total	6.78	6.83	



35. Details of corporate social responsibility expenditure

		(₹ in lakh)
Particulars	For the year ended	For the year ended
	March 31, 2022	March 31, 2021
a) Gross amount required to be spent by the company for respective financial year	-	5.42
Amount Transfer to IFCI Social foundation	-	5.00
PM Care fund	-	0.42
Construction/ Acquisition of Assets	-	-

36. Contingent liabilities and commitments (to the extent not provided for)

			(₹ in lakh)
Pa	rticulars	As at	As at
		31st March, 2022	31st March, 2021
A.	Contingent Liabilities		
	Claims not acknowledged as debts	NIL	NIL
	Total	-	
	Considering the current status of the pending litigation cases, no material March 31, 2022	financial impact is expected on the f	inancial statements as on
B.	Commitments		
(i)	Estimated amount of contract (including lease contract) remaining to be executed on capital account (net of advances)		
(ii)	Undrawn Commitments	500.00	500.00
	Total	500.00	500.00

Contingent assets

There are no contingent assets during the year and the corresponding previous reporting years.

37. Expenditure/Income in Foreign Currencies:

There is no foreign currency Expenditure/income in current as well as in preceeding reporting years

38. Employee benefits

The Company operates the following post-employment plans -

Defined contribution plan

The Company makes monthly contribution towards Provident Fund which is a defined contribution plan. The Company has no obligations other than to make the specified contributions. The contributions are charged to the Statement of Profit and Loss as they accrue. The amount recognised as expense towards such contribution are as follows: (₹ in lakh)

	For the year ended March 31, 2022	For the year ended March 31, 2021
Contribution to Provident Fund	8.05	7.85

Defined Benefit plan

A. Gratuity

Gratuity liablity has been determined and accounted on the basis acturial valuation carried out as at March 31, 2020

Based on the actuarial valuation obtained in this respect, the following table sets out the status of the gratuity plan and the amounts recognised in the Company's financial statements as at balance sheet date:

(₹ in lakh)

	For the year ended March 31, 2022	For the year ended March 31, 2021
Net defined benefit liability	117.22	117.76

(a) Funding

The scheme is fully funded with Life Insurance Corporation of India (LIC). The funding requirements are based on the gratuity fund's actuarial measurement framework set out in the funding policies of the plan. The funding of the plan is based on a separate actuarial valuation for funding purposes for which the assumptions may differ from the assumptions set out in Section "d" below. Employees do not contribute to the plan. The expected contributions to gratuity plan for the year ending 31 March 2023 is INR 21.69 lakh.

(b) Reconciliation of the net defined benefit (asset) / liability

The following table shows a reconciliation from the opening balances to the closing balances for net defined benefit (asset) liability and its components:



(₹ in lakh)

	For the y	ear ended N	/larch 31, 2022	For the y	For the year ended March 31, 2021		
	Defined benefit obligation	Fair value of plan assets	Net defined benefit (asset)/ liability	Defined benefit obligation	Fair value of plan assets	Net defined benefit (asset)/ liability	
Balance at the beginning of the year	216.78	99.02	117.76	202.82	88.88	113.94	
Included in profit or loss							
Current service cost	13.52	-	13.52	13.47	-	13.47	
Past service cost including curtailment Gains/Losses	-	-	-	-	-	-	
Interest cost (income)	14.74	(7.70)	7.04	15.03	(6.28)	8.75	
	28.26	(7.70)	20.56	28.51	(6.28)	22.23	
Included in Other comprehensive income							
Remeasurements loss (gain)	-	-	-	-	-	-	
- Actuarial loss (gain) arising from:	-	-	-	-	-	-	
- demographic assumptions	-	-	-	-	-	-	
- financial assumptions	(11.36)	-	(20.19)	(0.24)	-	(14.79)	
- experience adjustment	(7.86)	-	0.97	(14.30)	-	0.25	
- on plan assets	-	-	-	-	-	-	
	(19.22)	-	(19.22)	(14.55)	-	(14.55)	
Other							
Contributions paid by the employer	-	1.88	(1.88)	-	3.86	(3.86)	
Benefits paid directly	-	-	-	-	-	-	
Misc.	-	-	-	-	-	-	
	-	1.88	(1.88)	-	3.86	(3.86)	
Balance at the end of the year	225.82	108.60	117.22	216.78	99.02	117.76	
(c) Plan assets				year ended ch 31, 2022		the year ended March 31, 2021	

Investment with Life insurance Corporation 100% 100%

On an annual basis, an asset-liability matching study is done by the Company whereby the Company contributes the net increase in the actuarial liability to the plan manager (insurer) in order to manage the liability risk.

(d) Actuarial assumptions

Principal actuarial assumptions at the reporting date (expressed as weighted averages):

	For the year ended March 31, 2022	For the year ended March 31, 2021
Discount rate	7.25%	6.80%
Future salary growth	8.50%	8.50%
Withdrawal rate:		
Up to 30 years	3.00%	3.00%
From 31 to 44 years	2.00%	2.00%
Above 44 years	1.00%	1.00%
Retirement Age (in year)	60	60
Mortality		
	100% of IALM (2012-14)	100% of IALM (2012-14)

(e) Sensitivity analysis of significant assumptions

The following table present a sensitivity analysis to one of the relevant actuarial assumption, holding other assumptions constant, showing how the defined benefit obligation would have been affected by changes in the relevant actuarial assumptions that were reasonably possible at the reporting date.

	For the ye March 3	ear ended 31, 2022	For the yearch 3	ear ended 31, 2021
	Increase	Decrease	Increase	Decrease
Discount rate (0.50% movement)	(11.49)	10.68	(11.03)	10.25
Future salary growth (0.50% movement)	10.71	(11.64)	10.28	(11.17)

Although the analysis does not take account of the full distribution of cash flows expected under the plan, it does provide an approximation of the sensitivity of the assumptions shown. Sensitivities due to mortality & withdrawals are not material & hence impact of change due to these not calculated.



(f) Expected maturity analysis of the defined benefit plans in future years

	For the year ended March 31, 2022	For the year ended March 31, 2021
1 year	5.12	4.55
Between 2-5 years	14.87	14.27
6 year onwards	205.83	197.96
Total	225.82	216.78

As at 31st March 2022, the weighted-average duration of the defined benefit obligation was 15.97 years (31st March 2021: 15.08 years).

(g) Discreption of risk exposures

Valuations are based on certain assumptions, which are dynamic in nature and vary over time. As such company is exposed to various risks as follow -

Salary Increases: Actual salary increases will increase the Plan's liability. Increase in salary increase rate assumption in future valuations will also increase the liability.

Investment Risk: If Plan is funded then assets liabilities mismatch & actual investment return on assets lower than the discount rate assumed at the last valuation date can impact the liability.

Discount Rate: Reduction in discount rate in subsequent valuations can increase the plan's liability.

Mortality & disability: Actual deaths & disability cases proving lower or higher than assumed in the valuation can impact the liabilities.

Withdrawals: Actual withdrawals proving higher or lower than assumed withdrawals and change of withdrawal rates at subsequent valuations can impact Plan's liability.

iii. Other long-term employment benefits

The Company provides leave encashment benefits and leave fair concession to the employees of the Company which can be carried forward to future years. Amount recognised in the Statement of Profit and Loss for compensated absences is as under-

	For the year ended March 31, 2022	For the year ended March 31, 2021
Amount recognised in Statement of Profit and Loss		
Leave encashment	17.90	24.14
Leave fair concession	42.92	5.02

39. Related party disclosure

Name of the related party and nature of relationship:-	Т	Name of ti	ne related p	party and	nature of	relationship:-	
--	---	------------	--------------	-----------	-----------	----------------	--

Name of the related party and	Name of the related party and nature of relationship:-					
. Nature of Relationship	Name of the Related Party					
Holding company	IFCI Limited					
Fellow Subsidiaries	IFCI Financial Services Ltd. (IFIN)					
	IFCI Factors Ltd. (IFL)					
	IFIN Securities Finance Limited (indirect control through IFIN)					
	IFCI Social Foundation (Trust)					
	Stock Holding Corporation of India Ltd.					
Associates	Venture Capital Fund for Backward Classes (VCFBC)					
	Associates held for sale					
	Sharon Solutions Ltd					
	Daaj Hotels & Resorts Pvt Ltd					
	Titan Energy System Ltd					
Key Managerial Personnel	(i) Shri Shakti Kumar - Managing Director (w.e.f 1 October, 2018 - 9 June 2020)					
	(ii) Shri Shivendra Tomar - Managing Director (w.e.f 10 June 2020)					
	(iii) Smt. Indu Gupta - Chief Financial Officer					
	(iv) Smt. Priyanka Munjal - Company Secretary (w.e.f 12 March 2019 - 27 May 2020					
	(v) Rachit Tandon- Company Secretary (w.e.f 20 June 2020)					
Directors	(i) Shri Manoj Mittal - Chairman					
	(i) Shri Sunil Kumar Bansal - Nominee Director					
	(ii) Smt Anjali Kaushik					
	(iii) Shri Anil Kumar Bansal					
	(iv) Shri Ravindra Nath					
	(v) Shri Arvind Kapur					

(vi) Shri Anil Jain



Related party transactions during the year and balance receivable from and payable to related parties as at the balance sheet date:-

Na	me of related party		Nature of transaction	For the year ended March 31, 2022	(₹ in lakh For the year ended March 31, 2021
Α.	Holding			-	-
	IFCI Ltd.	(i)	Rent & Maintenance paid to IFCI Ltd. (Exclusive of taxes and cess)	164.62	164.69
		(ii)	Salaries paid to IFCI for employees deputed by IFCI Ltd. Including PLI	-	11.47
		(iii)	Paid towards other expenses to IFCI	1.57	1.89
	(i		Paid towards IT Services taken from IFCI. (Exclusive of taxes)	17.50	20.00
		(v)	Interest Received and accrued on Bonds subscribed	194.73	190.69
B.	(i) Fellow Subsidiaries				
	IFCI Financial Services Ltd.	(i)	Brokerage/ Professional fee paid	0.87	0.07
	Stock Holding Corporation of India Ltd.	(i)	Brokerage/ Professional fee paid	0.12	0.21
	IFCI Factors Ltd. (IFL)	(i)	Salaries paid for employees deputed	1.54	-
	(ii) Associates				
	VCFBC (i)		Management Fee	55.90	53.89
C	Trust incorporated for CSR activity:				
	IFCI Social Foundation (i)		CSR contribution	-	5.00
D.	Key Managerial Personnel : Managerial				
	(i) Shri Shakti Kumar - Managing Directo	-	11.47		
	(ii) Shri Shivendra Tomar - Managing Director (w.e.f 10 June 2020)			-	-
	(iii) Smt. Indu Gupta - Chief Financial Officer			39.65	33.49
	(iv) Smt. Priyanka Munjal - Company Secr	etary	(w.e.f 12 March 2019 - 27 May 2020)	-	1.88
	(v) Rachit Tandon- Company Secretary (w	.e.f 20	0 June 2020)	16.08	9.63
	Directors - sitting fees				
	(i) Smt Anjali Kaushik			1.61	1.81
	(ii) Shri Anil Kumar Bansal			1.99	1.10
	(iii) Shri Ravindra Nath			2.03	2.27
	(iv) Shri Subhash Chandra Kalia			0.85	2.36
	(v) Shri Arvind Jain			1.34	-
	(vi) Shri Ajay Kumar Kapur			1.10	-
E.	Balance Outstanding with the related party during the period: -				
	IFCI Ltd.	(i)	Payable to IFCI towards salary of employees deputed by IFCI	-	-
		(ii)	Interest accrued on Bonds - IFCI Ltd.	898.22	735.12
		(iii)	Bonds Subscribed & outstanding	1,000.00	1,500.05
		(iv)	IT Services from IFCI	2.76	2.76
	VCFBC	(i)	Management Fees	-	-
	Total			1,900.98	2,237.93
F.	Key management personnel compensat	ion			
•	Short-term employee benefits			55.73	44.99
	Post-employment defined benefit			29.40	28.27
	Compensated absences			21.90	21.02
	Total Compensation			107.03	94.28



40. Leases

i. Disclosure for INDAS 116 (Leases)

On March 30, 2019, the Ministry of Corporate Affairs (MCA) notified new Ind AS on leases, Indian Accounting Standard (Ind AS) 116 applicable from 01/04/2019. Ind AS 116 has been implemented w.e.f. April 1, 2019 and the associated disclosure requirements are applicable for financial statements for the year ended March 31, 2020. As per the Standard it is optional to apply the standard for short term leases (period of 12 months or less). Since the lease agreements are for a period of 11 months, company has availed the exemption of short term leases.

ii. Amounts recognised in profit or loss

During the year ended 31st March 2022, rental expenses of ₹ 178.34 lakhs (31st March 2021: ₹ 177.83 lakhs) have been recognised in profit and loss statement.

41. Earnings per share (EPS)			
	Units	As at 31st March, 2022	As at 31st March, 2021
(a) Profit Computation for Equity shareholders			
Net profit as per Statement of Profit & Loss	₹ in lakh	(282.68)	258.16
Net profit for Equity Shareholders	₹ in lakh	(282.68)	258.16
(b) Weighted Average Number of Equity Shares outstanding	Nos in lakh	603.71	603.71
Earnings Per Share (Weighted Average)			
Basic	₹	(0.47)	0.43
Diluted	₹	(0.47)	0.43

^{*} There are no potential equity shares outstanding as on 31st March 2022.

Out of the above 6,03,71,008 (previous year 6,03,71,008) equity shares of Rs. 10 each the holding company namely IFCI LTD holds 5,95,21,008 equity shares i.e 98.59%.

42. As on March 31, 2022 there were no events or changes in circumstances which indicate any impairment in the assets as defined by Ind AS 36 - "Impairment of Assets".

43. Operating segments

a. The MD of the Company has been identified as the Chief Operating Decision Maker (CODM) as defined by Ind AS 108, "Operating Segments." The Company's operating segments are established in the manner consistent with the components of the Company that are evaluated regularly by the Chief Operating Decision Maker as defined in 'Ind AS 108 - Operating Segments.' The Company is engaged primarily in Management of Venture funds and the business of financing and they are separate reportable segments as per Ind AS 108.

b. Information about geographical areas:

The entire revenue of the Company is from customers who are domiciled in India. Also, all the assets of the Company are located in India.

c. Information about major customers (from external customers):

The Company earns 10% or more of Company's revenue from the following customer:

S.No Particulars	For the Year ended 31st March, 2022	For the Year ended 31st March, 2021
1 Venture Capital Fund for Scheduled Castes	933.58	876.35

d. Segment Information

The Company has identified business segments as its primary segment. Business segments are primarily Financing Activity and Management of Funds. Revenues and expenses directly attributable to segments are reported under each reportable segment. Expenses which are not directly identifiable to each reportable segment have been allocated on the basis of associated revenues of the segment and manpower efforts. All other expenses which are not attributable or allocable to segments have been disclosed as unallocable expenses. Assets and liabilities that are directly attributable or allocable to segments are disclosed under each reportable segment. All other assets and liabilities are disclosed as unallocable. Fixed assets that are used interchangeably amongst segments are not allocated to primary and secondary segments.



(₹ in lakh)

	For the	year ended Marcl	n 31, 2022	For the year ended March 31, 2021			
Particulars	Business	segments		Business			
	Financing Activity	Fund Management	Total	Financing Activity	Fund Management	Total	
Revenue	944.73	1,008.53	1,953.26	2,653.93	930.24	3,584.17	
Inter-segment revenue	-	-	-	-	-	-	
Total	944.73	1,008.53	1,953.26	2,653.93	930.24	3,584.17	
Allocable Exp	1,969.03	557.13	2,526.16	1,693.94		1,693.94	
Segment result	(1,024.30)	451.40	(572.90)	960.00	930.24	1,890.24	
Unallocable expenses (net)	-	-	-	-	-	1,634.72	
Operating income	(1,024.30)	451.40	(572.90)			255.52	
Other income (net)	107.15	0.25	107.40			21.56	
Profit before taxes	(917.14)	451.64	(465.50)			277.08	
Tax expense			168.26			(29.59)	
Net profit after Tax			(297.25)			247.49	

(₹ in lakh)

	For the	year ended Mar	ch 31, 2022	For the year ended March 31, 2021			
Particulars	Business	segments		Business segments			
raruculars	Financing Activity	Fund Management	Total	Financing Activity	Fund Management	Total	
Segment assets	13,511.00	12.43	13,511.00	19,965.98	-	19,965.98	
Unallocable assets	-	-	4,868.51	-	-	4,718.12	
Total assets	-	-	18,379.50	-	-	24,684.10	
Segment liabilities	18,363.20	-	18,363.20	24,674.85	-	24,674.85	
Unallocable liabilities	-	-	16.30	-	-	9.25	
Total liabilities			18,379.50			24,684.10	
Other information							
Capital expenditure (allocable)		-	-		-	-	
Capital expenditure (unallocable)	8.42	-	8.42	1.33	-	1.33	
Depreciation and amortisation (allocable)	-	-	-	-	-	-	
Depreciation and amortisation (unallocable)	8.25	-	8.25	7.01	-	7.01	
Other significant non-cash expenses (allocable)	-	_	_	-	-	-	
(Provision for Bad & Doubtful Assets and Std Assets)							
Other significant non-cash expenses (unallocable)	-	-	-	-	-	-	

Geographical Segments:

The operations of the company are conducted within India and there is no separate reportable geographical segment.

44. Financial instruments - fair value and risk management

A. Financial instruments by category

The following table shows the carrying amounts and fair values of financial assets and financial liabilities.

		As at 31st March, 2022				
Particulars	Note. No.	FVTPL	"Amortisedcost"			
Financial assets:						
Cash and cash equivalents	2	-	11.44			
Bank balance other than above	3	-	442.59			
Receivables	4	-	35.17			
Loans	5	-	8,506.02			
Investments	6	1,238.49	1,898.22			
Other financial assets	7	-	8.01			
		1,238.49	10,901.45			



Particulars	Note. No.	FVTPL	"Amortised cost"
Financial liabilities:			
Trade payables	14	-	25.25
Debt securities	15	-	1,305.20
Borrowings (other than debt securities)	16	-	-
Other financial liabilities			
		-	1,330.45

(₹ in lakh)

		As at 31st March, 2021				
Particulars	Note. No.	FVTPL	"Amortised cost"			
Financial assets:						
Cash and cash equivalents	2	-	249.54			
Bank balance other than above		-	3,316.77			
Receivables	3	-	18.91			
Loans	4	-	11,306.56			
Investments	5	1,577.88	2,277.12			
Other financial assets	6	-	10.05			
		1,577.88	17,178.95			
Financial liabilities:						
Trade payables	12	-	24.68			
Debt securities	13	-	7,246.10			
Borrowings (other than debt securities)	14	-	-			
Other financial liabilities						
		-	7,270.79			

B. Fair value hierarchy

This section explains the judgements and estimates made in determining the fair values of the financial instruments that are:

Financial assets and liabilities measured at fair value - recurring fair value measurements

(₹ in lakh)

				(
As at 31st March, 2022	Level 1	Level 2	Level 3	Total
Financial assets:				
Investments				
-Mutual Funds	-	-	-	-
-Equity Instruments-(Listed)	378.96	-	-	378.96
-Equity Instruments-(Non Listed)	-	-	324.66	324.66
-CCD/OCD/OCPS instruments	-	-	-	-
-Units of Venture Funds	-	-	534.87	534.87
	378.96	-	859.53	1,238.49

Assets and liabilities which are measured at amortised cost for which fair values are disclosed

As at 31st March, 2022	Note. No.	Amortised cost	Level 1	Level 2	Level 3	Total
Financial assets:						
Cash and cash equivalents	2	11.44	-	-	11.44	11.44
Bank balance other than above	3	442.59	-	-	442.59	442.59
Receivables	4	35.17	-	-	35.17	35.17
Loans	5	8,506.02	-	-	8,506.02	8,506.02
Investments	6	1,898.22	-	-	1,898.22	1,898.22
Other financial assets	7	8.01	-	-	8.01	8.01
		10,901.45	-	-	10,901.45	10,901.45
Financial liabilities:						
Trade payables	14	25.25	-	-	25.25	25.25
Debt securities	15	1,305.20	-	-	1,305.20	1,305.20
Borrowings (other than debt securities)	16	-	-	-	-	-
Other financial liabilities						
		1,330.45	_	_	1,330.45	1,330.45



Financial assets and liabilities measured at fai	r value - recurring fa	air value measureme	nts			
As at 31st March, 2021			Level 1	Level 2	Level 3	Total
Financial assets:						
Investments						
-Mutual Funds			66.32	-	-	66.32
-Equity Instruments-(Listed)			669.40	-	-	669.40
-Equity Instruments-(Non Listed)			-	-	326.34	326.34
-CCD/OCD/OCPS instruments			-	-	-	-
-Units of Venture Funds			-	-	515.82	515.82
			735.72	-	842.16	1,577.88
Assets and liabilities which are measured at a	mortised cost for wh	nich fair values are d	isclosed			
As at 31st March, 2021	Note. No.	Amortised cost	Level 1	Level 2	Level 3	Total
Financial assets:						
Cash and cash equivalents	2	249.54	-	-	249.54	249.54
Bank balance other than above		3,316.77	-	-	3,316.77	3,316.77
Receivables	3	18.91	-	-	18.91	18.91
Loans	4	11,306.56	-	-	11,306.56	11,306.56
Investments	5	2,277.12	-	-	2,277.12	2,277.12
Other financial assets	6	10.05	-	-	10.05	10.05
		17,178.95	-	-	17,178.95	17,178.95
Financial liabilities:						
Trade payables	12	24.68	-	-	24.68	24.68
Debt securities	13	7,246.10	-	-	7,246.10	7,246.10
Borrowings (other than debt securities)	14	-	-	-	-	-
Other financial liabilities						
		7,270.79	-	_	7,270.79	7,270.79

C. Valuation framework

The Company measures fair values using the following fair value hierarchy, which reflects the significance of the inputs used in making the measurements.

Level 1: Inputs that are quoted market prices (unadjusted) in active markets for identical assets or liabilities.

Level 2: The fair value of financial instruments that are not traded in active markets is determined using valuation techniques which maximize the use of observable market data either directly or indirectly, such as quoted prices for similar assets and liabilities in active markets, for substantially the full term of the financial instrument but do not qualify as Level 1 inputs. If all significant inputs required to fair value an instrument are observable the instrument is included in level 2.

Level 3: If one or more of the significant inputs is not based in observable market data, the instruments is included in level 3. That is, Level 3 inputs incorporate market participants' assumptions about risk and the risk premium required by market participants in order to bear that risk. The Bank develops Level 3 inputs based on the best information available in the circumstances.

Financial instruments valued at carrying value

The respective carrying values of certain on-balance sheet financial instruments approximated their fair value. These financial instruments include cash in hand, balances with other banks, trade receivables, trade payables and certain other financial assets and liabilities. Carrying values were assumed to approximate fair values for these financial instruments as they are short-term in nature and their recorded amounts approximate fair values or are receivable or payable on demand.

45. Financial risk management

The Company's activities exposure it to credit risk, liquidity risk, market risk and operational risk.

A. Risk management framework

"The Company's Board of Directors has overall responsibility for the establishment and oversight of the Company's risk management framework. The Board of Directors has established the risk management committee, which is responsible for developing and monitoring the Company's risk management policies.

Efficient and timely management of risks involved in the Company's activities is critical for the financial soundness and profitability of the Company. Risk management involves the identifying, measuring, monitoring and managing of risks on a regular basis. The objective of risk management is to increase shareholders' value and achieve a return on equity that is commensurate with the risks assumed.



The Company's risk management policies are established to identify and analyse the risks faced by the Company, to set appropriate risk limits and controls and to monitor risks and adherence to limits. Risk management policies and systems are reviewed regularly to reflect changes in market conditions and the Company's activities.

The Audit Committee oversees how management monitors compliance with the Company's risk management policies and procedures, and reviews the adequacy of the risk management framework in relation to the risks faced by the Company. The Audit Committee is assisted in its oversight role by internal audit department, which undertakes required management controls."

B. Credit risk

Credit risk arises from loans and advances, cash and cash equivalents, investment in debt securities and deposits with banks and financial institutions and any other financial assets. Credit risk is the risk of financial loss to the Company if a customer or counter party to a financial instrument fails to meet its contractual obligations, and arises principally from the Company's asset on finance and trade receivables from customers; loans and investments in debt securities. The carrying amounts of financial assets represent the maximum credit risk exposure.

a) Credit risk management

"The Company's exposure to credit risk is influenced mainly by the individual characteristics of each customer. However, management also considers the factors that may influence the credit risk of its customer base, including the default risk associated with the industry. A financial asset is 'credit-impaired' when one or more events that have a detrimental impact on the estimated future cash flows of the financial asset have occurred. Evidence that a financial asset is credit-impaired includes the following observable data:

- significant financial difficulty of the borrower or issuer;
- a breach of contract such as a default or past due event;
- the restructuring of a loan or advance by the Company on terms that the Company would not consider otherwise; or
- it is becoming probable that the borrower will enter bankruptcy or other financial re-organization; "

The risk management committee has established a credit policy under which each new customer is analyzed individually for credit worthiness before the Company's standard payment and delivery terms and conditions are offered. The Company's review includes external ratings, if they are available, background verification, financial statements, income tax returns, credit agency information, industry information, etc. Credit limits are established for each customer and reviewed quarterly.

"The company determines significant increase in credit risk on a financial asset subject to impairment requirements as per expected credit loss method if the cash flows from the financial instrument are overdue by 30 days or more. The company considers default when the principal or interest cash flows on a financial asset is overdue by 90 days or more. The company provides lifetime expected credit losses on financial assets that are overdue by 30 or more. Financial assets that are overdue by 90 days or more are considered to be credit-impaired.

The company recognises interest on effective interest rate for all financial assets whether credit-impaired or nor credit-impaired. For credit-impaired financial assets, interest is recognised on the the carrying amount remaining after deducting loss allowance. For the purposes of calculating expected credit losses, the company groups the financial assets based on similarity of type of financial asset such as coporate loan or personal loan, type of security such as loan against property and loan against shares, credit rating as at the reporting date and schedule of payment contractually specified such as monthly or quarterly. However, the credit losses are calculated on individual instrument level and not group level.

The credit loss calculated at individual instrument level is then adjusted for the probability that the party may default with 12 months if the financal asset is overdue by less than 30 days and also by the risk weights based on gross exposure that includes loan commitments and credit risk rating grades. The company considers GDP growth rate and unempoyment rate over a period of 10 years. Empirically, there is a negative correlation between GDP growth rate and non-performing asset rate and a positive correlation between unemployment rate and non-performing asset rate. Any negative effect of GDP growth rate and unemployment rate is adjusted in the risk weights applied to the the credit loss calculated at instrument level. "

"The company calculates credit loss based on the regression analysis of contractual and actual cash flows till the end of the reporting period. The calculation of credit loss looks into the future, that is after the end of the reporting period by considering contractual and actual cash flows till the end of latest month for which receipt information is available.

Actual cash flows beyond the month for which the receipt information is available is estimated based on regression equation. Credit loss is the present value of cash shortfalls from the end of the reporting period to the end of the contractual period. The adjusted credit loss is then compared with the present value of the collateral as on the reporting date and estimate of legal costs to be incurred for realisaation of security to determine the expected credit losses to recognised as loss allowance.

The present value of the collateral and legal costs is estimated beyon the contractual period if required. Any increase / decrease in loss allowance for financial assets measured at amortised cost is recognised in profit or loss for the period. Expected credit losses are considered based on the credit rating as at the end of the reporting period. Therefore, any change in the credit rating for that instrument may result in change in the risk weights applied to the credit loss calculated based on regression analysis of the contractual and actual cash flows over the period of the contract."



b) Significant increase in credit risk

The Company continuously monitors all assets subject to ECLs. In order to determine whether an instrument or a portfolio of instruments is subject to 12 months ECL or life time ECL, the Company assesses whether there has been a significant increase in credit risk since initial recognition and required steps are taken.

c) Provision for expected credit losses

The Company's exposure to credit risk for Loan and advances, trade receivables and other financial assets by type of counterparty is as follows.

The Company has applied a three-stage approach to measure expected credit losses (ECL). Assets migrate through following three stages based on the changes in credit quality since initial recognition:

- (a) Stage 1: 12- months ECL: For exposures where there is no significant increase in credit risk since initial recognition and that are not credit-impaired upon origination, the portion of the lifetime ECL associated with the probability of default events occurring within the next 12- months is recognized.
- (b) Stage 2: Lifetime ECL, not credit-impaired: For credit exposures where there has been a significant increase in credit risk since initial recognition but are not credit-impaired, a lifetime ECL is recognized.
- (c) Stage 3: Lifetime ECL, credit-impaired: Financial assets are assessed as credit impaired upon occurrence of one or more events that have a detrimental impact on the estimated future cash flows of that asset. For financial assets that have become credit-impaired, a lifetime ECL is recognized and interest revenue is recognized.

At each reporting date, the Company assesses whether there has been a significant increase in credit risk of its financial assets since initial recognition by comparing the risk of default occurring over the expected life of the asset. In determining whether credit risk has increased significantly since initial recognition, the Company uses information that is relevant and available without undue cost or effort. This includes the Company's internal credit rating grading system, external risk ratings and forward-looking information to assess deterioration in credit quality of a financial asset.

d) Cash and cash equivalents

The Company holds cash and cash equivalents of Rs.11.44 lakh at 31st March 2022 (31st March 2021: Rs.249.54 lakh). The cash and cash equivalents are held with scheduled commercial banks. Impairment on cash and cash equivalents has been measured on the 12-month expected loss basis and ECL on cash and cash equivalent has been estimated at NIL in view of creditbility of banks.)

e) Receivable

Trade Receivable stands at Rs.12.43 lakh as on 31st March 2022, Rs.7.26 lakh as at 31st March 2021. Other Receivable stands at Rs.22.74 lakh as on 31st March 2022 Rs.11.65 lakh as at 31st March 2021.

f) Investment in Debt Security

The company holds investment in listed bonds of the holding company (IFCI LTD) and the intends to hold the same till maturity to reep the benefit of contralual interest. The same has been carried at amortised cost and no ECL is estimated on it.



Table showing movements in loss allowance for the years ended 31st March, 2022 and 31st March, 2021 (Paragraph 35H and 35I of Ind AS 107)

						(₹ in lakh)
	Categories	of Financial As	ssets for Expe	cted Credit Los	s Allowance	
			Lifetime ECL			
Particulars	12-month ECL (A)	Lifetime ECL not Credit Impaired (B)	Credit Impaired but not purchased or originated credit impaired (C)	d Trade Receivables, Contract Assets and Lease Receivables (D)	Purchased / Orginater Credit Impaired (E)	Total (F) = (A + B + C + D + E)
ECL as on 1 April 2020 (a)	15.84	930.38	9,917.48	-	-	10,863.70
Add:						
Increase due to financial assets originated or acquired during the year ended 31 March 2021 (b)	-	-	-	-	-	-
Due to Modification of Cash Flows (c)	-	-	-	-	-	-
Transfer from one category to another (d)	-	-	934.46	-	-	934.46
Less:						
Decrease due to loans derecognised on full payment and no loan commitment (e)	-	-	868.08	-	-	868.08
Due to write off of loans (f)	-	-	-	-	-	-
Transfer from one category to another (g)	4.08	930.38	-	-	-	934.46
Change in ECL for other than Recovery on loans outstanding on 01 April 2020 and on 31 March 2021 (h) = (b + c + d - e - f - g)	(4.08)	(930.38)	66.38	-	-	(868.08)
ECL after increase / decrease on loans outstanding on 01 April 2020 and on 31 March 2021 (i) = (a + h)	11.75	-	9,983.86	-	-	9,995.62
Other Changes including changes in rating, changes in security value, recovery on regular basis etc. (j)	(5.11)	_	1,548.44		_	1,543.33
ECL as on 31 March 2021 (k) = (i) + (j)	6.64		11,532.30			11,538.95
Add:	0.04		11,332.30			11,556.55
Increase due to financial assets originated or acquired during the year ended 31 March 2022 (I)	-	-	-	-	-	-
Due to Modification of Cash Flows (m)	-	-	-	-	-	-
Transfer from one category to another (n)	-	-	-	-	-	-
Less:	-					
Decrease due to loans derecognised on full payment and no loan commitment (o)	-	-	-	-	-	-
Due to write off of loans (p)	-	-	-	-	-	-
Transfer from one category to another (q)	-	-	97.22	-	-	97.22
Change in ECL for other than Recovery on loans outstanding on 31 March 2021 and on 31 March 2022	-	-	(97.22)	-	-	(97.22)
(r) = (l + m + n - o - p - q) ECL after increase / decrease on loans outstanding on 31 March 2021 and	6.64	-	11,435.08	-	-	11,441.72
31 March 2022 (s) = (k + r) Other Changes including Recovery on regular basis for the year ended 31 March 2022 (t)	(4.40)	-	1,182.04	-	-	1,177.65
ECL as on 31 March 2022 (u) = (s) + (t)	2.25	-	12,617.12	-	-	12,619.37



Table showing effect of collateral on the amounts arising from expected credit losses (Paragraph 35K and 36 of Ind AS 107)

(₹ in lakh)

Particulars	As on 31 March 2020 (A)	As on 31 March 2021 (B)	Impairment Loss/ -Gain for the year ended 31 March 2020 (C) = (A) - (B)	As on 31 March 2022 (C)	Impairment Loss/ -Gain for the year ended 31 March 2022 (D) = (C) - (B)
Maximum exposure to credit risk before considering collateral for financial assets					
subject to impairment as per ECL (a)	22,741.33	19,865.32	2,876.02	20,554.46	689.14
Present Value of Collateral net of present value of legal costs for financial assets subject to impairment as per ECL (b)	20,075.83	14,150.31	5,925.52	8,950.27	(5,200.03)
Maximum exposure to credit risk of financial assets on which no loss allowance					
has been recognised because of colllateral (c)	2,798.83	1,199.83	1,599.00	1,094.20	(105.63)
Present Value of Collateral net of present value of legal costs of financial assets on which no loss allowance has been recognised because of collateral (d)	10,997.02	7,023.77	3,973.25	2,109.39	(4,914.39)
Maximum exposure to credit risk before consdering collateral on financial assets on which loss allowance has been recognised (e) = (a) - (c)	19,942.50	18,665.48	1,277.02	19,460.26	794.78
Present Value of Collateral net of present value of legal costs of financial assets on which loss allowance has been recognised because of collateral (f) = (b) - (d)	9,078.80	7,126.54	1,952.27	6,840.89	(285.65)
Total (g) = (e) - (f)	10,863.70	11,538.95	(675.25)	12,619.37	1,080.42

Description of the nature and quality of the collateral held

Collateral in the form of land, building, plant & machinery, shares of companies are taken as collaterals against loans

Significant changes in the quality of collateral as a result of deterioration or changes in the collateral policies during the reporting period

The collateral is valued from time to time, other than listed shares, which are traded on the Stock Exchanges. The changes observed in the quality of the collateral are due to the prevailing market price, the saleability, demand and supply, changes in government policies and regulations etc.

Outstanding contractual amounts written off during the reporting period and are still subject to enforcement activity (Paragraph 35L of Ind AS 107)

Table showing gross carrying amount of financial asset and exposure to credit risk on loan commitments (Paragraph 35M of Ind AS 107)

Categories	of Financial As	ssets for Expec	ted Credit Loss	s Allowance	
		Lifetime ECL			
12-month ECL (A)	Lifetime ECL not Credit Impaired (B)	Credit Impaired but not purchased or originated credit impaired (C)	Receivables, Contract Assets and Lease	Purchased / Orginated Credit Impaired (E)	Total (F) = (A + B + C + D + E)
891.00	1,945.95	23,227.73	-	-	26,064.69
1,051.61	683.21	21,110.68	-	-	22,845.51
) 160.61	(1,262.74)	(2,117.06)	-	-	(3,219.18)
580.16	-	20,545.23	-	-	21,125.39
ie					
160.61	(1,262.74)	(2,117.06)	-	-	(3,219.18)
	891.00 1,051.61) 160.61 580.16	Lifetime ECL not Credit Impaired (B)	Lifetime ECL	Lifetime ECL	Lifetime ECL not Credit Impaired but not purchased or originated credit impaired (C) Receivables (D)



Disclosure of nature and carrying amount of collateral obtained during the period (Paragraph 38 of Ind AS 107)

Carrying amount of collateral obtained (31st March, 2022)	Rs.206.65 crores
Carrying amount of collateral obtained (31st March, 2021)	Rs.382.35 crores
Carrying amount of collateral obtained (31st March, 2020)	Rs.470.46 crores

Nature of collateral obtained

Either physical property in the form of land, building, plant & machinery, or by way of pledge of promoters' shareholding Policy for disposing off or using them in operations

In case of land, building, plant & machinery, collateral is disposed off by way of legal action either under SRFA&ESI, IBC or DRT. In case of listed shares, the shares are sold on stock exchanges, in the event of any event of default.

C. Liquidity risk

Liquidity risk is the risk that the Company will encounter difficulty in meeting the obligations associated with its financial liabilities that are settled by delivering cash or another financial asset. The Company's approach to managing liquidity is to ensure, as far as possible, that it will have sufficient liquidity to meet its liabilities when they are due, under both normal and stressed conditions, without incurring unacceptable losses or risking damage to the Company's reputation.

The Company aims to maintain the level of its cash and cash equivalents and other highly marketable debt investments at an amount in excess of expected cash outflows on financial liabilities over the next six months. The Company also monitors the level of expected cash inflows on loans together with expected cash outflows on borrowings and other financial liabilities. At 31 March 2019, the expected cash flows from loans and investments maturing within are in tabel below. This excludes the potential impact of extreme circumstances that cannot reasonably be predicted, such as natural disasters.

In addition, the Company maintains the following lines of credit.-

Exposure to liquidity risk

The following are the remaining contractual maturities of financial labilities at the reporting date. The amount are gross and undiscounted, and include contractual interest payments and exclude the impact of netting agreements.

As at 31st March, 2022	Carrying amount as per IND AS	6 month or less	6 months- 1 year	1-3 years	3-5 years	More than 5 years
Non - derivative financial liabilities						
Borrowings	-	-	-	-	-	-
Debt securities issued	1,305.20	8.46	1,086.75	210.00	-	-
Issued loan commitments	-	-	-	-	-	-
TOTAL	1,305.20	8.46	1,086.75	210.00	-	-
Non-derivative financial assets						
Cash and cash equivalents	454.03	12.84	441.19	-	-	-
Loans and advances	8,506.02	373.95	203.97	-	-	7,928.10
Investment securities	3,886.71	150.00	600.00	2,177.18	100.00	859.53
TOTAL	12,846.76	536.79	1,245.16	2,177.18	100.00	8,787.63

	Contractual cash flows							
As at 31st March, 2021	Carrying amount as per IND AS	6 month or less	6 months- 1 year	1-3 years	3-5 years	More than 5 years		
Non - derivative financial liabilities								
Borrowings	-	-	-	-	-	-		
Debt securities issued	7,246.10	2.93	5,957.17	1,076.00	210.00	-		
Issued loan commitments	-	_	-	_	_	-		
TOTAL	7,246.10	2.93	5,957.17	1,076.00	210.00	-		
Non-derivative financial assets								
Cash and cash equivalents	3,566.31	249.54	3,316.77	-	-	-		
Loans and advances	11,306.56	784.67	381.82	561.69	997.19	8,581.19		
Investment securities(incl. "Held for sale")	4,605.00	-	1,485.72	542.00	1,735.12	842.16		
TOTAL	19,477.87	1,034.21	5,184.31	1,103.69	2,732.31	9,423.35		

The inflows/(outflows) disclosed in the above table represents contractual undiscounted cash flows which are not usually closed out before contract maturity.

The interest payments on variable interest rate loans in the table above reflect market forward interest rates at the reporting date and these amounts may change as market interest rates change. Except for these financial liabilities, it is not expected that cash flows included in the maturity analysis could occur significantly earlier, or at significantly different amounts.



D. Market risk

Market risk is the risk that the fair value or future cash flows of financial instruments will fluctuate due to changes in market variables such as interest rates and equity prices. The Company mainly have risk from interest rate which is managed and monitored using sensitivity analysis. All such transactions are carried out within the guidelines set by the Risk Management Committee.

The COVID 19 pandemic has resulted in a significant decrease in economic activities across the country, on account of lockdown. In accordance with the RBI guidance relating to "COVID 19 regulatory package" dated 27th March 2020, the company has offered moratorium to its customer based on requests received.

As the company has two business segments, namely Fund Management and NBFC operations, there will be no major impact on fund management segment but NBFC operation may be impacted due to the uncertainty of the duration and severity of the COVID19 pandemic.

1 Interest rate risk

The Company adopts policy of ensuring that its interest rate exposure will maintain. This is achieved partly by entering into fixed rate instruments and partly by borrowing at a floating rate.

2. Exposure to interest rate risk

The interest rate profile of the Company's interest-bearing financial instruments as reported to the management is as follows:

Particulars	Note Ref	31 March 2022	31 March 2021
Fixed rate instruments			
Financial assets	5,6	11,642.73	15,161.56
Financial liabilities	15	1,305.20	7,246.10
Variable rate instruments		-	-
Financial assets		-	-
Financial liabilities		-	-

2 Currency risk

The functional currency of the Company is Indian Rupees (Rs). The Company is not exposed to foreign currency risk.

3 Price risk

Price risk is the risk that the fair value or future cash flows of a financial instrument will fluctuate because of changes in market prices (other than those arising from interest rate risk or currency risk).

The company's risk management policy is to mitigate the risk by investments in diversified mutual funds and Equity shares.

The company's exposure to price risk due to investments in mutual fund and equity shares is as follows:

Particulars	FY 2021-22	FY 2020-2021
Investment in Mutual Funds and Equity shares	1,238.49	1,577.88

Sensitivity analysis

Particulars	FY 2021-22	FY 2020-2021
Increase or decrease in price by 2%	24.77	31.56

Note - In case of decrease in NAV profit will reduce and vice versa.

46. Capital management

The Company maintains an actively managed capital base to cover risks inherent in the business and is meeting the capital adequacy requirements of the Reserve Bank of India (RBI) of India. The adequacy of the Company's capital is monitored using, among other measures, the regulations issued by RBI from time to time basis.

The Company has complied in full with all its externally imposed capital requirements over the reported period.

The primary objectives of the Company's management is to ensure that the Company complies with externally imposed capital requirements and maintains strong credit ratings and healthy capital ratios in order to support its business and to maximise shareholder value.

Refer Note 1 for objective and policies

Regulatory capital

The Company's regulatory capital consists of the sum of the following elements:

- Common equity Tier 1 (CET1) capital, which includes ordinary share capital, related share premium, retained earnings and reserves after
 adjustment for dividend declared and deduction for intangible assets and other regulatory adjustments relating to items that are not
 included in equity but are treated differently for capital adequacy puposes.
- Tier 2 capital, which includes provision for standard assets.



(₹ in lakh)

B 41 1			(\ III laki
Particulars	Note	As at	As at
	Ref. No.	31st March, 2022	31st March, 2021
Common equity Tier 1 (CET1) capital			
Ordinary share capital	20	6,037.10	6,037.10
Share premium	21	4,747.90	4,747.90
Retained earnings	21	2,709.25	2,992.80
Other reserves (including u/s 45 IC of RBI Act)	21	3,179.96	3,179.09
Deductions:			
Intangible assets	11	(0.00)	(0.00)
Deferred tax other than temporary differnces	9	(4,863.39)	(4,700.75)
Adjustment of Bonds with Group Company		(717.13)	(1,051.51)
		11,093.70	11,204.63
Tier 2 capital instruments			
General Provision including provision for standard assets		2.25	6.64
		2.25	6.64
Total regulatory capital		11,095.94	11,211.28
Tier 1 capital		11,093.70	11,204.63
Risk weighted assets		11,981.48	14,900.80
CRAR (%)		92.61%	75.24%
CRAR -Tier I Capital (%)		92.59%	75.19%
CRAR -Tier II Capital (%)		0.02%	0.04%

47. Maturity analysis of assets and liabilities

The table below shows an analysis of assets and liabilities analysed according to when they are expected to be recovered or settled.

		As at	31st March	, 2022	As at	31st March	ı, 2021
Part	ticulars	Within 12 months	After 12 months	Total	Within 12 months	After 12 months	Total
I.	ASSETS						
(1)	Financial Assets						
	(a) Cash and cash equivalents	11.44	-	11.44	249.54	-	249.54
	(b) Bank Balance other than (a) above	442.59	-	442.59	3,316.77	-	3,316.77
	(c) Derivative financial instruments	-	-	-	-	-	-
	(d) Receivables	35.17	-	35.17	18.91	-	18.91
	(e) Loans 577.92	577.92	7,928.1	8,506.02	1,166.49	10,140.07	11,306.56
	(f) Investments	-	3,136.71	3,136.71	735.72	3,119.28	3,855.00
	(g) Other Financial assets	-	8.01	8.01	-	10.05	10.05
	Total financial assets	1,067.12	11,072.82	12,139.94	5,487.43	13,269.41	18,756.84
(2)	Non-financial Assets						
	(a) Investment in subsidiaries	-	-	-	-	-	-
	(b) Equity accounted investees	-	-	-	-	-	-
	(c) Current tax assets (Net)	606.32	-	606.32	455.84	-	455.84
	(d) Deferred tax Assets (Net)	-	4,863.39	4,863.39	-	4,700.75	4,700.75
	(e) Investment Property	-	-	-	-	-	-
	(f) Property, Plant and Equipment	-	17.54	17.54	-	17.37	17.37
	(g) Capital work-in-progress	-	-	-	-	-	-
	(h) Other Intangible assets	0.00	0.00	0.00	0.00		
	(i) Other non-financial assets	2.31	-	2.31	3.30	-	3.30
	Total non-financial assets	608.63	4,880.94	5,489.57	459.14	4,718.12	5,177.26
	Assets held for sale	750.00	-	750.00	750.00	-	750.00
	Total assets	2,425.75	15,953.75	18,379.50	6,696.57	17,987.53	24,684.10



		As at	31st March,	2022	As at	31st March	, 2021
Par	rticulars	Within 12 months	After 12 months	Total	Within 12 months	After 12 months	Total
II.	LIABILITIES AND EQUITY						
	LIABILITIES						
(1)	Financial Liabilities						
	Derivative financial instruments						
	(a) Payables						
	(I) Trade Payables						
	(i) total outstanding dues of micro enterprises and small enterprises	-	-	-	-	-	-
	(ii) total outstanding dues of creditors other than micro enterprises and small enterprises	-	-	-	-	-	-
	(II) Other Payables						
	(i) total outstanding dues of micro enterprises and small enterprises	-	-	-	-	-	-
	(ii) total outstanding dues of creditors other than micro enterprises and small enterprises	25.25	-	25.25	24.68	-	24.68
	(b) Debt Securities	627.00	678.20	1,305.20	5,960.10	1,286.00	7,246.10
	(c) Borrowings (Other than Debt Securities)	-	-	-	-	-	-
	(d) Subordinated Liabilities	-	-	-	-	-	-
	(e) Other financial liabilities	-	-	-	-	-	-
	Total financial liabilities	652.25	678.20	1,330.45	5,984.78	1,286.00	7,270.79
(2)	Non-Financial Liabilities						
	(a) Current tax liabilities (Net)	-	-	-	-	-	-
	(a) Provisions	-	358.54	358.54	-	447.18	447.18
	(c) Deferred tax liabilities (Net)	-	-	-	-	-	-
	(b) Other non-financial liabilities	16.30	-	16.30	9.25	-	9.25
	Total non-financial liabilities	16.30	358.54	374.84	9.25	447.18	456.42
	Total Liabilities	668.55	1,036.74	1,705.29	5,994.03	1,733.18	7,727.21
	Net	1,757.20	14,917.01	16,674.21	702.54	16,254.35	16,956.89

RBI DISCLOSURES

NOTE-48 A

The following additional information is disclosed in terms of RBI Circulars:

(a) Capital: (₹ in lakh)

Particulars	As on 31/03/2022	As on 31/03/2021
Capital		
(a) Capital to Risk Assets Ratio (CRAR)	92.61%	75.24%
(b) CRAR – Tier I capital (%)	92.59%	75.19%
(c) CRAR – Tier II capital (%)	0.02%	0.04%
(d) Subordinated debt raised, outstanding as Tier II Capital (Rs.	NIL	NIL
(e) Risk-weighted assets (Rs.):		
(i) On-Balance Sheet Items	11,731.47	14,900.80
(ii) Off-Balance Sheet Items	250.00	-



(₹ in lakh)

Particulars	As on 31/03/2022	As on 31/03/2021
Value of Investment		
Gross Value of Investments	3641.67	4,535.82
Provisions for Depreciation	(245.04)	(69.18)
Net Value of Investments	3,886.71	4,605.00
Movement of prov. held towards dep. on investments		
(i) Opening balance	(69.18)	295.07
(ii) Add : Provisions made during the year	-	
(iii) Less: Write-off/write-back of excess prov. during the year	175.86	364.25
(iv) Closing balance	(245.04)	(69.18)

(c) Maturity Pattern of assets and liabilities

									(₹ in lakh)
	1 Day to 30 Days (1 Mth)	Over 1 Mth to 2 Mths	Over 2 Mth to 3 Mths	Over 3 Mth to 6 Mths	Over 6 Mth to 1 Year	Over 1 Year to 3 Years	Over 3 Years to 5 Years	Over 5 Years	Total
Liabilities									
Borrowing from									
Banks	-	-	-	-	-	-	-	-	-
Market Borrowings	-	-	-	-	-	-	-	-	-
Bonds	-	-	2.85	5.61	1,086.75	210.00	-	-	1,305.21
Total	-	-	2.85	5.61	1,086.75	210.00	-	-	1,305.21
Assets									
Advances	-	-	163.82	210.12	203.97	-	-	7,928.11	8,506.02
Investments									
(incl held for sale)	25.00	25.00	25.00	75.00	600.00	2,177.18	100.00	859.53	3,886.71
Total	25.00	25.00	188.82	285.12	803.97	2,177.18	100.00	8,787.64	12,392.73

(d	(d) Exposures : Exposure to Real Estate Sector (₹ in lakh				
Ca	tegory	As on 31/03/2022	As on 31/03/2021		
a)	Direct Exposure				
	(i) Residential Mortgages-				
	Lending fully secured by mortgages on residential property that is or will be occupied by the borrower or that is rented	1,333.33	1,575.85		
	(ii) Commercial Real Estate-				
	Lending secured by mortgages on commercial real estate (office building retail space, multipurpose commercial premises, multi-family residential buildings, multi-tenanted commercial premises, industrial or warehouse space, hotels, land acquisition, development and construction, etc.). Exposure would also include non-fund based (NFB) limits	1,533.91	1,738.22		
	(iii)Investments in Mortgage Backed Securities (MBS) and other securitised				
	exposures:	Nil	Nil		
	a) Residential				

b) Commercial Real Estate



(e) Loans and advances availed by the non-banking financial company inclusive of interest accrued thereon but not paid:

(₹ in lakh)

	As on 31st	March, 2022	As on 31st March, 2021		
Particulars	O/s	Overdue	O/s	Overdue	
(a) Bank Loans					
(b) Bonds	1,305.20		7,246.10		
TOTAL	1,305.20		7,246.10		

The company has not defaulted in repayment of dues to any bank or bond/ debenture holders.

(f) Provisions and contingencies

(₹ in lakh)

Particulars	As on 31st March, 2022	As on 31st March, 2021
Provision for depreciation on Investment*	-	-
Provision towards NPA	8,856.21	8,091.18
General Provision for COVID-19	-	105.49
Provision for Standard Assets	2.25	6.64
Provision for Reversal of Interest on Interest	-	5.55
Provision for Re-structured Standard Assets	76.60	76.60
Provision for Employee Benefits	281.94	259.54
*All investment has been carried out at Fair Value through Profit & Loss		

All investment has been carried out at Fair Value through Profit & Loss.

(g) Concentration of Advances, Exposures and NPAs:

Concentration of Advances (₹ in lakh)

Particulars	As on 31st March, 2022	As on 31st March, 2021
Total Advances to twenty largest borrowers	15,339.20	16,922.51
Percentage of Advances to twenty largest borrowers to Total Advances		
of the NBFC	100.00%	100.00%

Concentration of Exposures

(₹ in lakh)

Particulars	As on 31st March, 2022	As on 31st March, 2021
Total Exposure to twenty largest borrowers / customers	15,339.20	16,922.51
Percentage of Exposures to twenty largest borrowers / customers to Total Exposure of the NBFC on borrowers / customers	100.00%	100.00%

Concentration of NPAs

(₹ in lakh)

Particulars	As on 31st March, 2022	As on 31st March, 2021
Total Exposure to top four NPA accounts	7,361.17	7,361.17

(h) Sector-wise NPAs

S.N	o. Sector	Percentage of NPAs to Tota	al Advances in that Sector
		As on 31/03/2022	As on 31/03/2021
1	Agriculture & allied activities	Nil	Nil
2	MSME	Nil	Nil
3	Corporate borrowers	96.34%	90.19%
4	Services	Nil	Nil
5	Unsecured personal loans	Nil	Nil
6	Auto loans	Nil	Nil
7	Other Personal Loans	Nil	Nil



(i) Movement of NPA:

(₹ in lakh)

Particulars		As on 31st March, 2022	As on 31st March, 2021
(i)	Net NPAs to Net Advances (%)	91.34%	81.25%
(ii)	Movement of NPAs (Gross)		
	(a) Opening balance	15,261.60	16,542.39
	(b) Additions during the year	-	972.22
	(c) Reductions/write-offs during the year	484.10	2,253.01
	(d) Closing balance	14,777.50	15,261.60
(iii)	Movement of NPAs (Net)		
	(a) Opening balance	7,170.42	8,731.15
	(b) Additions during the year	-	48.98
	(c) Reductions/write-offs during the year	1,249.12	1,609.71
	(d) Closing balance	5,921.30	7,170.42
(iv)	Movement of provisions for NPAs (excluding provisions on stand	lard assets)	
	(a) Opening balance	8,091.18	7,811.24
	(b) Provisions made during the year	889.75	923.24
	(c) Write-off / write-back of excess provisions	124.73	643.30
	(d) Closing balance	8,856.21	8,091.18

- (j) Details of Loan Assets subjected to Restructuring : NIL
- (k) Details of Borrower Limit-Single & Group exceeded by the NBFC because of Gross Exposure: NIL

(I) Disclosure of restructured assets

(₹ in lakh)

Type of restructuring		Other*			
Asset classification		Standard	Substandard	Doubtful	Loss
Restructured accounts as on April 1, 2021	No. of borrowers	1.00	-	2	-
	Amount outstanding	766.00	-	1,688.15	
	Provision thereon	79.66	-	1,013.62	
Fresh restructuring during FY 2021-22	No. of borrowers		-	-	
	Amount outstanding		-	-	-
	Provision thereon		-	-	
Upgradations to restructured standard	No. of borrowers	-	-	-	-
category during FY 21-22	Amount outstanding	-	-	-	-
	Provision thereon	-		-	
Restructured standard advances which cease to attract higher prov. and/or additional risk weight at the end of the	No. of borrowers Amount outstanding		-	-	
FY and hence need not be shown as restructured standard advances at the beginning of the next FY	Provision thereon		-	-	
Downgradation of restructured accounts during the year	No. of borrowers Amount outstanding			-	-
	Provision thereon		_	-	-
Writeoffs / settlement of restructured	No. of borrowers	-		-	
accounts during the year	Amount outstanding	204.31	-	-	
	Provision thereon	3.06	-	(101.16)	
Restructured accounts as on March 31, 2022	No. of borrowers Amount outstanding	1.00 561.69	-	2.00 1,688.15	
	Provision thereon	76.60		1,114.78	

 $^{^{\}star}$ There are no restructured accounts under "CDR Mechanism" and "SME Debt Restructuring Mechanism"



(m) Exposure to Capital Market

(₹ in lakh)

Par	ticulars	Current Year	Previous Year
(i)	Direct investments in equity shares, convertible bonds, convertible debentures and units of equity-oriented mutual funds the corpus of which is not exclusively invested in corporate debt	3106.80	4,019.69
(ii)	Advances against shares/bonds/debenture or other securities or on clean basis to individuals for investment in shares (including IPOs / ESOPs), convertible bonds, convertible debentures, and units of equity oriented mutual funds	Nil	Nil
(iii)	Advances for any other purpose where shares or convertible bonds or convertible debentures or units of equity oriented mutual funds are taken as primary securities	2,025.15	2,025.15
(iv)	Advances for any other purpose to the extent secured by the collateral security of shares or convertible bonds or convertible debenture or units of equity oriented mutual funds i.e. where the primary security other than shares / convertible bonds / convertible debentures / units of equity oriented mutual funds does not fully cover the advances.	Nil	Nil
(v)	Secured and unsecured advances to the stockbrokers and guarantees issued on behalf of stockbrokers and market makers.	Nil	Nil
(vi)	Loan sanctioned to corporate against the security of shares / bonds / debentures or other securities or on clean basis for meeting promoter's contribution to the equity of new companies in anticipation of raising resources.	Nil	Nil
(vii)	Bridge loans to companies against expected equity flows / issues.	Nil	Nil
(viii)	All exposure to Venture Capital Funds both registered and unregistered)	534.87	515.82
Tota	al exposure to capital market	5,666.82	9,433.89

(n) Schedule to the Balance Sheet of a NBFC

(₹ in lakh)

Pai	rticulars				
Lia	bility Side	31/03/2022		31/03/2021	
(1)	Loans and advances availed by the non banking financial company inclusive of interest accrued thereon but not paid:	Amount outstanding	Amount overdue	Amount outstanding	Amount overdue
	(a) Debentures : Secured	220.75		6,161.57	
	: Unsecured	1,084.45		1,084.54	
	(Other than falling within the meaning of public deposits)				
	(b) Deferred Credits				
	(c) Term Loans	-		-	
	(d) Inter-corporate loans and borrowing				
	(e) Commercial papers				
	(f) Public Deposits				
	(g) Other Loans –OD/ CC limit				
(2)	Break-up of (1) (f) above (Outstanding public deposits inclusive of interest accrued thereon but not paid):	N.A	N.A	N.A	N.A
Ass	ets				
(3)	Break-up of Loans and Advances including bills receivables [other than those included in (4) below]:				
	(a) Secured	15,411.23		18,182.15	
	(b) Unsecured	5,714.16		4,663.35	



					I	
(4)		eak up of leased Assets and stock on hire and other sets counting towards AFC activities		N.A		N.A
(5)		eak-up of Investments				
	Cu	rrent Investments				
	1.	Quoted				
	2.	Unquoted				
		(i) Shares				
		(a) Equity				
		(b) Preference				
		(ii) Debentures and Bonds	747.11		747.11	
		(iii) Units of Mutual Funds	-		66.32	
		(iv) Government Securities				
		(v) Other				
	Lo	ng Term Investments				
	1.	Quoted				
		(i) Shares	378.96		669.40	
		(ii) Debentures and Bonds	1,898.22		2,277.12	
	2.	Unquoted				
		(i) Shares				
		(a) Equity	327.55		329.23	
		(b) Preference				
		(ii) Debentures and Bonds				
		(iii) Units of Mutual Funds				
		(iv) Government Securities				
		(v) Units of Venture Funds	534.87		515.82	
(6)	Во	rrower group-wise classification of assets financed in (3)	and (4) above:	please see n	ote 2 below	
	Ca	tegory				
	1.	Related Parties **				
		(a) Subsidiaries		-		-
		(b) Companies in the same group		-		-
		(c) Other related parties		-		-
	2.	Other than related parties		15,339.20		22,845.51
		Total		15,339.20		22,845.51

(7) Investor group wise classification of all investments (Current & Long term) in shares and securities (both Quoted & Unquoted)

		31/03/	31/03/2022		2021
	Category	Market Value/ Break up or fair value or NAV	Book Value (Net of Provision)	Market Value/ Break up or fair value or NAV	Book Value (Net of Provision)
1.	Related Parties **				-
	(a) Subsidiaries	-	-		-
	(b) Companies in the same group	1,898.22	-	2,277.12	-
	(c) Other related parties		-	-	-
2.	Other than related parties	1,988.49	-	2,327.88	-



(8) Other Information

(₹ in lakh)

Particulars		31/03/2022	31/03/2021	
(i)	Gross Non Performing Assets			
	(a) Related parties			
	(b) Other than related parties	14,777.50	15,261.60	
(ii)	Net Non-Performing Assets			
	(a) Related parties			
	(b) Other than related parties	5,921.30	7,170.42	
(iii)	Assets acquired in satisfaction of debts	-	-	

(o) Rating assigned by credit rating agencies and migration of ratings during the year:-

Long Term (Bonds/Term Loans)

Ratings By	31/03/2022	31/03/2021
CARE	CARE BB; Negative (Double B; Outlook: Negative)	CARE BB+ Stable (Double B Plus; Outlook Stable)
Brickwork	BWR BB+/Stable (Reaffirmed) (Outlook revised to stable from negative)	BWR BB+ (Pronounced BWR Double B Plus) Outlook: Negative

(p) Disclosures related to Customer Complaints: -NIL

Particulars	31/03/2022	31/03/2021
No. of complaints pending at the beginning of the year	Nil	Nil
No. of complaints received during the year	Nil	Nil
No. of complaints redressed during the year	Nil	Nil
No. of complaints pending at the end of the year	Nil	Nil

Note 48 B Appendix Disclosure as per RBI Ind AS circular

(₹ in lakh)

Asset Classification as per RBI Norms	Asset classification as per Ind AS 109	Gross Carrying Amount as per Ind AS	Loss Allowances (Provisions) as required under Ind AS 109	Net Carrying Amount	Provisions required as per IRACP norms	Difference between Ind AS 109 provisions and IRACP norms
(1)	(2)	(3)	(4)	(5)=(3)-(4)	(4)	(7) = (4)-(6)
Performing Assets						
Standard	Stage 1	580.16	2.25	577.91	2.25	-
	Stage 2	-	-	-	-	-
Subtotal		580.16	2.25	577.91	2.25	-
Non-Performing Assets (NPA)						
Substandard	Stage 3	-	-	-	-	-
Doubtful - up to 1 year	Stage 3	1,087.22	-	1,087.22	194.44	(194.44)
1 to 3 years	Stage 3	9,201.88	5,494.62	3,707.26	3,517.35	1,977.28
More than 3 years	Stage 3	10,256.13	7,122.50	3,133.63	3,724.32	3,398.18
Subtotal for doubtful		20,545.23	12,617.12	7,928.11	7,436.11	5,181.01
Loss	Stage 3	-	-	-	-	
Subtotal for NPA		20,545.23	12,617.12	7,928.11	7,436.11	5,181.01



Other items such as guarantees, loan	Stage 1	-	-	-	-	
commitments, etc. which are in the	Stage 2	-	-	-	-	
scope of Ind AS 109 but not covered under current Income Recognition, Asset Classification and Provisioning (IRACP) norms	Stage 3	-	-	-	-	
Subtotal		-	-	-	-	
Total	Stage 1	580.16	2.25	577.91	2.25	-
	Stage 2	-	-	-	-	-
	Stage 3	20,545.23	12,617.12	7,928.11	7,436.11	5,181.01
	Total	21,125.39	12,619.37	8,506.02	7,438.36	5,181.01

NOTE-48 C

Disclosure on Moratorium for COVID 19 Regulatory Package:

(i) Respective amounts in SMA/overdue categories, where the moratorium/deferment was extended;

Moratorium was extended in NIL cases as on 31.3.2021 and 31.03.2022

(ii) Respective amount where asset classification benefits is extended.

As on 31.3.2022, asset classification benefit had been extended in Nil cases

(iii) Provisions made during the FY 2022;

Provision made during the year is NIL (Rs.52.74 lakh during last year ended 31.03.2021).

(iv) Provisions adjusted during the respective accounting periods against slippages and the residual provisions in terms of paragraph 6.

Provision of Rs.105.49 lakh created earlier was adjusted in 31.3.22 as the dues were paid. (Rs.51.04 lakh was adjusted in 31.3.21 as the account slipped into NPA category)

For M D Gujrati & Co. Chartered Accountants FRN: 005301N

11(14: 00550114

Sd/-G L Agrawal Partner M. No. 087454 Sd/-Manoj Mittal Chairman (DIN:01400076)

Place : New Delhi Date : 23 May 2022 Sd/- Sd/Indu Gupta Rachit Tandon
Chief Financial Officer Company Secretary











Registered Office

IFCI Tower, 61, Nehru Place, New Delhi - 110 019 **Tel:** +91-11-26441502, **Fax:** +91-11-26453348

E-mail: cs@ifciventure.com, Website: www.ifciventure.com

CIN: U65993DL1988GOI030284